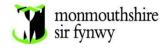
## **Public Document Pack**



Neuadd y Sir Y Rhadyr Brynbuga NP15 1GA County Hall Rhadyr Usk NP15 1GA

Tuesday, 24 January 2017

Dear Councillor

### INDIVDUAL CABINET MEMBER DECISIONS

Notice is hereby given that the following decisions made by a member of the cabinet will be made on Wednesday, 1 February 2017.

### 1. WASTE INCOME CHARGES

1 - 10

Division/Wards Affected: All Wards

**CABINET MEMBER**: County Councillor S B Jones

**AUTHOR:** Carl Touhig, Recycling Strategy & Business Manager

### **CONTACT DETAILS:**

**Tel:** 07580 362121

E Mail: carltouhig@monmouthshire.gov.uk

### 2. LETTING OF AGRICULTURAL LAND IN TRELLECH

11 - 26

**Division/Wards Affected:** Trellech United

**CABINET MEMBER**: County Councillor P Murphy

**AUTHOR:** 

Gareth King MRICS - Estates Surveyor

### **CONTACT DETAILS:**

Tel: 01633 748331

E-mail: garethking@monmouthshire.gov.uk

### 3. CHILDCARE SUFFICIENCY ASSESSMENT 2017-22

27 - 230

Division/Wards Affected: All Wards

**CABINET MEMBER**: County Councillor Liz Hacket Pain

**AUTHOR:** 

# Sue Hall, Early Years Manager

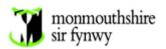
## **CONTACT DETAILS:**

Tel: 01633 644461

E-mail: susanhall@monmouthshire.gov.uk

Yours sincerely,

Paul Matthews Chief Executive



# **CABINET PORTFOLIOS**

County Councillor	Area of Responsibility	Partnership and External Working	Ward
P.A. Fox (Leader)	Organisational Development Whole Council Performance, Whole Council Strategy Development, Corporate Services, Democracy.	WLGA Council WLGA Coordinating Board Local Service Board	Portskewett
	Environment, Public Services & Housing Development Control, Building Control, Housing Service, Trading Standards, Public Protection, Environment & Countryside.	SEWTA SEWSPG	
R.J.W. Greenland (Deputy Leader)	Innovation, Enterprise & Leisure Innovation Agenda, Economic Development, Tourism, Social Enterprise, Leisure, Libraries & Culture, Information Technology, Information Systems.	WLGA Council Capital Region Tourism	Devauden
P.A.D. Hobson (Deputy Leader)	Community Development Community Planning/Total Place, Equalities, Area Working, Citizen Engagement, Public Relations, Sustainability, Parks & Open Spaces, Community Safety.	Community Safety Partnership Equalities and Diversity Group	Larkfield
E.J. Hacket Pain	Schools and Learning School Improvement, Pre-School Learning, Additional Learning Needs, Children's Disabilities, Families First, Youth Service, Adult Education.	Joint Education Group (EAS) WJEC	Wyesham
G. Burrows	Social Care, Safeguarding & Health Adult Social Services including Integrated services, Learning disabilities, Mental Health. Children's Services including Safeguarding, Looked after Children, Youth Offending. Health and Wellbeing.	Gwent Frailty Board Older Persons Strategy Partnership Group	Mitchel Troy
P. Murphy	Resources Accountancy, Internal Audit, Estates & Property Services, Procurement, Human Resources & Training, Health & Safety.	Prosiect Gwrydd Wales Purchasing Consortium	Caerwent
S.B. Jones	County Operations Highways, Transport, Traffic & Network Management, Waste & Recycling, Engineering, Landscapes, Flood Risk.	SEWTA Prosiect Gwyrdd	Goytre Fawr



#### **Sustainable and Resilient Communities**

### Outcomes we are working towards

### **Nobody Is Left Behind**

- Older people are able to live their good life
- People have access to appropriate and affordable housing
- People have good access and mobility

### People Are Confident, Capable and Involved

- People's lives are not affected by alcohol and drug misuse
- Families are supported
- People feel safe

### **Our County Thrives**

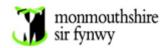
- Business and enterprise
- People have access to practical and flexible learning
- People protect and enhance the environment

### **Our priorities**

- Schools
- Protection of vulnerable people
- Supporting Business and Job Creation
- Maintaining locally accessible services

### **Our Values**

- Openness: we aspire to be open and honest to develop trusting relationships.
- **Fairness:** we aspire to provide fair choice, opportunities and experiences and become an organisation built on mutual respect.
- **Flexibility:** we aspire to be flexible in our thinking and action to become an effective and efficient organisation.
- **Teamwork:** we aspire to work together to share our successes and failures by building on our strengths and supporting one another to achieve our goals.



### Cymunedau Cynaliadwy a Chryf

### Canlyniadau y gweithiwn i'w cyflawni

### Neb yn cael ei adael ar ôl

- Gall pobl hŷn fyw bywyd da
- Pobl â mynediad i dai addas a fforddiadwy
- Pobl â mynediad a symudedd da

### Pobl yn hyderus, galluog ac yn cymryd rhan

- Camddefnyddio alcohol a chyffuriau ddim yn effeithio ar fywydau pobl
- Teuluoedd yn cael eu cefnogi
- Pobl yn teimlo'n ddiogel

### Ein sir yn ffynnu

- Busnes a menter
- Pobl â mynediad i ddysgu ymarferol a hyblyg
- Pobl yn diogelu ac yn cyfoethogi'r amgylchedd

### Ein blaenoriaethau

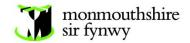
- Ysgolion
- Diogelu pobl agored i niwed
- Cefnogi busnes a chreu swyddi
- Cynnal gwasanaethau sy'n hygyrch yn lleol

### Ein gwerthoedd

- **Bod yn agored:** anelwn fod yn agored ac onest i ddatblygu perthnasoedd ymddiriedus
- **Tegwch:** anelwn ddarparu dewis teg, cyfleoedd a phrofiadau a dod yn sefydliad a adeiladwyd ar barch un at y llall.
- **Hyblygrwydd:** anelwn fod yn hyblyg yn ein syniadau a'n gweithredoedd i ddod yn sefydliad effeithlon ac effeithiol.
- **Gwaith tîm:** anelwn gydweithio i rannu ein llwyddiannau a'n methiannau drwy adeiladu ar ein cryfderau a chefnogi ein gilydd i gyflawni ein nodau.



# Agenda Item 1



**SUBJECT** Waste income charges

**DIRECTORATE:** Operations / Waste & Street Services

**MEETING:** Individual Cabinet Member Decision

**DATE:** 1st February 2017

**DIVISION/WARDS AFFECTED: All** 

### **PURPOSE:**

1. To seek approval to align waste income projections to the medium term financial plan and Fees and Charges proposals.

### **RECCOMMENDATIONS:**

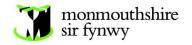
- 2. That the Cabinet Member agrees:
  - 2.1 for the garden waste charge to increase to £18 per bag.
  - 2.2 that all future increases are included within the Fees and Charges process
  - 2.3 to the removal of waste disposal exemptions from schools and school catering.

#### **BACKGROUND:**

- 3. Waste and Street Services are able to recover reasonable costs for several waste streams and rely on this income generation to deliver budget savings and maintain a high quality waste service. In line with the Income Generation strategy the service has previously reviewed what it is able to charge for, to reduce baseline budgets and ensure that income is maximised to contribute to core cost of service delivery.
- 3.1 There is no statutory duty to collect garden waste and the council began charging for this service in 2013. The Council can recover all reasonable costs associated with the collection of this material but cannot charge for the treatment.
- 3.3 Changes in legislation in 2011 meant that many establishments that had previously been exempt from disposal charges were no longer subsidised by the domestic waste collection budget. In a Cabinet Report in 2015 it was agreed that the exemptions would be removed on all premises except schools. The schools would receive free recycling services and Waste and Street Services would work with schools to reduce the residual waste.

### **KEY ISSUES**

4. As part of the recycling review and in an attempt to reduce treatment costs of garden and food waste these materials will be collected separately from 2017. The review proposals and service planning and route optimisation have allowed us to identify the actual collection costs of



delivering the garden waste service to the 12,000 customers who purchase this service of £340,000. The modelling has demonstrated that if the cost of the service increases to £18 per bag then the garden waste service will virtually become self-financing. It is appreciated that this is a significant increase – double to the increases in previous years, but due to the need for the Council to once again deliver significant savings in 2017/18 it has been deemed preferable to increase the charge exponentially. Previously there have been concerns over the ability to pay and the impact of the charge on low income families. This is mitigated through the ability to use the Household Waste Recycling Centres free of charge or MCC promotes home composting to help householders manage their garden waste. When looked at on an annual basis £18 can be seen as affordable as amounts to 36p per week.

- 4.1 The trade waste charges increases have historically been captured within the fees and charges report. As part of the Councils aspiration to strengthen our customer base and grow this income generation opportunity the charges have remained largely static.
- 4.2 Our charges remain at the upper end of the commercial waste collection market but with a high quality service, reliability and additional benefits of working with Monmouthshire we believe these charges still offer good value for money.
- 4.3 To continue to grow the commercial waste customer base it is important that all our customers, both internal and external, are charged equally to cover the costs of the service. All other Council departments cover the full cost for their waste service and therefore on the principles of fairness and parity it is deemed suitable for schools to have the same charge.

### FINANCIAL IMPLICATIONS:

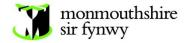
- 5. The additional charges for garden waste collections will allow the service to be delivered at little cost to the Authority with current cross subsidy being used to meet the 2017 budgets savings proposals. It is anticipated that an increase of £4 per bag will see the garden waste income increase by £50,000. This figure includes an assumption that some customers will divert to the HWRCs, although data from 2013-2016 has not shown a decrease in customer numbers so this may well prove a conservative figure which will be monitored closely through the revenue budget monitoring process.
- 5.1 It is anticipated that the waste disposal charge on schools and schools catering will deliver an additional £30,000 of income. The majority of schools will see an annual increase of £300 per year. Officers will work with schools to reduce costs for W&SS and the schools as recycling is far cheaper than waste disposal.

### Safeguarding

6.1 There are no safeguarding implications from this report

### Consultees

7.1 Officers provided a briefing document for Education colleagues to share with Head Teachers at a recent forum meeting. Whilst there was disappointment in the proposed increase there was understanding that they had benefitted from the exemption compared to other public bodies, and appreciated the need to align producer responsibility/waste creation costs with their



expenditure. A commitment has also been made for the service to continue to work closely with Schools on their education and eco-programmes and help them look at how they can reduce residual waste to contain costs.

### **Sustainable Development & Equalities Implications**

6. Covered through Well-being and Future Generations Assessment

### **Background Papers**

7. As referred to in the main body of the report.

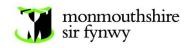
### **Author**

Carl Touhig, Recycling Strategy & Business Manager

### **Contact Details**

carltouhig@monmouthshire.gov.uk

07580 362121

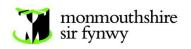


# **Well-being and Future Generations Assessment**

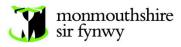
	Please give a brief description of the aims of the proposal
Name of the Officer Carl Touhig	To agree the charging structure for garden waste and the removal of existing waste disposal charges exemptions
Phone no: 07580 362 121	
E-mail: carltouhig@monmouthshire.gov.uk	
Name of Service	Date Future Generations Evaluation Annual
Waste & Street Services	

1. Does your proposal deliver any of the well-being goals below? Please explain the impact (positive and negative) you expect, together with suggestions of how to mitigate negative impacts or better contribute to the goal.

Well Being Goal	How does the proposal contribute to this goal? (positive and negative)	What actions have been/will be taken to mitigate any negative impacts or better contribute to positive impacts?
A prosperous Wales  Efficient use of resources, skilled,	Ensuring that waste income generation opportunities are captured to allow the continued investment in delivering high quality services and	Ensuring that the producer of the waste contributes fairly to the costs and allow commercial operators to deliver services on a level playing field.
educated people, generates wealth, provides jobs	employment opportunities.	
A resilient Wales	N/A	n/a
Maintain and enhance biodiversity and ecosystems that support resilience and		



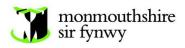
Well Being Goal	How does the proposal contribute to this goal? (positive and negative)	What actions have been/will be taken to mitigate any negative impacts or better contribute to positive impacts?
can adapt to change (e.g. climate change)		
A healthier Wales	N/A	n/A
People's physical and mental wellbeing is maximized and health impacts are understood		
A Wales of cohesive communities	Waste costs are met by the producer of the waste	
Communities are attractive, viable, safe and well connected	and services are delivered with equity.	
A globally responsible Wales  Taking account of impact on global well-being when considering local social, economic and environmental wellbeing	WG promote the charging of garden waste as part of the collections blueprint and the changes to the waste exemptions were introduced to ensure commercial waste activities were delivered equitably and allowed commercial waste industry to operate equally with local authorities	Continue to provide waste recycling to schools to reduce their waste disposal costs and encourage the next generation of recyclers to reduce their waste.
A Wales of vibrant culture and thriving Welsh language	neutral	neutral
Culture, heritage and Welsh language are promoted and protected. People		



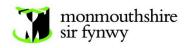
Well Being Goal	How does the proposal contribute to this goal? (positive and negative)	What actions have been/will be taken to mitigate any negative impacts or better contribute to positive impacts?
are encouraged to do sport, art and recreation		
A more equal Wales  People can fulfil their potential no matter what their background or circumstances	neutral	neutral

# 2. How has your proposal embedded and prioritised the sustainable governance principles in its development?

Sustainable Development Principle		How does your proposal demonstrate you have met this principle?	What has been done to better to meet this principle?
	Balancing short term need with long term and future	Ensuring producers of waste meet the costs of collecting, treating and disposal of that material will reinforce the producer pays principals.	Making charges fair and equitable
Collaboration with other partners to deliver objectives		Working with schools to increase recycling to help reduce their residual waste costs and not encouraging residual waste disposal by cross subsidising true costs.	



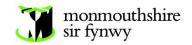
Sustainable Develo Principle	pment	How does your proposal demonstrate you have met this principle?	What has been done to better to meet this principle?
thos an and	nvolving se with interest I seeking ir views	Engaging with customers, providing alternative services to reduce costs.	
pre	Putting esources into eventing problems vorse	neutral	neutral
im on	ositively npacting people, conomy and rying to	The principles of Polluter Pays are well established as one of the bedrocks of sustainable waste management and charging the true costs of collections, treatment and disposal ensures the waste hierarchy is followed more closely.	Allowing commercial operators to provide services on a level playing field increases competition and drives innovation.



**3.** Are your proposals going to affect any people or groups of people with protected characteristics? Please explain the impact, the evidence you have used and any action you are taking below.

Protected Characteristics	Describe any positive impacts your proposal has on the protected characteristic	Describe any negative impacts your proposal has on the protected characteristic	What has been/will be done to mitigate any negative impacts or better contribute to positive impacts?
Age	The proposal does not have an impact on protected c	haracteristics of individuals.	
Disability			
Gender reassignment			
Marriage or civil partnership			
Race			
Religion or Belief			
Sex			
Sexual Orientation			
Welsh Language			



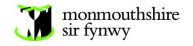


4. Council has agreed the need to consider the impact its decisions has on important responsibilities of Corporate Parenting and safeguarding. Are your proposals going to affect either of these responsibilities? For more information please see the guidance note <a href="http://hub/corporatedocs/Democratic%20Services/Equality%20impact%20assessment%20and%20safeguarding.docx">http://hub/corporatedocs/Democratic%20Services/Equality%20impact%20assessment%20and%20safeguarding.docx</a> and for more on Monmouthshire's Corporate Parenting Strategy see <a href="http://hub/corporatedocs/SitePages/Corporate%20Parenting%20Strategy.aspx">http://hub/corporatedocs/SitePages/Corporate%20Parenting%20Strategy.aspx</a>

	Describe any positive impacts your proposal has on safeguarding and corporate parenting	1	What will you do/ have you done to mitigate any negative impacts or better contribute to positive impacts?
Safeguarding	Like 4 above, the proposals do not affect individual duties.	als and thereby do not affect or impact on the Co	ouncil's corporate parenting and safeguarding
Corporate Parenting			

5. What evidence and data has informed the development of your proposal?

The need to cover the costs of non-statutory services and reduce cross-subsidy of commercial waste services.		



6. SUMMARY: As a result of completing this form, what are the main positive and negative impacts of your proposal, how have they informed/changed the development of the proposal so far and what will you be doing in future?

In completing the form it has enabled a better understanding of the benefits.

7. Actions. As a result of completing this form are there any further actions you will be undertaking? Please detail them below, if applicable.

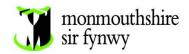
What are you going to do	When are you going to do it?	Who is responsible	Progress

8. Monitoring: The impacts of this proposal will need to be monitored and reviewed. Please specify the date at which you will evaluate the impact, and where you will report the results of the review.

The impacts of this proposal will be evaluated on:	Annually through SIP

Signed Carl Touhig Designation Recycling Strategy & Business Manager

# Agenda Item 2



SUBJECT: LETTING OF AGRICULTURAL LAND IN TRELLECH

MEETING: Individual Cabinet Member Decision - Cllr P Murphy

DATE: 1<sup>st</sup> February 2017

**DIVISION/WARDS AFFECTED: Trellech United** 

### PURPOSE:

1.1 To seek consent for the letting of Welsh Church Trust (WCT) land in Trellech on a Farm Business Tenancy for use by Monmouthshire Meadows Group and Gwent Wildlife Trust.

### 2. RECOMMENDATIONS:

2.1 That the land be jointly let to Monmouthshire Meadows Group and Gwent Wildlife Trust for a period of 10 years.

### 3. KEY ISSUES:

- 3.1 Following a tender to let the site, we have agreed terms on a joint basis to Gwent Wildlife Trust and Monmouthshire Meadows as part of their activities locally.
- 3.2 The Council has agreed a rent that is reflective of the market rent and also agreed a programme of works to be carried out by tenants as part of the letting.
- 3.3 The land is designated a Local Wildlife Site due to the species rich mixture of plants and flowers on the site.
- 3.4 The designation of the land gives significant biodiversity benefits to the local area and it has been agreed that the two tenants will manage the site in line with the activities that they already carry out elsewhere in the local area and across the County.
- 3.5 The land is relatively poor condition and conventional commercial methods of farming would require the land to be ploughed and reseeded, due to the designation of the site it is unlikely that a licence would be granted for this activity.

### 4. REASONS:

- 4.1 The letting will bring income into Welsh Church Trust to support their activities.
- 4.2 The letting of the land will bring the land back in beneficial use and prevent it from deteriorating due to it being vacant
- 4.3 The letting will enable Monmouthshire Meadows Group and Gwent Wildlife Trust to continue and expand their activities in the area.
- 4.4 The package of works agreed between the Council and the tenants will preserve and improve the quality of the land and the boundaries which will benefit both parties in the future.

### 5. RESOURCE IMPLICATIONS:

- 5.1 The letting will produce and income for the WCT that it hasn't had the benefit previously
- 5.2 By letting the land it will alleviate the management time and cost burden associated with holding vacant land. This includes officer's time and any other resources that are required, the cost of which is charged back to the Welsh Church Trust.

# 6. WELLBEING OF FUTURE GENERATIONS IMPLICATIONS (INCORPORATING EQUALITIES, SUSTAINABILITY, SAFEGUARDING AND CORPORATE PARENTING)

Attached

### 7. CONSULTEES:

Local Member - Trellech United - Cllr D Blakebrough Cabinet Members - Cllr P. Murphy Estates Manager - Ben Winstanley Monitoring Officer - Robert Tranter Legal Services - Joanne Chase Biodiversity and Ecology Officer - Kate Stinchcombe WCT Accountant - Dave Jarrett

### 8. BACKGROUND PAPERS:

- 8.1 Location Plan
- 8.2 Exempt Background Paper

### 9. AUTHOR:

Gareth King MRICS - Estates Surveyor

### 10. CONTACT DETAILS:

Tel: 01633 748331

E-mail: garethking@monmouthshire.gov.uk

# SCHEDULE 12A LOCAL GOVERNMENT ACT 1972 EXEMPTION FROM DISCLOSURE OF DOCUMENTS

# **MEETING AND DATE OF MEETING:**

Individual Cabinet Member Decision - 1st February 2017

### TITLE OF REPORT:

Letting of Agricultural land in Trellech.

### AUTHOR:

Gareth King MRICS - Estates Surveyor

I have considered grounds for exemption of information contained in the report referred to above and make the following recommendation to the Proper Officer:-

## **EXEMPTIONS APPLYING TO THE REPORT:**

The exemption of Background Paper at 8.2 in the report.

## **FACTORS IN FAVOUR OF DISCLOSURE:**

The option to scrutinise the work of the Council in managing the Welsh Church Trust Estate.

# PREJUDICE WHICH WOULD RESULT IF THE INFORMATION WERE DISCLOSED:

The information relates to the financial and business affairs of any particular person (including the authority holding that information)

The release of certain information in the report my prejudice the Council's negotiating position in future negotiations regarding land it manages.

# MY VIEW ON THE PUBLIC INTEREST TEST IS AS FOLLOWS:

The factors in favour of non-disclosure outweigh those in favour of it.

# RECOMMENDED DECISION ON EXEMPTION FROM DISCLOSURE:

Date: 23rd January 2017 Signed: ( ) Post: Estates Surveyor I accept/do not accept the recommendation made above Proper Officer: 2017

Date:

By virtue of paragraph(s) 14 of Part 1 of Schedule 12A of the Local Government Act 1972.

Document is Restricted





Page

# Future Generations Evaluation (includes Equalities and Sustainability Impact Assessments)

Name of the Officer completing the evaluation	Please give a brief description of the aims of the proposal.
Gareth King Phone no: 01633 748331	To assess the impact of the letting of a section of Welsh Church Trust land in Trellech
E-mail: garethking@monmouthshire.gov.uk  Name of Service	Date Future Generations Evaluation form completed
Estates Department	13 <sup>th</sup> January 2017

NB. Key strategies and documents that may help you identify your contribution to the wellbeing goals and sustainable development principles include: Single Integrated Plan, Continuance Agreement, Improvement Plan, Local Development Plan, People Strategy, Asset Management Plan, Green Infrastructure SPG, Welsh Language Standards, etc

**Does your proposal deliver any of the well-being goals below?** Please explain the impact (positive and negative) you expect, together with suggestions of how to mitigate negative impacts or better contribute to the goal.

Well Being Goal	Does the proposal contribute to this goal?  Describe the positive and negative impacts.	What actions have been/will be taken to mitigate any negative impacts or better contribute to positive impacts?
A prosperous Wales Efficient use of resources, skilled, educated people, generates wealth, provides jobs		
A resilient Wales Maintain and enhance biodiversity and ecosystems that support resilience and can adapt to change (e.g. climate change)	The letting of the land will enable the tenant to effectively manage the site and maintain its status a Local Wildlife Site.	

Well Being Goal	Does the proposal contribute to this goal?  Describe the positive and negative impacts.	What actions have been/will be taken to mitigate any negative impacts or better contribute to positive impacts?
A healthier Wales		
People's physical and mental		
wellbeing is maximized and health		
impacts are understood		
A Wales of cohesive communities		
Communities are attractive, viable,		
safe and well connected		
A globally responsible Wales		
Taking account of impact on global		
well-being when considering local		
social, economic and environmental		
wellbeing		
™ Wales of vibrant culture and		
<b>ద</b> thriving Welsh language		
ΦCulture, heritage and Welsh language		
are promoted and protected. People		
are encouraged to do sport, art and		
recreation		
A more equal Wales		
People can fulfil their potential no		
matter what their background or		
circumstances		

2. How has your proposal embedded and prioritised the sustainable governance principles in its development?

	Development aciple	Does your proposal demonstrate you have met this principle? If yes, describe how. If not explain why.	Are there any additional actions to be taken to mitigate any negative impacts or better contribute to positive impacts?	
Long Term	Balancing short term need with long term and planning for the future			
Collaboration	Working together with other partners to deliver objectives	The letting is to two organizations that are already have relationships with the Council and by letting the land to them, will enable them to continue the work they do in the County.		
Collaboration	Involving those with an interest and seeking their views			
Prevention	Putting resources into preventing problems occurring or getting worse			

Sustainable Development Principle	Does your proposal demonstrate you have met this principle? If yes, describe how. If not explain why.	Are there any additional actions to be taken to mitigate any negative impacts or better contribute to positive impacts?
Considering impact on all wellbeing goals together and on other bodies	The two tenant organisations are run by a local volunteers as well as paid staff and both tenants are looking to increase their interaction with the local community. We also understand that the works to site are being carried out by local companies, contractors and volunteers who will all benefit from the works agreed as part of the letting.	

3. Are your proposals going to affect any people or groups of people with protected characteristics? Please explain the impact, the evidence you have used and any action you are taking below. For more detailed information on the protected characteristics, the Equality Act 2010 and the Welsh Language Standards that apply to Monmouthshire Council please follow this link: <a href="http://hub/corporatedocs/Equalities/Forms/AllItems.aspx">http://hub/corporatedocs/Equalities/Forms/AllItems.aspx</a> or contact Alan Burkitt on 01633 644010 or <a href="mailto:alanburkitt@monmouthshire.gov.uk">alanburkitt@monmouthshire.gov.uk</a>

Protected Characteristics	Describe any positive impacts your proposal has on the protected characteristic	Describe any negative impacts your proposal has on the protected characteristic	What has been/will be done to mitigate any negative impacts or better contribute to positive impacts?
Age	N/A		
Disability	N/A		
Gender reassignment	N/A		
Marriage or civil partnership	N/A		

Protected Characteristics	Describe any positive impacts your proposal has on the protected characteristic	Describe any negative impacts your proposal has on the protected characteristic	What has been/will be done to mitigate any negative impacts or better contribute to positive impacts?
Pregnancy or maternity	N/A		
Race	N/A		
Religion or Belief	N/A		
Sex	N/A		
Sexual Orientation	N/A		
Welsh Language	N/A		

4. Council has agreed the need to consider the impact its decisions has on important responsibilities of Corporate Parenting and safeguarding. Are your proposals going to affect either of these responsibilities? For more information please see the guidance <a href="http://hub/corporatedocs/Democratic%20Services/Safeguarding%20Guidance.docx">http://hub/corporatedocs/Democratic%20Services/Safeguarding%20Guidance.docx</a> and for more on Monmouthshire's Corporate Parenting Strategy see <a href="http://hub/corporatedocs/SitePages/Corporate%20Parenting%20Strategy.aspx">http://hub/corporatedocs/SitePages/Corporate%20Parenting%20Strategy.aspx</a>

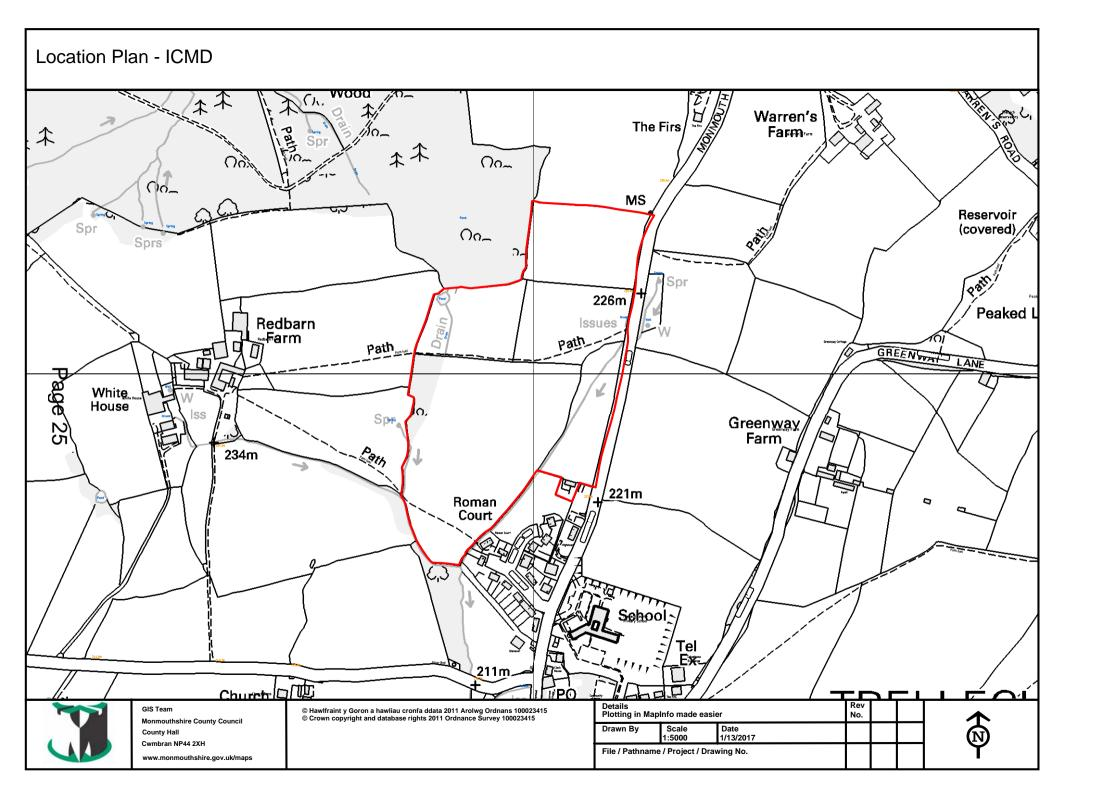
	Describe any positive impacts your proposal has on safeguarding and corporate parenting	Describe any negative impacts your proposal has on safeguarding and corporate parenting	What will you do/ have you done to mitigate any negative impacts or better contribute to positive impacts?
Safeguarding			
Corporate Parenting			

	matter with representatives from both parties his benefits both the land, the environment at		we have been able to understand the activities
they informed/changed the	completing this form, what are the r development of the proposal so fa	•	• • • • •
ACTIONS: As a result of co applicable.	mpleting this form are there any fu	ther actions you will be unde	ertaking? Please detail them below, if
ACTIONS: As a result of co applicable.	mpleting this form are there any fur  When are you going to do it?	ther actions you will be under	ertaking? Please detail them below, if Progress
ACTIONS: As a result of co applicable.			
. ACTIONS: As a result of co applicable.			
ACTIONS: As a result of co applicable.  What are you going to do  MONITORING: The impacts	When are you going to do it?	Who is responsible	

9. VERSION CONTROL: The Future Generations Evaluation should be used at the earliest stages of decision making, and then honed and refined throughout the decision making process. It is important to keep a record of this process so that we can demonstrate how we have considered and built in sustainable development wherever possible.

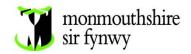
Version No.	Decision making stage	Date considered	Brief description of any amendments made following consideration
1	Individual Cabinet Member Decision	13.1.2017	

This page is intentionally left blank



This page is intentionally left blank

# Agenda Item 3



SUBJECT: CHILDCARE SUFFICIENCY ASSESSMENT 2017-22

MEETING: Individual Cabinet Member Decision

DATE: WEDNESDAY 1st FEBRUARY 2017

**DIVISION/WARDS AFFECTED: Countywide** 

### NON-PUBLICATION

(Insert appropriate non publication paragraph if necessary)

### 1. PURPOSE:

- 1.1 To inform Members of the current situation regarding childcare in Monmouthshire.
- 1.2 To fulfil our statutory duty to complete a detailed Childcare Sufficiency Assessment (CSA) every five years.

### 2. **RECOMMENDATIONS:**

- 2.1 To approve the CSA 2017-22 and submit it to the Welsh Government.
- 2.2 To utilise existing resources and grant funding to address the gaps highlighted through the Childcare Sufficiency Assessment and develop additional childcare, where necessary, in line with the Action Plan.

### 3. KEY ISSUES:

- 3.1 The Childcare Act 2006 places a statutory duty on local authorities to secure sufficient childcare for working parents and a duty to carry out childcare sufficiency assessments every five years.
- 3.2 Overall, the quality and location of childcare in Monmouthshire is considered to be at least good and many settings offer excellent childcare provision.
- 3.3 There are generally sufficient childcare places available in all areas of Monmouthshire to meet the current demand.
- 3.4 The Childcare Sufficiency Assessment 2017-22 has highlighted some significant gaps in the childcare market that need to be addressed.

### 4. REASONS:

- 4.1 There are not sufficient Welsh medium childcare places in Monmouthshire.
- 4.2 Consultation responses from parents and stakeholders have highlighted the need for extended hours of childcare to meet the needs of working parents, as there is currently a lack of childcare available during atypical work hours such as before 8am, after 6pm, overnight and at weekends.
- 4.3 There needs to be an increase in the number and range of childcare services available during school holidays.
- 4.4 The CSA has highlighted gaps in relation to registered crèche facilities, open access play and nannies.

### 5. RESOURCE IMPLICATIONS:

- 5.1 The Welsh Government provide the Local Authority with an Out of School Childcare Grant which can be used to support and develop Out of School Childcare Provision, to raise the quality of childcare provision and to meet any gaps highlighted by the Childcare Sufficiency Assessment. The indicative grant allocation for April 2017 March 2018 is £70,785.
- 5.2 The existing Early Years Childcare budget is also used to employ a Childcare Development Worker to provide business support and to facilitate training for childcare settings.

### 6. SUSTAINABLE DEVELOPMENT AND EQUALITY IMPLICATIONS:

- 6.1 The Equality Impact Assessment and Sustainable Development Checklist is attached as part of the Future Generations Evaluation.
- 6.2 The main positive impact of the CSA is ensuring we are able to meet our statutory duty to provide sufficient childcare to meet the needs of working parents. This, in turn, will contribute to the wellbeing goals of creating a prosperous and more equal Wales with cohesive communities and a thriving Welsh language.

### 7. CONSULTEES:

7.1 Childcare Providers and Parents completed an online questionnaire to establish the supply and demand for childcare.

- 7.2 Consultation took place with relevant stakeholders such as Family Information Service, umbrella organisations, schools, neighbouring local authorities and other departments.
- 7.3 Focus groups took place with children currently attending childcare provision.
- 7.4 All comments received through consultation have been incorporated within the final report.

### 8. BACKGROUND PAPERS:

8.1 Childcare Sufficiency Assessment 2017-22 and annexes 1-14.

### 9. AUTHOR:

Sue Hall, Early Years Manager

### 10. CONTACT DETAILS:

Tel: 01633 644461

E-mail: susanhall@monmouthshire.gov.uk





# Future Generations Evaluation (includes Equalities and Sustainability Impact Assessments)

Name of the Officer completing the evaluation Sue Hall  Phone no: 01633 644461  E-mail: susanhall@monmouthshire.gov.uk	Please give a brief description of the aims of the proposal  The Local Authority has a statutory duty under the Childcare Act 2006 to ensure there is sufficient good quality childcare throughout the county, in particular to meet the needs of working parents. There is also a requirement to carry out a detailed Childcare Sufficiency Assessment every five years, to analyse the supply and demand of different types of childcare throughout the county and to identify any gaps in provision. An action plan is drawn up to address these gaps.
Name of Service  O arrange arly Years, CYP  O	Date Future Generations Evaluation form completed 13.01.17

1. Does your proposal deliver any of the well-being goals below? Please explain the impact (positive and negative) you expect, together with suggestions of how to mitigate negative impacts or better contribute to the goal.

Well Being Goal	How does the proposal contribute to this goal? (positive and negative)	What actions have been/will be taken to mitigate any negative impacts or better contribute to positive impacts?
A prosperous Wales Efficient use of resources, skilled, educated people, generates wealth, provides jobs	Childcare can sometimes be a barrier preventing parents from entering/returning to work or training, particularly women. The Childcare Sufficiency Assessment (CSA) considers these barriers and looks at ways of overcoming them; this includes registering settings so that parents can claim Tax Credits.	There is a shortage of childcare available during atypical working hours such as shift workers and weekend workers. Incentives will be offered and support will be provided in order to encourage existing providers to extend their opening hours.

Well Being Goal	How does the proposal contribute to this goal? (positive and negative)	What actions have been/will be taken to mitigate any negative impacts or better contribute to positive impacts?
A resilient Wales  Maintain and enhance biodiversity and ecosystems that support resilience and can adapt to change (e.g. climate change)		
A healthier Wales People's physical and mental wellbeing is maximized and health impacts are understood		
A Wales of cohesive communities Communities are attractive, viable, safe and well connected	The Childcare Sufficiency Assessment looks at the supply of childcare on a local level to ensure that families can access provision within their community, wherever possible.	Any gaps have been highlighted and work will be prioritised accordingly to ensure these issues are addressed as soon as possible.
A globally responsible Wales Waking account of impact on global well-being when considering local social, economic and environmental wellbeing		
A Wales of vibrant culture and thriving Welsh language Culture, heritage and Welsh language are promoted and protected. People are encouraged to do sport, art and recreation	There is a section of the Childcare Sufficiency Assessment that focuses specifically on the language of the childcare provision that is available so it enables you to analyse the level of Welsh medium provision that is available.	The CSA has highlighted that there is a significant lack of Welsh medium childcare throughout Monmouthshire and none at all in the south of the county. A target to increase this provision has been included in the action plan.
A more equal Wales People can fulfil their potential no matter what their background or circumstances	All families should have access to high quality childcare provision; this would enable parents to work or undertake training in order to fulfil their potential. The availability of this provision is monitored through the CSA.	Flexible childcare for parents working shifts or unsociable hours has been identified as a gap in Monmouthshire and will be addressed through the CSA action plan.

### 2. How has your proposal embedded and prioritised the sustainable governance principles in its development?

Sustainable Development Principle		How does your proposal demonstrate you have met this principle?	What has been done to better to meet this principle?
Long-term	Balancing short term need with long term and planning for	Childcare has been identified as a possible barrier for working parents, particularly those working atypical hours; therefore, there is a need to develop additional childcare provision to meet this need. At the same time, this needs to be balanced against flooding the market so that existing settings are no longer sustainable.	Initially, the Childcare Development Officer will work with existing providers to encourage them to expand their provision to fill this gap. They will also provide business support to settings to ensure they are sustainable.
Collaboration objectives	Working together with other partners to deliver	The Early Years Development & Childcare Partnership is made up of relevant partners. Several of these partners have been involved in the completion of the Childcare Sufficiency Assessment and the EYDCP have the remit of overseeing this work and ensuring that the actions are met, where possible.	We work closely with the umbrella organisations to support our childcare settings and to develop new provision, where required. We also work closely with leisure services and members of the Play Monitoring Group to develop provision for children during school holidays and open access play provision.
Involvement	Involving those with an interest and seeking their views	Parents and childcare providers completed an online questionnaire to inform the supply and demand sections of the questionnaire. Consultation was also carried out with all relevant stakeholders to ensure their views are taken into consideration.	The views of stakeholders are included within the CSA and used to inform the gap analysis and action plan. The draft CSA will be published on the MCC website for 30 days consultation prior to being submitted to Welsh Government.
Prevention	Putting resources into preventing problems occurring or	As part of the CSA, parents are asked to consider their future demand for childcare so that we can ensure there is sufficient provision in place before a problem arises.	

Pa		
9		
e 3		
2		

Sustainable Development Principle	How does your proposal demonstrate you have met this principle?	What has been done to better to meet this principle?
Positively impacting on people, economy and environment and trying to benefit all three		

Are your proposals going to affect any people or groups of people with protected characteristics? Please explain the impact, the evidence you have used and any action you are taking below.

Protected Characteristics	Describe any positive impacts your proposal has on the protected characteristic	Describe any negative impacts your proposal has on the protected characteristic	What has been/will be done to mitigate any negative impacts or better contribute to positive impacts?
Age			
Disability	Availability of childcare provision for children with a disability is considered as part of the CSA, to ensure there is sufficient provision and equal opportunities for all families.		Financial support is given to childcare settings to provide additional support to enable children with a disability to access childcare.
Gender reassignment			
-₩arriage or civil <b>p</b> artnership			
Race			
Religion or Belief			
Sex			
Sexual Orientation			
Welsh Language	The CSA has identified where there is a lack of Welsh medium childcare and the type of provision that is required.		A target has been set to develop an additional Welsh medium childcare setting in the south of the county and to increase the number of childcare places available by 20%.

3. Council has agreed the need to consider the impact its decisions has on important responsibilities of Corporate Parenting and safeguarding. Are your proposals going to affect either of these responsibilities? For more information please see the guidance <a href="http://hub/corporatedocs/Democratic%20Services/Safeguarding%20Guidance.docx">http://hub/corporatedocs/Democratic%20Services/Safeguarding%20Guidance.docx</a> and for more on Monmouthshire's Corporate Parenting Strategy see <a href="http://hub/corporatedocs/SitePages/Corporate%20Parenting%20Strategy.aspx">http://hub/corporatedocs/SitePages/Corporate%20Parenting%20Strategy.aspx</a>

	Describe any positive impacts your proposal has on safeguarding and corporate parenting	Describe any negative impacts your proposal has on safeguarding and corporate parenting	What will you do/ have you done to mitigate any negative impacts or better contribute to positive impacts?
Safeguarding	All childcare settings were asked to state when their childcare workers last attended Child Protection training so we have been able to estimate the need for future courses and when and where these will be required.		Safeguarding training will be arranged and made available to all childcare workers when they need it.
Corporate Parenting			

### What evidence and data has informed the development of your proposal?

- An online survey was circulated as widely as possible to parents in order to assess the demand for childcare places, both now and in the near future.
- Registered childcare providers were required to complete a SASS return sent to them by CSSIW; this information was used to inform the supply section of the CSA.
- Relevant stakeholders were consulted with to ascertain their views and these have been included within the CSA.
- Census 2011 has been used for population data and statistics.

5. SUMMARY: As a result of completing this form, what are the main positive and negative impacts of your proposal, how have they informed/changed the development of the proposal so far and what will you be doing in future?

The main positive impact of the CSA is ensuring we are able to meet our statutory duty to provide sufficient childcare to meet the needs of working parents. This, in turn, will contribute to the wellbeing goals of creating a prosperous and more equal Wales with cohesive communities and a thriving Welsh language.

6. Actions. As a result of completing this form are there any further actions you will be undertaking? Please detail them below, if applicable.

What are you going to do	When are you going to do it?	Who is responsible	Progress
Draft CSA to be published on the MCC website & FIS website for 30 days consultation	1st March 2017	Hannah Parker	
Submit final CSA to Welsh Government	31 <sup>st</sup> March 2017	Sue Hall	
Service Improvement Plan (SIP)	31 <sup>st</sup> March 2017	Sue Hall	

7. Monitoring: The impacts of this proposal will need to be monitored and reviewed. Please specify the date at which you will evaluate the impact, and where you will report the results of the review.

The impacts of this proposal will be evaluated on:	Progress will be reviewed on a quarterly basis through the SIP
	and the Out of School Childcare Grant progress reports, this will
	be reported to the EYDCP and the SIP will be available on the
	Hub. An annual progress report will be produced and submitted to
	Welsh Government each year until the next Childcare Sufficiency
	Assessment is carried out in 2022.

This page is intentionally left blank



## **Childcare Sufficiency Assessment Form**

Name of Local Authority: Monmouthshire County Council

Name of Responsible Officer: Sue Hall, Early Years Manager

Date of Completion: 12th January 2017

#### 1. Introduction

### **Conducting the Assessment – Childcare Sufficiency Assessment**

As well as establishing a baseline of provision, the Childcare Sufficiency Assessment will enable Local Authorities to:

- measure the nature and extent of the need for, and supply of, childcare in the area
- identify gaps in the market and plan how to support the market to address them

A template has been produced to support a corporate appraisal of the matters that need to be taken into account as set out in the Statutory Guidance.

The Childcare Sufficiency Assessment must demonstrate that the Local Authority has taken into account and assessed the matters set out in The Childcare Act 2006 (Local Authority Assessment) (Wales) Regulations 2016 and the Statutory Guidance.

### **Principal Statement**

The Local Authority has a statutory duty under The Childcare Act 2006 to ensure there is sufficient childcare to meet the needs of working parents; to undertake Childcare Sufficiency Assessments; and to provide information, advice and assistance relating to childcare through the Family Information Service.

The mission statement of Monmouthshire County Council is to create sustainable and resilient communities; this is broken down into three specific themes:

- Nobody is Left Behind
- People are Confident, Capable and Involved
- Our County Thrives

In order to achieve this, the Local Authority recognises the importance of high quality childcare provision that is flexible and accessible.

#### 2. Contents

- 1. Introduction/ Context
- 2. Partnership Working and Consultation
- 3. The Childcare Sufficiency Assessment and Local Well Being Needs Assessment
- 4. Population
- 5. Overview Childcare Types, Services and Places
- 6. Supply of Childcare
  - 6.1. Childminder
  - 6.2. Full Day Nursery
  - 6.3. Sessional Day Care
  - 6.4. Crèches
  - 6.5. Out of School Care
  - 6.6. Open Access Play Provision
  - 6.7. Nanny
- 7. Understanding the Needs of Parents/ Carers
  - 7.1. Current Use
  - 7.2. Demand for Childcare
  - 7.3. Barriers to Childcare Provision
- 8. Free Nursery Education and Flying Start Provision
- 9. Free Breakfast Club provision
- 10. Working Tax Credit/ Universal Credit and Employer Supported Childcare/ Tax Free Childcare
- 11. Sustainability
- 12. Cross Border
- 13. Workforce Development and Training
- 14. Results of Consultation with Stakeholders (as outlined in section 2)
- 15. Summary Gap Analysis & Areas for Improvement
- 16. Action Plan

### **Annexes**

Annex 1	Childminder Supply Data
Annex 2	Full Day Nursery Supply Data
Annex 3	Sessional Day Care Supply Data
Annex 4	Crèches Supply Data
Annex 5	Out of School Care Supply Data
Annex 6	Open Access Play Provision Supply Data
Annex 7	Nanny Supply Data
Annex 8	Parental Current Use Data
Annex 9	Parental Childcare Demand Data
Annex 10	Early Years Part Time Education (Foundation Phase) Provision
Annex 11	Flying Start Provision
Annex 12	Working Tax Credit/ Universal Credit and Employer Supported Childcare/ Tax Free Childcare
Annex 13	Workforce Development and Training
Annex 14	Action Plan

#### 1. Introduction/ Context

Monmouthshire Family Information Service holds details of all childcare provision throughout Monmouthshire, both registered and unregistered. This information, combined with CSSIW data which was collected through providers' SASS returns, was used to inform the childcare supply sections of this Childcare Sufficiency Assessment (CSA). An online survey was used to consult with parents in order to gather their views on childcare in Monmouthshire, to analyse how it is used currently, to identify possible barriers to using childcare and to assess future demand for childcare. Relevant stakeholders and other Local Authority departments have also been consulted with and their views have been incorporated within this document.

Prior to submission, the Childcare Sufficiency Assessment will be shared with colleagues within the Children & Young People's Directorate and members of the Early Years Development & Childcare Partnership. It will also be shared with County Councillors and approved by Cabinet members. Following this, the CSA will be available for public consultation on both the Local Authority website and Monmouthshire's FIS website, before being submitted to Welsh Government.

The key challenge in undertaking this CSA was ensuring the accuracy of data, as the response rate to the parental questionnaire was minimal and only 70% of registered childcare providers completed their SASS return. Therefore, additional information was collected from unregistered childcare providers and those that were unable to complete their SASS return and this data was included within the CSA. Nevertheless, the data included within the annexes is incomplete as many providers didn't answer some of the questions within their SASS return and it is evident that some questions have been interpreted in different ways by different providers.

The actions identified in the CSA action plan will form the basis of our Early Years' Service Improvement Plan for the next five years and progress made against these targets will be monitored and reported on a quarterly basis. Funding available through the RSG and external grant funding will be allocated to address these priorities.

### 2. Partnership Working and Consultation

Consultation questionnaires were sent out to all relevant stakeholders to obtain their views on the demand, supply and quality of childcare provision throughout Monmouthshire. They were also asked their views on how the needs of vulnerable groups are met and any improvements they consider necessary.

The South East Wales Safeguarding Children Board felt that they were not in a position to comment on childcare provision specific to each Local Authority within their region; however, they did provide the following response in relation to the safeguarding training available for childcare workers in South East Wales: "South East Wales Safeguarding Board provides a programme of multi-agency safeguarding training which is available across the whole region, this would of course include access for those providers that make up the childcare workforce. The Board agreed training strategy is available on the <a href="https://www.sewsc.org.uk">www.sewsc.org.uk</a> website which attempts to match training participants with job competency, so this should enable professionals to closely match their training requirements with the courses on offer".

A representative from Early Years is a member of the Welsh Medium Education Forum and increasing the provision of Welsh medium childcare settings is included within the Welsh Education Strategic Plan (WESP), hence this is discussed at most forum meetings. The Childcare Sufficiency Assessment was included on the agenda at the meeting held in the summer term and this was followed up by a questionnaire so that members of the forum could respond on behalf of the individual organisations that they represent. These views have been used to inform the CSA Action Plan, as well as fed into the WESP.

There is a childcare representative on the Play Monitoring Group; unfortunately there was not a meeting during the consultation period so it was not possible to discuss it as an agenda item. A questionnaire was circulated to all members of the Play Monitoring Group to give them an opportunity to provide their views and these have been used to inform the CSA. Any relevant gaps highlighted by the Childcare Sufficiency Assessment will be fed into the Play Sufficiency Assessment and we will work closely with members of the Play Monitoring Group to address these issues, particularly in relation to open access play provision and holiday play schemes.

In the past, a Job Centre Plus representative attended Early Years Development and Childcare Partnership (EYDCP) meetings and supplied us with data to inform the Childcare Sufficiency Assessment. Unfortunately, there have been numerous staffing changes over the last few years and Job Centre Plus have not attended the most recent EYDCP meetings. Despite several requests for information, no response was received, so it has not been possible to include this detail within the CSA.

The majority of childcare umbrella organisations are represented on our Early Years Development and Childcare Partnership and we have good working relationships with them. Several of these organisations receive a small amount of funding to provide support to their member settings and we work together to agree and monitor targets. The Childcare Sufficiency Assessment was discussed at several EYDCP meetings and all umbrella organisations completed a questionnaire with their views on childcare in Monmouthshire as part of the consultation process. These views have been taken into consideration and used to inform the CSA; any gaps highlighted and actions identified will be discussed with the umbrella organisations and future funding will be targeted accordingly.

The Family Information Service is a valuable source of information and this has been used in conjunction with the SASS returns and the parental surveys to inform the supply and demand sections of the Childcare Sufficiency Assessment; the completed CSA will be published on the FIS website so that it is accessible to parents/carers, childcare workers and other professionals.

All neighbouring Local Authorities, both colleagues dealing with Early Years Education and Family Information Officers, were consulted with to establish the demand for childcare outside of Monmouthshire. This information is summarised and included within the Cross Border section of this report (section 12).

Other stakeholders that were consulted with included schools and other Local Authority departments such as Planning, Healthy Schools and Monmouthshire Housing Association. This consultation took the form of questionnaires, emails and face to face discussions. Local employers were also contacted using a list held centrally by the LA Communications team and several completed on online survey. Although the number of responses received were limited, it provided an insight into barriers that are faced by parents returning to work and the range of childcare services that are required to meet their needs.

Finally, focus groups were held with children aged between 4 & 11 years attending out of school childcare provision. A total of 142 children were consulted with as part of this process to ascertain their views on their childcare provision, reasons why they attend and any improvements they would like to see. On the whole, these responses were very positively and supported the general view that the quality of childcare in Monmouthshire is of a high standard.

### 3. The Childcare Sufficiency Assessment and Local Well Being Needs Assessment

Prior to completion of this Childcare Sufficiency Assessment, discussion took place with members of the Public Service Board who are responsible for carrying out the Local Well Being Needs Assessment on behalf of Monmouthshire County Council.

The Local Well Being Needs Assessment has been divided Monmouthshire into five areas:

- Abergavenny
- Caldicot
- Chepstow
- Monmouth
- Usk & Raglan

In order to ensure consistency and to contribute to the Local Well Being Needs Assessment, the same five areas have been used within the Childcare Sufficiency Assessment.

A great deal of consultation has already taken place with Monmouthshire residents to inform the Local Well Being Needs Assessment and childcare has not been raised as an issue or concern by any of these residents. However, consultation also took place at the army barracks that is situated just over the border in Gloucestershire, as many of the families access services in Monmouthshire as Chepstow is their nearest town. Some of these families did raise childcare as an issue as, in many cases, they don't have family nearby to provide childcare support. In particular they required crèche type facilities in order for them to attend appointments, go to the gym and so on. These views will be taken into consideration as part of the Childcare Sufficiency Assessment.

Any gaps highlighted through the Childcare Sufficiency Assessment will be fed into the Local Well Being Needs Assessment.

### 4. Population

Monmouthshire is situated in South East Wales and it occupies a strategic position between the major centres in South Wales and the South West of England and the Midlands. It is close to the big cities of Cardiff and Newport, sits on the M4 corridor towards Bristol and is on the edge of the Heads of the Valley. It is a largely rural authority and forms part of the Wye Valley Area of Natural Beauty. It borders six other local authorities, four in Wales (Torfaen, Newport, Blaenau-Gwent and Powys) and two in England (Herefordshire and Gloucestershire). It is considered to be one of the most affluent local authorities in Wales.

Unless stated otherwise, the demographic information included within this document is based on data from the Census 2011, along with more recent population estimates produced by Welsh Government. This is the same information that has been used by the local authority to develop the Local Well Being Needs Assessment.

### Population Figures

The population in Monmouthshire has been steadily increasing over the past 25 years, as has the population of Wales as a whole. The census data shows that the county of Monmouthshire had a population of 91,323 in 2011 and recent data shows that in 2015 the population had increased by 1.26% to 92,476. This is expected to increase still further reaching 93,341 by 2021 and 93,925 by 2029, before slowly decreasing. Projections indicate that the population will have reduced to 92,452 by the year 2039.

At the time of the last census in 2011 there were 18,871 children in total within the 0-17 age bracket, this was 20.66% of the total population. It is projected that this number will have increased by 2016 and will increase again by 2021. Nevertheless, projections suggest that Monmouthshire has an aging population and, if current trends continue, this will reduce to around 18.7% by 2039.

Age Range	2011 Data	Projected for 2016	Projected for 2021
0 – 2	2,714	2,760	2,769
3 – 4	1,923	1,932	1,938
5 – 7	2,852	2,852	2,861
8 – 10	2,957	2,944	2,954
11 – 14	4,646	4,600	4,615
15 – 17	3,779	3,864	3,877
Total	18,871	18,952	19,014

#### Live Birth Rates

There were 796 live births in Monmouthshire between 1<sup>st</sup> September 2015 and 31<sup>st</sup> August 2016; this can be broken down into areas as follows:

Abergavenny – 177

Caldicot – 202

Chepstow - 242

Monmouth - 121

Usk & Raglan – 54

This figure is 3% lower than was reported in the previous Childcare Sufficiency Assessment in 2014.

As of September 2016, there were 4,840 children in Monmouthshire's Secondary Schools (an increase of 75 pupils from the previous year) and 6,558 children in Monmouthshire's Primary Schools (an increase of 18 pupils from the previous year).

### Children with a Disability

There are 125 disabled children in Monmouthshire registered with the Children with Disabilities Team; this includes 67 children on the Disability Index (as at 31/10/2016).

During the Summer Term 2016, Monmouthshire Early Years section funded additional support to enable 25 children with additional needs to attend pre-school settings and 11 children with additional needs to attend after school clubs and holiday clubs.

There are 1,029 children with minor and major disabilities or developmental delays in Monmouthshire primary schools (508 SA, 407 SA+ and 114 statemented); this is exactly the same as the previous year. There are 864 children with either major or minor disability or developmental delay in Monmouthshire secondary schools (515 SA, 210 SA+ and 139 statemented); this is an increase of 112 children compared to the previous year.

### Vulnerable Children

As of June 2015, there were 395 children in need in Monmouthshire (20 aged under 1, 65 aged 1-4 years, 115 aged 5-9 years, 150 aged 10-15 years and 45 aged 16-17 years).

As of October 2016, Monmouthshire County Council had118 looked after children, broken down into the following age ranges:

Age Range	Total
0 – 2	20
3 – 4	8
5 – 7	16
8 – 10	22
11 – 14	27
15 - 17	25

There are currently 9 gypsy traveller children attending Monmouthshire's schools, 7 in primary schools and 2 in secondary schools.

#### **Households**

Of the 38,233 occupied households in Monmouthshire, 39.9% have homes that are owned outright, 33.7% with a mortgage, 0.4% are shared ownership, 4.2% are council rented, 9.7% are social rented, 10.8% are privately rented and 1.4% are living rent free.

There are a number of additional housing developments that are planned throughout Monmouthshire, as follows:

Area	Site Size	2015/16	2016/17	2017/18
Abergavenny	575	80	94	69
Monmouth	565	2	89	99
Caldicot	1,052	9	27	60
Chepstow	567	44	0	32
Usk & Raglan	75	0	3	7
TOTAL	2,824	135	213	267

As of 30<sup>th</sup> June 2015, there were 2,100 unemployed people aged 16-64 years living in Monmouthshire; this is significantly lower than the All Wales average. It is anticipated that this figure will reduce still further to 1,300 in 2016.

	Total	Percentage
Number of households with dependent children	10,629	27.8%
Number of workless households with dependent children	994	2.6%
Number of lone parent families with dependent children	2,057	5.4%

Despite the fact that Monmouthshire is a relatively affluent area when compared with the rest of Wales, there are still 12.9% of dependent children living in low income families in Monmouthshire. 1,500 dependent children living in households claiming Job Seekers Allowance, 180 dependent children living in households claiming Working Tax Credit and Child Tax Credit, 270 dependent children living in households claiming just Child Tax Credit and 15,115 dependent children living in households claiming Child Benefit.

### **Ethnic Background and Religion**

According to the 2011 Census, the ethnicity and religions of the Monmouthshire population is as follows:

Ethnic Background	%	Religious Background	%
White (British, Irish or Other)	98%	Christian	62.5%
Mixed/Multiple Ethnic Groups	0.8%	Buddist	0.3%
Black or Black British	0.1%	Muslim	0.3%
Asian or Asian British	0.8%	Hindu	0.2%
Chinese	0.2%	Jewish	0.1%
Arab	0.1%	Sikh	0.1%
		Other	0.4%
		None	28.5%
		No Religion Stated	7.7%

Only 52.1% of the population identify themselves as Welsh.

### Welsh Language Profile

There has been an increase in the number of Welsh speakers living in Monmouthshire; however, the percentage with no knowledge of the Welsh language is almost 13% higher than the All Wales average.

Welsh Language	%
Speak, read and write	7.2%
Speak and read	0.7%
Speak only	1.8%
Understands Spoken Welsh	2.5%
Other Combinations	1.9%
No knowledge	86%

According to Monmouthshire's Welsh Education Strategic Plan (WESP), 6% of year 2 pupils are receiving their education through the medium of Welsh, which is an increase of 1.8% since 2011 and it is anticipated that this figure will continue to grow. There are variations in the proportion of Welsh speakers across the county, which may be explained in part by the location of Monmouthshire Welsh medium primary schools, as there is some evidence of clustering in the Abergavenny and Caldicot region (Monmouthshire Welsh Language Scheme 2012 – 2015).

### 5. Overview - Childcare Types, Services and Places

### 5.1 Number of Childcare Providers & Type of Services (Registered and Unregistered/ Approved)

Childcare Type	Registered	Unregistered/	Childcare Services Offered	Registered	Unregistered/
		Approved)			Approved
Childminder	46	0	Full day care throughout the year	42	0
			Half day care throughout the year	31	0
			Before school	34	0
			After school	40	0
			Wrap Around	34	0
			Holiday Provision	38	0
			Other	0	0
Full Day Care	23	0	Full day nursery throughout the year	20	0
			Half day nursery (am)	13	0
			Half day nursery (pm)	12	0
			Before school	3	0
			Morning Playgroup/ Cylch Meithrin	3	0
			Afternoon Playgroup/ Cylch Meithrin	2	0
			After school	2	0
			Wrap Around	14	0
			Lunch	12	0
			Holiday Provision	12	0
			Crèche	1	0
			Other	0	0
Sessional Day Care	17	1	Morning Playgroup/ Cylch Meithrin	17	1
			Afternoon Playgroup/ Cylch Meithrin	7	0
			Wrap Around	1	0
			Lunch	3	1
			Other	2	0

Crèches	1	0	Operates Full Day	0	0
			Operates Mornings	1	0
			Operates Afternoons	1	0
			Holiday Provision	0	0
			Other	0	0
Out of School Care	11	7	Before School	3	0
			After School	11	7
			Holiday Provision	2	1
			Playscheme sessions	0	0
			Other	0	0
Open Access Play	0	8	Before School	0	0
Provision			After School	0	0
			Holiday Provision	0	8
			Playscheme sessions	0	0
			Other	0	0
Nanny	0	0	Full day care throughout the year	0	0
			Half day care throughout the year	0	0
			Before school	0	0
			After school	0	0
			Wrap around	0	0
			Holiday provision in the school holidays	0	0
			Other	0	0
TOTAL	99	16			·

### Geographical Distribution of Childcare Providers & Services Provided (Registered and Unregistered)

- There is a reasonable spread of childminders across all areas, with the highest number in Caldicot and the least in Usk & Raglan. The majority of childminders offer a full range of services including full day care, half day care, before and after school care, wrap around care and holiday care.
- There is an even spread of full day care provision across all five areas, although Chepstow has the lowest number. Around half of all full day care providers offer a range of services, the others report only offering full day nursery; however, this seems to be due to providers misunderstanding the question asked as we know that these settings offer a range of sessions. Over half of full day care providers offer holiday care.
- The majority of sessional care in Monmouthshire is registered, only one setting in Chepstow is unregistered and they are currently going through the registration process. There is more sessional care in Abergavenny than any other area and there is no sessional care in Usk & Raglan. All sessional care providers offer morning playgroup sessions; seven providers also offer afternoon playgroup sessions. In addition, a few sessional care providers also offer lunch care or wraparound care.
- There is only one registered crèche operating in Abergavenny but it is specifically for children with additional needs. We are not aware of any other crèches, either registered or unregistered, operating in Monmouthshire.
- Only 61% of out of school childcare providers in Monmouthshire are registered, the remaining settings are limited to 2 hours of provision. The majority (39%) of out of school childcare is available in the Abergavenny area, although there is provision in all areas of Monmouthshire. There is a limited number of before school clubs due to the fact that the majority of primary schools in Monmouthshire have free breakfast clubs. There are very few holiday clubs and they are only available in Abergavenny and Chepstow.
- There is no registered open access play provision in Monmouthshire and the unregistered provision is only available during school holidays. It is spread across the four main towns but there is currently none available in the Usk & Raglan area.
- We don't have any information relating to nannies working within Monmouthshire, although one parent in Caldicot and another in Monmouth reported through the parental survey that they currently utilise a nanny for childcare.

### 5.2. Childcare Places – Supply and Demand per Childcare Type

### Registered Provision – Term Time

Childcare Type	Places as	Term Time					
	per	Maximum	Number of	Number of	Number of	Number of	
	Registration	Capacity of	Children Using	Vacancies	Children on	Childcare Places	
		Childcare Places	Service		Waiting List	Required	
		Available Daily					
Childminder	336	336	355	67	11	280	
Full Day Nursery	917	917	990	375	43	885	
Sessional Day Care	384	534	441	215	20	361	
Crèches	9	18	36	10	0	7	
Out of School Care	478	592	793	382	486	402	
Open Access Play	0	0	0	0	0	0	
Nanny	0	0	0	0	0	0	

### <u>Unregistered Provision – Term Time</u>

Childcare Type	Term Time						
	Maximum	Number of	Number of	Number of	Number of		
	Capacity of	Children Using	Vacancies	Children on	Childcare Places		
	Childcare Places	Service		Waiting List	Required		
	Available Daily						
Childminder	0	0	0	0	0		
Full Day Nursery	0	0	0	0	0		
Sessional Day Care	36	22	60	0	24		
Crèches	0	0	0	0	0		
Out of School Care	144	56	45	0	135		
Open Access Play	0	0	0	0	0		
Nanny	0	0	0	0	0		

### Registered Provision – School Holidays

Childcare Type	Places as	School Holidays					
	per	Maximum	Number of	Number of	Number of	Number of	
	Registration	Capacity of	Children Using	Vacancies	Children on	Childcare Places	
		Childcare Places	Service		Waiting List	Required	
		Available Daily					
Childminder	298	298	292	73	7	232	
Full Day Nursery	403	403	349	54	8	357	
Sessional Day Care	44	44	54	3	0	41	
Crèches	0	0	0	0	0	0	
Out of School Care	166	166	103	68	0	98	
Open Access Play	0	0	0	0	0	0	
Nanny	0	0	0	0	0	0	

### <u>Unregistered Provision – School Holidays</u>

Childcare Type	School Holidays						
	Maximum	Number of	Number of	Number of	Number of		
	Capacity of	Children Using	Vacancies	Children on	Childcare Places		
	Childcare Places	Service		Waiting List	Required		
	Available Daily						
Childminder	0	0	0	0	0		
Full Day Nursery	0	0	0	0	0		
Sessional Day Care	0	0	0	0	0		
Crèches	0	0	0	0	0		
Out of School Care	26	38	10	0	24		
Open Access Play	400	536	0	0	400		
Nanny	0	0	0	0	0		

### Geographical Distribution of Childcare Places per Childcare Type – Supply and Demand – Term Time

- Overall it appears that 20% of registered places are vacant during term time; however, places are often shared by more than one child on different days or at different times of the day. There are substantially more places available with childminders in the Caldicot area, however demand for places is also higher.
- There is a good spread of full day care provision across all areas of Monmouthshire. Even though Chepstow has the fewest number of full day care settings, it has one of the highest number of childcare places available and it has the highest take up of full day care places.
- Almost half of all sessional care places taken up are in the Abergavenny area, however supply of places is also highest in this area and they currently have the highest number of vacancies.
- The only crèche is situated in Abergavenny and there are 9 places available over 7 sessions; 72% of places filled are used on an ad hoc basis.
- There are a large number of children accessing out of school childcare places but there are also a relatively high number of
  vacancies, suggesting that most children only attend for 1 or 2 sessions a week. The greatest capacity for out of school
  places is in the Abergavenny area but the SASS data suggests there is demand for these places. The lowest number of
  places are available in Caldicot and Usk & Raglan and there are very few vacancies reported in these areas.
- There is no open access play provision available during term time.

### Geographical Distribution of Childcare Places per Childcare Type – Supply and Demand – School Holidays

- There are less children using childminders during school holidays than during term time and there are a relatively high number of vacancies (24%). As with term time provision, supply and demand of childminder places is higher in the Caldicot area than any other area of Monmouthshire during school holidays.
- Additional full day care is available in all areas during school holidays but none is taken up in Chepstow and very little in Monmouth and only during summer holidays.
- There is no sessional care available in Abergavenny or Usk & Raglan during the school holidays and only a limited number
  of places in the other three areas.
- There are no crèche places available during school holidays.
- Holiday care is not available in Monmouth or Caldicot and it is only available during the summer holidays in Chepstow and Usk & Raglan. Abergavenny has holiday care available during most school holidays but demand for places is low.
- The open access play provision was well attended, with the lowest take up in Abergavenny and the highest take up in Caldicot.

### 6. Supply of Childcare

#### 6.1. Childminder

### 6.1.1. Analysis of Supply of Childcare Provision

We only had 46 childminders complete their SASS return so the information included in this report is based on their responses; however, we have a total of 63 registered childminders and we are aware of a number of others currently going through the registration process.

- Range of services provided There is a good spread of childminders across all areas of Monmouthshire but there are substantially more childminders in the Caldicot area. The majority of childminders provide a wide range of services including full day care, before and after school care, wrap around care and holiday care.
- Number and type of child places filled (full time, part time, ad-hoc) More than 45% of places filled in term time and 42% filled in school holidays are in the Caldicot area. All places used during term time are on a part time or ad hoc basis, however there are full time places taken up during school holidays. All types of childcare are utilised in each area of Monmouthshire both in term time and in each week of the school holidays.
- Number of places filled by children who have special educational needs or who require specialist care due to a disability There are 12 children with special educational needs or a disability currently being cared for by childminders, these are
  spread across all areas of Monmouthshire. The vast majority (83%) of these children have speech, language and
  communication difficulties.
- Number of Welsh language places filled There are currently no Welsh language childminders in Monmouthshire and only 22% of childminders reported that they have some bilingual elements.
- Vacancies and waiting lists There are vacancies with childminders in all areas of Monmouthshire during term time, although this figure appears to be significantly higher in the Usk & Raglan area. There are no vacancies reported in the Abergavenny area during school holidays. Most of the places on a waiting list are reported in the Usk & Raglan area; however, considering this is also the area with the most vacancies, I think some childminders have misunderstood the

question and included children that are booked in to start at a later date and the place is not yet required.

- Opening times and range of session lengths Most childminders offer a range of session times and there is childcare available in all areas of Monmouthshire between 8am and 6pm, Monday to Friday. All areas have limited childcare available between 7am and 8am each week day, apart from Abergavenny where there is only one childminder providing this for 3 days a week and Usk & Raglan where this is only provided Monday to Thursday. There is also limited childcare available after 6pm in Caldicot, Chepstow and Monmouth. Only one childminder in Caldicot provides childcare at weekends and no childminders currently operate after 10pm. This range of opening times and session lengths is the same during all school holidays, apart from Christmas week when there is a limited service available in Abergavenny, Chepstow and Usk & Raglan and no provision in Caldicot and Monmouth.
- Age range of children There are childminders in each area of Monmouthshire that accommodate children aged between 0 and 11 years. According to the SASS data, there is only one childminder in Caldicot that accommodates children aged 12 14 years and there are no childminders that accommodate children aged 15 17 years. During term time, only 14% of the total children cared for by childminders are aged under 2 years, 41% are aged between 2 and 4 years and 45% are aged 5 and over; this is a similar spread during school holidays. In Caldicot there are a significantly high number of children aged 5 and over being cared for by childminders in both term time and school holidays.
- Range of charges It is difficult to analyse the charges as some childminders have completed their hourly rate whilst others seem to have completed their daily rate, with no indication of the number of hours this covers. It appears that the hourly rate varies between £3 and £6 per hour, with the cheapest provision in Caldicot and Usk & Raglan, and the most expensive provision in Abergavenny. The daily rate for full day care varies from £30 a day to £45 a day, with £40 being the most common daily charge. Based on the daily rate, Caldicot offers the cheapest childcare and Abergavenny tends to be the most expensive. The cost of a half day varies from £15 to £24 but there is no indication to the length of this session, so it is difficult to compare costs. There is only one childminder in Abergavenny that has reported that they make an additional charge for nappies, snacks, meals and transport; however, the majority of childminders didn't complete this section of the questionnaire. 28% of childminders offer some form of sibling discount, more than half of these are in the Caldicot area.

### 6.1.2. Summary of Key Strengths and Weaknesses

### Strengths:

- There is a good spread of childminders throughout Monmouthshire and a wide range of services provided by these childminders.
- Childminders are willing and able to provide childcare for children with special educational needs or a disability.
- Families generally use this provision on a part time basis or make ad hoc arrangements, so it is flexible enough to meet the changing needs of individual families.
- There are vacancies in all areas of Monmouthshire during term time and in most areas during school holidays.
- There is a wide spread of ages being cared for by childminders throughout Monmouthshire. Although there are currently no childminders caring for children aged 15 17 years and only one reporting they care for a child aged 12 14 years, this is due to a lack of demand as most childminders are able and willing to accommodate older children, if required.
- Childminders supply a significant amount of after school care for children aged 5 and over, particularly in the Caldicot area.
- The cheapest childcare provision is available in the Caldicot area and they also tend to offer sibling discounts in this area.

#### Weaknesses:

- Childminders tend to be transient so there is a relatively high turnover and a constant need to recruit new childminders.
- There are no Welsh medium childminders in Monmouthshire and only 22% have some bilingual elements to their provision.
- There are currently no vacancies reported in Abergavenny during school holidays.
- According to the SASS data, there is only limited provision available during atypical hours such as before 8am, after 6pm and at weekends and no provision after 10pm; however, we are aware that some childminders do provide these services to families on an ad hoc basis.
- The most expensive childcare provision is in the Abergavenny area and this is the only area where there are childminders making additional charges for nappies, snacks and so on.

### 6.2 Full Day Nursery

### 6.2.1. Analysis of Supply of Childcare Provision

A number of our larger day nurseries were going through a change of ownership during the summer so were unable to complete their SASS return; hence the data is lower than it should be. We have also had an additional two day nurseries open this term, so their data is not included either.

- Range of services provided The majority of settings registered as full day care offer full day places, apart from one in Caldicot and two in Monmouth. According to the data, around half of the settings don't provide half day care; however, this is probably due to a misunderstanding of the questionnaire, as we know that all of our settings take children for half a day if their full day places are not filled. Very few settings claim to offer places before and after school, whilst more than half provide wrap around, lunch and holiday care. This pattern of provision is similar for all areas of Monmouthshire
- Number and type of child places filled (full time, part time, ad-hoc) 63% of childcare places filled during term time are for full day nursery and the majority of these are used on a part time basis, apart from in Abergavenny where, according to the SASS data, almost all places are filled on a full time basis. 84% of lunch places are filled on a part time basis. In Usk & Raglan, all places during school holidays are filled on an ad hoc basis, whilst the majority of holiday places in Abergavenny and Caldicot are filled on a part time basis. According to the data, no holiday places are taken up in Chepstow and only a small number are occupied in Monmouth and those are only utilised in the summer holidays.
- Number of places filled by children who have special educational needs or who require specialist care due to a disability There are 32 spaces filled by children who have a disability or special educational needs, of these 14 children are in funded or part time education places; these children are spread across all areas of Monmouthshire.
- Number of Welsh language places filled There are no Welsh language places available; all full day care settings in Monmouthshire are English with some bilingual elements.
- Vacancies and waiting lists Settings in Caldicot report the highest number of full day vacancies, whilst in Chepstow they
  have very few full day places vacant but they have a high number of half day places, both in the mornings and the
  afternoons. Settings in Usk & Raglan are the only ones to report vacancies for lunch places. Numbers on waiting lists during
  term time are very low, with the highest number being in Caldicot and none reported for Chepstow. During school holidays,

there is only one setting in Caldicot reporting a waiting list and only during the summer holidays.

- Opening times and range of session lengths All areas have a range of sessions available during term time and school holidays, these mostly operate between the hours of 8am and 6pm or somewhere in between. There are a few settings that operate from 7.30am and one setting in Caldicot that operates after 6pm but only until 6.30pm. No settings offer overnight care or weekend care. There are settings in each area operating during 12 weeks of the school holidays, with the exception of Christmas week.
- Age range of children More than half of all full day care providers can accommodate children from 0 7 years, with almost all able to accommodate children aged between 2 and 4 years. Only one setting in Monmouth, Caldicot and Usk & Raglan can accommodate children aged 8 11 years, and none in Abergavenny or Chepstow. During term time, there are children attending in each age group up to 4 years in each of the areas and in the 5 7 age group for all areas except Chepstow. Monmouth and Caldicot have children aged 8 11 years currently attending. During school holidays there is a similar spread of ages attending in Abergavenny, Caldicot and Chepstow; Monmouth only have children aged 4 11 attending during school holidays and in Usk & Raglan all children are aged between 5 and 11 years.
- Range of charges According to the SASS data, the hourly cost of full day care ranges between £3 and £4.20 and for a half day or less it ranges from £2.80 per hour to £5.25 per hour, with the cost of lunch care ranging between £1 and £4.50. Some settings appear to have given the cost of the session rather than the hourly cost but there is no indication of the session length so it is not possible to calculate the hourly rate from this. Only one setting in Monmouth charges for nappies, meals, snacks and transport with another setting in Usk & Raglan charging for meals and snacks. 10 settings offer some form of sibling discount but none of these are in the Chepstow area.

### 6.2.2. Summary of Key Strengths and Weaknesses

### Strengths:

- There is a good range of services provided by full day care settings and more than half offer wrap around care, lunch clubs and holiday care.
- Full day nursery is the most commonly used service and in Abergavenny this provision is mostly taken up on a full time basis.
- Provision for children with special educational needs or a disability is good and many of these children receive funded support for early education.
- Numbers on waiting lists are low and there are currently vacancies in all areas of Monmouthshire during term time and school holidays.
- There are a wide range of session lengths available in all areas and several settings offer provision between 7.30 and 8am.
- Each area has full day care available during 12 weeks of the school holidays, with the only exception being Christmas week.
- Charges vary dramatically, however it tends to be cheaper than childminders and only one setting has additional charges.

#### Weaknesses:

- There are no Welsh medium full day care providers in Monmouthshire.
- Very few full day care providers offer before school or wrap around care; this is partly due to the age range of the children they care for as many of them are currently only registered for children up to the age of 5 years.
- Take up of childcare places during school holidays is poor and where it is taken up it tends to be on a part time or ad hoc basis, which doesn't help settings to offer a sustainable service.
- There are very few vacancies for full day nursery reported in the Chepstow area; however, two of the largest day nurseries in this area didn't complete their SASS return so their data is not included within this analysis.
- There are no full day care providers offering overnight or weekend care and only one provides childcare after 6pm.
- Children aged 0 7 years are accommodated in all areas of Monmouthshire but provision for children aged 8 11 years is extremely limited.

### 6.3 Sessional Day Care

### 6.3.1. Analysis of Supply of Childcare Provision

A considerable number of the sessional care providers listed in our previous CSA have now registered as full day care. A third of our existing sessional care providers are Flying Start settings and half of these only take Flying Start children.

- Range of services provided There is no sessional care available in Usk & Raglan and only morning playgroup available in Chepstow. There are only six settings offering morning and afternoon playgroup places and five of these are in the Abergavenny area. Only two settings in Abergavenny and one in Monmouth provide a lunch club and one offers wrap around care. Monmouth, Caldicot and Chepstow offer care during the school holidays but this is not available in Abergavenny or Usk & Raglan.
- Number and type of child places filled (full time, part time, ad-hoc) There is a significantly higher take up of places in
  morning playgroup / cylch meithrin than afternoon sessions. During term time there are more places filled on a part time
  basis (65%) than full time in all areas and only one place in Abergavenny is used on an ad hoc basis. During school holidays
  most places are filled full time.
- Number of places filled by children who have special educational needs or who require specialist care due to a disability There are 37 children with special educational needs or a disability attending sessional care, 18 of whom are in funded Early Education places. Two thirds of these children are in the Abergavenny area and none are in the Monmouth area.
- Number of Welsh language places filled There is one Welsh medium setting in the Abergavenny area offering 26 places for children aged 2 – 4 years. There are 39 children using this setting and they reported having one vacancy. They only provide morning cylch meithrin places, however they also offer lunch club and wrap around the Welsh school meithrin. All of the remaining sessional care providers are English with some bilingual elements.
- Vacancies and waiting lists There are a relatively high number of vacancies in the Abergavenny and Chepstow areas and very few in Monmouth, although we presume many of these vacancies are the same place on different days. Only Abergavenny reports having a waiting list; however, we assume that many of these are ineligible children waiting to be old enough to start as there are sufficient vacancies in the area.

- Opening times and range of session lengths Almost all morning sessions operate Monday to Friday, apart from Chepstow where there is one setting that doesn't operate on a Friday. The sessions generally range between 2 and 3 hours in length, start between 9am and 9.30am and finish between 11.30am and 12.30pm. Afternoon sessions tend to only open a few days a week and almost all afternoon sessions run for 2.5 hours, apart from one in Caldicot that runs for 2 hours and one in Abergavenny that runs for 2 hours 15 minutes. Lunch sessions appear to be between 45 minutes and 1.5 hours in length. All holiday provision operates for 2.5 hours and it is only available for 2 or 3 weeks of the summer holidays.
- Age range of children Overall, there is a fairly even split between 2, 3 and 4 year olds attending sessional care settings. In Monmouth and Caldicot there are more 2 year olds than any other age group but this is due to the fact that 1 of the 3 settings in each of these areas is a Flying Start only setting. In Abergavenny they have a high proportion of 3 year olds and in Chepstow there are more 4 year olds than any other age group, as 40% of these settings are Early Education Providers.
- Range of charges According to the SASS data, the cost for a morning session ranges from 41p to £9.50 with half of those that completed this question reporting that they charge £8 or more per session. Afternoon playgroup sessions are much cheaper than this ranging between 41p and £3 and the wrap around session costs £11. Lunch sessions range between £1.50 and £3.80. One setting in Chepstow makes an additional charge for nappies, snacks, meals and transport and one setting in Abergavenny has other charges but does not stipulate what these are; other than that, sessional care providers report that they don't have any additional charges. One setting in Chepstow offers a 10% discount for a 2<sup>nd</sup> child and one setting in Caldicot offers a 50% discount for a twin.

### 6.3.2. Summary of Key Strengths and Weaknesses

#### Strengths:

- A third of our sessional care providers are Flying Start providers and offer free childcare places.
- Provision for children with special educational needs or a disability is good and many of these children receive support funded by the Local Authority.
- There are sufficient vacancies for sessional care in all areas of Monmouthshire; although there are no sessional care providers in Usk & Raglan, we are aware of vacancies for sessional care available with full day care providers in this area.
- There is a range of charges but it tends to be cheaper per hour than other types of childcare, particularly afternoon places.

#### Weaknesses:

- There is currently no sessional care available in the Usk & Raglan area and only one in Chepstow; however, this is largely due to the fact that many childcare providers have extended their services and are now registered as full day care but they still offer sessional care.
- The range of services available is limited and a high proportion only offer morning playgroup places.
- Not all settings operate Monday to Friday and afternoon playgroup places tend to be available 2 to 3 days of the week only.
- There is only one Welsh medium setting in Abergavenny and they only have one vacancy currently; they are not able to offer childcare during the afternoons. There is no Welsh medium childcare available in the rest of Monmouthshire.
- The majority of places are only filled on a part time basis and take up of afternoon playgroup places in particular is low.

#### 6.4 Crèches

## 6.4.1. Analysis of Supply of Childcare Provision

There is only one registered crèche operating in Monmouthshire and the Family Information Service isn't aware of any unregistered crèches.

This crèche is situated in Abergavenny and is registered for 9 children aged between 0 and 5 years. They currently have 36 children using the provision and 86% of these are aged 0 – 3 years. It is a disability crèche so all children that attend have special educational needs or a disability. The setting describes itself as English with some bilingual elements. They are open for a 2.5 hour session in the mornings four days a week and a 2 hour afternoon session 3 days a week. They don't operate during school holidays or at weekends. They have 10 vacancies and they don't have a waiting list. This crèche is only available by referral and there is no cost, neither are there any additional charges for nappies or snacks and no sibling discount is required.

## 6.4.2. Summary of Key Strengths and Weaknesses

There is a need for more crèche facilities offering a range of services in all areas of Monmouthshire; this is a significant weakness.

#### 6.5 Out of School Care

## 6.5.1. Analysis of Supply of Childcare Provision

39% of out of school care settings in Monmouthshire are not registered so did not complete the SASS return. We have attempted to collect relevant data from these settings but not all have provided us with attendance data, vacancies, waiting lists and so on, so the figures included within this analysis are lower than the actual figures.

- Range of services provided All registered and unregistered out of school care settings provide after school care and they
  are spread across Monmouthshire, with the majority operating in the Abergavenny area. Two of the settings in Abergavenny
  and one in Usk & Raglan also provide before school care, as they are situated in schools that don't have a free breakfast
  club. One setting in Abergavenny offers holiday care during the summer holidays and half term holidays, two settings in
  Chepstow offer holiday care during the summer holidays only. There is no holiday care in Monmouth, Caldicot or Usk &
  Raglan.
- Number and type of child places filled (full time, part time, ad-hoc) There is no specific data relating to attendance at the two breakfast clubs in Abergavenny, however we are aware that these clubs are extremely well attended, as is the one in Usk & Raglan; attendance tends to be on a full time basis. Attendance at after school clubs is also good and most children attend on a full time basis, apart from in Abergavenny where attendance tends to be on a part time basis; however, data is limited as many of the clubs in this area are unregistered and didn't supply attendance data. Holiday clubs don't appear to be well attended and are used mostly on a part time basis.
- Number of places filled by children who have special educational needs or who require specialist care due to a disability There are 13 children reported to have special educational needs or a disability attending out of school care and they are
  spread across all areas apart from Monmouth; however, we are aware of a further five children attending a setting in
  Monmouth that currently receive extra hands funding to support children with additional needs.
- Number of Welsh language places filled There is an After School Club offering Welsh language places at the Welsh school
  in Abergavenny and they are full with a waiting list, however they don't run to their full capacity due to problems identifying
  suitably qualified Welsh speaking staff. A further 33% of settings have some bilingual elements but the remaining out of
  school care settings describe themselves as English only.

- Vacancies and waiting lists According to the data, there are no vacancies at before school clubs but a significantly high
  number of vacancies at after school clubs in Monmouth and Chepstow. There is a small waiting list at one setting in Caldicot
  and a significant number on the waiting list for the one setting in Usk & Raglan. More than 35% of holiday care spaces are
  reported as being vacant and there are no waiting lists in school holidays.
- Opening times and range of session lengths Before school clubs operate between 8am and 9am and after school clubs
  mostly operate from 3.15pm to 5.30pm, although unregistered settings finish earlier as they are limited to two hours in
  length. Most settings are open from Monday to Friday but a few settings are only open from Monday to Thursday. Holiday
  care in Abergavenny operates Monday to Friday from 8.30am to 6pm and is available during the summer holidays. The holiday care in Chepstow runs Monday to Friday from 8.30am to 5.30pm but is only available during the
  summer holidays.
- Age range of children There are a few 3 year olds accessing out of school care in Monmouthshire during term time and a small number of 4 year olds; nevertheless, 46% of users are aged 5 7 years and 51% are aged 8 11 years. During school holidays, there is only one 3 year old and three 4 year olds reported as using holiday care in Abergavenny and the remainder of users are spread between the 5 7 and 8 11 age groups. Almost 66% of users in Chepstow are aged 8 11 years and none are below the age of 5.
- Range of charges All before school clubs charge £2.75 per session and after school clubs range from £3.36 an hour to £10 per session. Only two holiday clubs provided costs and they both charge £20 a day. Six settings across four areas of Monmouthshire offer some type of sibling discount, ranging from a discount of 25p or £2 for a second child to a 20% discount or a 15% discount for a third child. None of the out of school childcare clubs in Chepstow offer a sibling discount. There are no additional charges reported by out of school childcare clubs.

## 6.5.2. Summary of Key Strengths and Weaknesses

## Strengths:

- There is a good spread of after school childcare available across Monmouthshire, particularly in the Abergavenny area.
- There is a holiday club in Abergavenny that operates for 9 weeks of the school holidays.
- Attendance at before school and after school clubs is good and, according to SASS data, a lot of families utilise this provision on a full time basis.
- The cost of out of school care, particularly holiday care, is relatively cheap when compared with other childcare types and there are no additional charges reported.
- Children with special educational needs or a disability are supported to enable them to access out of school childcare.

#### Weaknesses:

- 39% of out of school childcare settings in Monmouthshire are unregistered so they are restricted to a maximum of 2 hours in length and parents are unable to claim the childcare element of Working Tax Credit towards the cost of this provision.
- There is a need for more Welsh medium out of school childcare provision.
- There are very few before school clubs in Monmouthshire; however, this is due to the fact that the majority of Monmouthshire primary schools have a free breakfast club on site, so there is no demand for this additional provision.
- There are not sufficient places at out of school clubs in Usk & Raglan and one Caldicot setting, as they currently have no vacancies and a waiting list.
- There are no holiday clubs in Monmouth, Caldicot or Usk & Raglan and limited provision in Chepstow during summer holidays only.
- Holiday clubs are not well attended, with more than 35% of places vacant, and they tend to be used on a part time basis only.
- There are very few children below the age of 5 accessing out of school childcare, particularly holiday care.

## 6.6 Open Access Play Provision

## 6.6.1. Analysis of Supply of Childcare Provision

There is no registered open access play provision in Monmouthshire and none currently available during term time.

- Range of services provided Open access play provision was available at eight locations during the summer holidays, two each in Abergavenny, Monmouth, Caldicot and Chepstow; there is no open access play provision in Usk & Raglan.
- Number and type of child places filled (full time, part time, ad-hoc) A total of 536 children attended open access play
  provision during the summer holidays, ranging from 97 in Abergavenny to 205 in Caldicot. The majority of places were filled
  on an ad hoc basis.
- Number of places filled by children who have special educational needs or who require specialist care due to a disability 35 children with special educational needs or a disability received 1:1 support to enable them to attend open access play sessions across all four areas. 5 children with higher complex needs were supported to attend specialist provision in a neighbouring authority.
- Number of Welsh language places filled There are no Welsh language places available in open access play settings, they all describe themselves as English only.
- Vacancies and waiting lists There is no information available as to vacancies or waiting lists.
- Opening times and range of session lengths All open access play provision operated from Monday to Friday and was open 10am to 12pm and 1pm to 3pm each day.
- Age range of children All open access play provision was available to children aged between 5 and 11 years. We were unable to obtain a breakdown of the actual ages of children that attended the sessions.
- Range of charges There was no cost to attend the open access play provision.

## 6.6.2. Summary of Key Strengths and Weaknesses

## Strengths:

- The open access play provision offered during the school holidays was well attended and it is intended to offer similar provision during future school holidays.
- There is support to enable children with special educational needs or a disability to attend open access play provision.
- This provision is free of charge.

#### Weaknesses:

- There is no open access play provision during term time and school holiday provision is not registered with CSSIW, so session lengths are restricted to 2 hours.
- There is no open access play provision in the Usk & Raglan area.
- There is no Welsh medium or bilingual open access play provision in Monmouthshire.
- Open access play provision is only available to children aged 5 11 years.

## 6.7 Nanny

## 6.7.1. Analysis of Supply of Childcare Provision

There are currently no nannies registered in Monmouthshire and none advertising through the Family Information Service, therefore we were unable to collect any data relating to nannies.

## 6.7.2. Summary of Key Strengths and Weaknesses

There is a need for more information as to the availability of nannies within Monmouthshire and to encourage existing nannies to register through the voluntary approval scheme.

# 7. Understanding the Needs of Parents/ Carers

## 7.1 Overview of Consultation

Status	Number	Percentage
Parent/ Carer in work (not expecting a baby)	142	73.6%
Parent/ Carer in education or training (not expecting a baby)	4	2.1%
Parent/ Carer seeking work (not expecting a baby)	8	4.1%
Parent/ Carer seeking education or training (not expecting a baby)	1	0.5%
Expecting or on maternity/ paternity leave with first child	5	2.6%
Adopting <u>first</u> child	0	0%
Parent/ Carer expecting or on maternity/ paternity leave with additional children	0	0%
Adopting or on adoption leave with additional children	1	0.5%
Parent/ Carer not in work	30	15.5%
Parent/ Carer not in education or training	2	1.0%

# Respondents by Annual Household Income

Average Annual Household Income	Number	Percentage
£0-£10,000	10	5.2%
£10,001-£20,000	23	11.9%
£20,001-£30,000	23	11.9%
£30,001-£40,000	36	18.7%
£40,001-£50,000	23	11.9%
£50,001-£60,000	13	6.7%
£60,001-£70,000	19	9.8%
£70,000+ per annum	18	9.3%
Prefer not to say	28	14.5%

## **Respondents by Ethnic Group**

Ethnic Group	Number	Percentage
White	188	97.4%
Mixed/ Multiple Ethnic Groups	0	0%
Asian/ Asian British	1	0.5%
Black/ African/ Caribbean/ Black British	0	0%
Other Ethnic Group	1	0.5%
Not given	3	1.6%

# Language of Respondents (Primary Language Spoken at Home)

Language	Number	Percentage
Welsh only	0	0%
English only	171	88.6%
Bilingual	15	7.8%
Other languages	4	2.1%
Not given	3	1.6%

# Respondents' Children by Age Group

Age	Number
Under 12 months	21
12-18 months	20
19-23 months	5
2 years	32
3 years	40
4 years	47
5-7 years	92
8-11 years	78
12-14 years	28
15-17 years	12

# Respondents with Children who have Special Educational Needs or Disability

Special Educational Needs/ Disability	Number
Speech and language	2
Specific learning (dyslexia)	2
Hearing difficulties	0
Learning difficulties	0
Visual difficulties	1
Emotional and behavioural difficulties	0
Physical	0
Medical condition	1
Other (specify) - autism	2
Other (specify) – mental health	1
Yes (not specified)	2

#### 7.2. Current Use of Childcare

## 7.2.1. Analysis of Current Use of Childcare Provision

There were only 193 responses received to the parental survey and many respondents didn't answer every question, hence the information that can be obtained from this is limited and isn't necessarily representative of the entire childcare market.

- Range of services being used There were more responses received from the Chepstow area than any other area of
  Monmouthshire. All types of childcare were being used in each area apart from open access play, which was only being
  used by families in Usk, and nannies registered through the voluntary approval scheme, of which there aren't any in
  Monmouthshire. The most utilised type of childcare was full day care, closely followed by childminders. The range of
  services being used for each childcare type was widespread; the highest responses were for before school care provided
  by childminders in Usk & Raglan and family and/or friends in the Chepstow area.
- Number and type of childcare places used (full time, part time, ad-hoc) In all types of childcare, the majority of places were taken up on a part time basis, with only 2 families using a childminder full time, 7 families using full day care full time and 1 family in Monmouth using family and/or friends on a full time basis. The number of childcare places used does not correspond to the earlier information supplied as not all parents completed this question; therefore it is not reliable data.
- Number of places required for children who have special educational needs or who require specialist care due to a
  disability There were several respondents who had children with special educational needs or a disability but none of
  these used childcare for these children.
- Number of places used by language category 90% of childcare provision used within the local authority during term time
  was described as being English with some bilingual elements, 7% was Welsh and 3% was English only. All childcare
  provision accessed during school holidays or out of county was English with some bilingual elements.
- Age range of children using/ not using childcare The age range of children using childminders was fairly evenly spread between under 12 months to 8 11 years of age, with only one family in Abergavenny utilising a childminder for a child aged 12 14 years and none for children over the age of 15. Children attending full day care are aged between under 12 months to 5 7 years of age, although the vast majority are aged 2 or 3 years. Sessional care users are aged between 2 and 4 years and the modal age group for sessional care is 5 7 years. There is no particular pattern to the age range of

children not using childcare; although, according to the data, there were no children aged between 19 months and 3 years of age not using childcare.

- Reasons for using/ not using childcare The only reasons given for using childcare were for employment or seeking
  employment. The most popular reason for not using childcare was family or friends look after their children, another
  popular response was that they or their partner were a stay at home parent. One respondent from each area claimed that
  childcare was too expensive and 3 respondents claimed that there was no childcare available at the times that they need it.
  Other reasons given for not using childcare included children are old enough to look after themselves, parent is currently
  on maternity leave and parent works school hours so doesn't require childcare.
- Accessibility/ availability and affordability of childcare provision The main response in relation to improvements for childcare provision was to make it more affordable. Childcare available before 8am and after 6pm was another common response, particularly in the Chepstow area; however, only 2 respondents requested overnight care and 6 respondents would like weekend care. Availability of Welsh medium childcare was only really an issue in Abergavenny and there were very few respondents suggesting improvements were required regarding the location of childcare, although several respondents in Abergavenny and Caldicot would like the childcare to be located closer to home. Availability of childcare at different times of day during school holidays was suggested by respondents in all areas of Monmouthshire.
- Parental views on the childcare on offer 94% of respondents were satisfied with the quality of their childcare during term time, whilst only 67% were satisfied with the quality of their childcare during school holidays. 54% of respondents disagreed that there was a good choice of childcare and 47% agreed that there was not childcare available at the times they required it. However, 72% of respondents agreed that childcare was well located, 81% disagreed that there was no childcare available for the age of the child, 76% agreed that the childcare catered for their children's needs and 77% disagreed that their childcare was unreliable. 77% felt that childcare was too expensive and 31% preferred to use family or friends but only 34% would like to increase their hours and 33% agreed that the lack of childcare was a barrier to employment. 68% of respondents agreed that they knew where to go to find information on childcare, whilst only 38% knew where to get information relating to financial assistance for childcare. 35% disagreed that there was enough Welsh medium childcare available, with the majority of respondents stating they didn't know but 72% agreed that there was enough childcare available in the language of their choice. Parental views on the childcare on offer tends to be consistent across all areas of Monmouthshire; there were no obvious issues particular to one geographical area.

## 7.2.2. Summary of Key Strengths and Weaknesses

### Strengths:

- Childcare provision is of good quality, particularly childcare available during term time.
- Childcare provision is well located and caters for the needs of most children.
- · Childcare is generally reliable.
- The majority of respondents know where to go to access childcare information.

#### Weaknesses:

- The poor response rate to the parental survey means it is extremely difficult to make conclusive judgements.
- More than half of respondents felt that the choice of childcare available is limited.
- Affordability is the most common response in relation to improvements required and the cost of childcare is stated as a reason for not using childcare.
- Almost half of respondents agreed that there is not childcare available at the times they require it and this was stated as a
  reason for not using childcare. Respondents would like there to be more childcare available before 8am and after 6pm and
  at different times during school holidays, with a very small minority requiring overnight or weekend care.
- There is not adequate Welsh medium childcare available.
- Less than half of all respondents know where to access information about financial assistance for childcare.

#### 7.3. Demand for Childcare Provision

## 7.3.1. Analysis of Demand for Childcare Provision

• Range of services required - Only 11 respondents stated that they required additional childcare places; 2 required a childminder in Abergavenny and Usk & Raglan, 3 required full day care in Usk & Raglan and 1 in Abergavenny, 1 required sessional care in Chepstow, 1 required a crèche in Monmouth, 1 required wrap around care in Chepstow and 2 required out of school care in Usk & Raglan. The majority of respondents requiring a childminder or full day care wanted full day nursery; those requesting sessional care needed morning playgroup places and most of those requesting out of school care needed before school care. Open access play provision was required during school holidays in Usk & Raglan.

- Number and type of childcare places required (full time, part time, ad-hoc) 14% of places were required on a full time basis for children under 18 months of age, 76% part time and 10% on an ad hoc basis for children aged 8 years and over.
- Number of places required by children who have special educational needs or who require specialist care due to a
  disability There were no places required for children who have special educational needs or a disability.
- Number of places required by language category Of the 11 respondents requiring additional childcare, 6 requested English provision, 4 requested English with some bilingual elements and 1 requested other but didn't specify a language.
- Childcare times, including the number offering flexible childcare hours and range of session lengths There was no particular pattern to the hours of childcare requested, although the most common response was 8am 6pm. There was no requirement for childcare after 6pm or overnight and only 3 respondents required childcare between 7am and 9am.
- Age range of children for whom childcare is required The age range of children requiring childcare varied greatly and there wasn't a noticeable geographical pattern. An equal number of places were required for children under 2 years of age with childminders and full day care providers; sessional care was only required for 2 year olds; out of school care was required for children aged 5 7 years and open access play provision for children aged 8 11 years and 12 14 years.
- Location of childcare required Almost all respondents requiring a childminder, sessional care or open access play
  provision wanted this to be close to home. Responses in relation to full day care included close to home, close to work and
  near to child's school; out of school childcare was required close to parent or carer's place of work or study.

## 7.3.2. Summary of Key Strengths and Weaknesses

• Apart from open access play provision in Usk & Raglan, crèche facilities in Monmouth and slightly earlier opening times in a few areas, there was no childcare required that is not currently available. Although respondents stated previously that they required childcare at different times of day, this didn't seem to be reflected in their future requirements for childcare.

#### 7.4. Barriers to Childcare Provision

## 7.4.1. Accessibility of Childcare Provision

- The majority of stakeholders were of the opinion that the quality, range, availability, location and suitability of childcare provision in Monmouthshire is mostly good and in some cases it is excellent.
- Affordability and flexibility of childcare provision is generally considered to be satisfactory; although both are referred to by parents and employers as barriers to taking up childcare.
- PACEY Cymru believe that Monmouthshire Local Authority recognises the importance of childminders in supporting the
  delivery of sufficient, accessible and quality childcare services for families across Monmouthshire, including providing
  unsocial hours for working parents and for families in need.
- The overall opinion is that the range of Welsh medium / bilingual childcare provision is poor or satisfactory at best.
- In a recent survey conducted across Wales by Clybiau Plant Cymru Kids Club, 35% of respondents wished to access more
  holiday care, 30% claimed that suitable holiday childcare was not available and 17% identified cost as a barrier to them
  accessing childcare.
- Across Wales, occupancy rates of full day nurseries has dropped from 69% in 2015 to 67% in 2016 and sustainability is an
  issue with rising costs and limited confidence in running a business.
- Continued funding is required to sustain existing childcare provision and to create new provision, where required.
- Two of the local employers stated that they have recruitment and retention issues due to childcare; these employers both employed shift workers and expected staff to work weekends.
- One employer stated that most employees use partners or family to look after children as the childcare provision is not available at the times they require it; another claimed that childcare was too expensive for their employees.

## 7.4.2. Barriers Experienced by Specific Target Groups

## (i) Working Parents

- Lack of flexibility and affordability are the main barriers experienced by working parents, particularly those that work atypical hours such as shift workers and those that work at weekends.
- Not all childcare settings are registered with CSSIW so parents can't access the childcare element of Working Tax Credits. Sufficient training and support should be provided to enable settings to register with CSSIW.
- Many working parents require full day care and this is not currently available through the medium of Welsh.
- The Welsh Government free early years and childcare offer for 3 & 4 year olds would assist working families and low income families.

## (ii) Parents seeking work or training opportunities

- Monmouthshire Housing Association believe that the affordability, flexibility and suitability of childcare provision in Monmouthshire is a barrier for the families that they deal with. Crèche facilities and bursaries are required in order for parents to access training opportunities.
- PACE provide funding for childcare to support parents who are seeking work or training opportunities.

## (iii) Unemployed Households

- No stakeholders referred to this as a barrier as the majority of unemployed households don't use childcare, apart from those entitled to free Flying Start childcare or funded Early Years Education.
- Mudiad Meithrin pointed out that Welsh medium Flying Start provision should be available in the south of the county as well as the north.

## (iv) Low income families

• Affordability is a barrier for low income families and some stakeholders felt that assisted places are required in order to enable low income families to access childcare provision.

## (v) Lone parents

No stakeholders referred to this as a barrier to childcare.

## (vi) Families from ethnic minority backgrounds

 This does not seem to be an issue in Monmouthshire as there are very few families from ethnic minority backgrounds and none of the parents/carers or stakeholders referred to it throughout the consultation process.

## (vii) Families with children who have special educational needs or a disability

• Provision for children with special educational needs or a disability is very good in Monmouthshire and financial support is available to employ additional staff to integrate these children within the setting; therefore, this was not mentioned by any stakeholders as a barrier.

## 8. Early Years Part Time Education (Foundation Phase) and Flying Start Provision

## 8.1. Analysis of Early Years Part Time Education (Foundation Phase)

- Number of childcare providers funded to provide Early Years Part Time Education We currently have 27 childcare providers funded to provide Early Years Education; of these, 16 are registered as full day care and 11 are registered as sessional care. We don't currently use childminders to deliver Early Years Education in Monmouthshire. The Early Years Education Providers are spread throughout all areas of Monmouthshire. There is only 1 sessional care provider that operates through the medium of Welsh; this is located in Abergavenny.
- Number of schools funded to provide Early Years Part Time Education There are currently 12 LA schools with nursery classes delivering Early Years Education, there is also 1 private school funded to provide Early Years Education in Monmouth. There are no schools in Usk & Raglan with LA nurseries, although one has a childcare provider on site. The Welsh schools in Abergavenny and Caldicot have a nursery class but there is no Welsh medium Early Years Education provision in Chepstow, Monmouth or Usk & Raglan.
- Attendance profile of children attending provision (childcare providers and schools) The overall take up of places is very
  good when compared with population figures, particularly in Abergavenny and Caldicot. In Abergavenny and Chepstow,
  there are more children accessing their Early Years Education in LA schools; whereas in Monmouth, Caldicot and Usk &
  Raglan there are more children using childcare providers.
- Weekly attendance profile of children attending provision funded by childcare providers The number of children attending Early Years Education provision is very similar on each day of the week, although it is generally lower on a Friday and it is slightly lower on a Monday in Abergavenny only.
- Number of childcare places filled, required and available There are currently 1,604 Early Years Education places available in Monmouthshire; 886 of these places are in childcare settings, 690 are in LA schools and 28 are in a private school. Take up of these places ranges from around 52% in the autumn term to 78% in the summer term when there are the highest number of eligible children. Take up of places is monitored by geographical area on a termly basis and it has been consistent for a number of years. Additional childcare settings are only approved to provide Early Years Education when a need has been highlighted in a specific geographical area to ensure there are sufficient spaces, whilst keeping surplus places to a minimum to ensure sustainability of settings and schools.

- Number of parents not claiming their free entitlement and reasoning Less than 5% of respondents stated they were not claiming their free entitlement to Early Years Education. The main reason given for this was that their child was already in full time education; however, this is not an option in Monmouthshire so it appears that parents have not understood the question. Only 2 parents claimed that they were not aware of this entitlement and another that the timings of the sessions didn't meet their needs. Based on the take up of places when compared with live birth data, there are not a large number of Monmouthshire children not accessing their free entitlement to Early Years Education. We are aware of some children accessing this provision in neighbouring authorities due to the location of parents' place of work or extended family that provide support with childcare.
- Childcare required by parents to enable them to claim their full entitlement The only additional childcare required by
  parents who completed the survey to enable them to claim their full entitlement was before school care and this was only
  mentioned by 1 parent. We are aware that some families are unable to access provision in LA nursery classes unless there
  is wrap around provision on site, as they require full day care or longer hours. Many of our childcare providers have
  extended their hours and registered as full day care providers in order to meet this need.

## 8.2 Summary of Key Strengths and Weaknesses

### Strengths:

- There is a good range of Early Years Education providers so parents can choose the type that best suits their needs.
- Monmouthshire has cross border arrangements in place with all six neighbouring authorities (in England and Wales) so parents can access provision across the border if this is more convenient.
- Provision with childcare providers is very flexible; entitlement can be shared across more than one setting and there isn't a minimum number of sessions that must be taken up in order to claim funding, as in some local authorities.
- Take up of Early Years Education is very good.

#### Weaknesses:

- There is no flexibility within LA schools, children must attend for either 5 morning or 5 afternoon sessions and many schools don't have wrap around provision on site.
- There is a lack of Welsh medium Early Years Education within childcare settings.

## 8.3. Analysis of Flying Start Provision

- Number of childcare providers (broken down under full day care, sessional care, childminder) funded to provide Flying Start, including Flying Start only provision There are currently 6 providers funded to provide Flying Start, 3 in Abergavenny and 1 each in Caldicot, Chepstow and Monmouth. There is no Flying Start provision in Usk & Raglan as there are no eligible children in this area. All of the Flying Start providers are registered as sessional care; there are no full day care or childminders providing Flying Start childcare in Monmouthshire. The settings in Caldicot, Chepstow and Monmouth only offer Flying Start places, whereas all 3 settings in Abergavenny offer mixed provision. One of the settings in Abergavenny is Welsh medium but the other 5 are English with some bilingual elements.
- Weekly attendance profile of children attending Flying Start provision According to the data, all places are taken up on a full time basis.
- Number of places filled and required In Abergavenny, morning places are more popular than afternoon places; there is no
  choice in Caldicot or Chepstow as there is only one session available each day. The majority of places are filled in
  Monmouth and Chepstow so we are considering approving additional providers to accommodate Flying Start children in
  these areas; there are currently sufficient places in the other areas.
- Number of parents living in a Flying Start area, who are accessing free childcare Take up of places, as per the parental survey, is only at 50%; however the reasons given for not accessing free childcare suggests that most of these children are not actually eligible. According to data supplied to Welsh Government, the actual take up of places in 2015/16 was 82%.
- Number of parents not accessing free childcare and reasoning The main reasons given for not accessing free childcare is that they don't want to use that setting, parents work and require full day care and they are already settled in another setting.

## 8.4. Summary of Key Strengths and Weaknesses

### Strengths:

- Take up of Flying Start places is very good and places are usually taken up on a full time basis.
- In Abergavenny, parents can choose between 3 different settings, including Welsh medium childcare.
- In Monmouth and Abergavenny, parents can access Flying Start childcare in the morning and afternoon sessions.

## Weaknesses:

- The type of childcare available providing Flying Start places is limited to sessional care and doesn't meet the needs of working parents.
- Welsh medium Flying Start childcare is only available in Abergavenny.

## 9 Free Breakfast Club Provision

## 9.1 Analysis of Free Breakfast Club Provision

Area	Name of Schools	Average Attendance
Abergavenny	Cantref Primary	36
	Cross Ash Primary	27
	Deri View Primary	61
	Gilwern Primary	66
	Llanfoist Primary	58
	Llantilio Pertholey Primary	65
	Llanvihangel Crucorney Primary	24
	Our Lady & St. Michael's RC Primary	46
	Ysgol Gymraeg Y Fenni	41
Abergavenny Total		424
Monmouth	KyminView Primary	41
	Llandogo Primary	8
	Osbaston Primary	45
	Overmonnow Primary	66
	Trellech Primary	40
Monmouth Total	•	200

Chepstow	Pembroke Primary	53
•	Shirenewton Primary	32
	St. Mary's RC Primary	59
	The Dell Primary	112
	Thornwell Primary	58
Chepstow Total		314
Caldicot	Archbishop Rowan Williams Primary School	51
	Castle Park Primary	43
	Dewstow Primary	48
	Magor Primary	87
	Rogiet Primary	57
	Undy Primary	76
	Ysgol Gymraeg Y Ffin	37
Caldicot Total		399
Usk & Raglan	Usk Primary	71
Usk & Raglan Total	,	71
TOTAL		1,408

There are only 3 primary schools in Monmouthshire that don't have a free breakfast club on site; 2 of these schools have a fee paying before school childcare club on site instead.

## 10. Working Tax Credit/ Universal Credit and Employer Supported Childcare/ Tax Free Childcare

## 10.1. Analysis of Working Tax Credit/ Universal Credit and Employer Supported Childcare/ Tax Free Childcare

Only 68 respondents answered the question relating to Working Tax Credit or Universal Credit on the parental survey and 55 respondents answered the question relating to Employer Supported Childcare, therefore percentages have been given as well as actual numbers; however, it is still difficult to gain any meaningful information.

- Number of respondents claiming per childcare provision and number of children attending Only 10 respondents stated that they were claiming the childcare element of Working Tax Credit or Universal Credit; however this equates to 15% of those that answered this question on the parental survey. There were a total of 16 children for whom the tax credit was being claimed, of these 4 were cared for by a childminder (25%), 5 were attending full day nursery (31%) and 7 were attending after school club (44%). 19 respondents (35%) stated that they were claiming tax free childcare through an Employer Supported Scheme for a total of 24 children; of these 6 were cared for by a childminder (25%), 3 were attending full day nursery (12%), 5 were attending after school club (21%), and 10 didn't specified the type of childcare being used (42%).
- Number of respondents intending to claim in future and childcare requirements Only 4 of the 68 respondents intend to claim the childcare element of Working Tax Credit or Universal Credit; this equates to 6% and 18 are unsure if they will claim in the future (26%). Those that intend to claim require a mixture of full day nursery and after school childcare. Only 6 of the 55 respondents (11%) intend to claim tax fee childcare through an Employer Supported Scheme in the future and 8 (15%) are unsure if they will claim. Half of these intend to use after school childcare and almost half require full day nursery, with one respondent requiring a childminder.
- Number of respondents not claiming and reasoning 58 of the 68 respondents (85%) stated that they were not claiming the childcare element of Working Tax Credit or Universal Credit. The main reasons for not accessing this were they know they are not eligible (45%), they are unsure whether they are eligible (18%) and they didn't know about it (20%). Other reasons given include their circumstances change too often (7%), they choose not to claim (2%), the process is too complicated (2%), they don't have time to claim (2%) and they don't pay for childcare (2%). 36 of the 55 respondents (65%) were not claiming tax free childcare through an Employer Supported Scheme. The main reasons for not accessing this were they didn't know about the scheme (19%), they know they are not eligible (19%) and they are unsure whether they are eligible (11%). 2 respondents have chosen not to claim it (6%) and 1 does not pay for their childcare (3%). 42% of these respondents didn't give a reason for not claiming it.

## 10.2. Summary of Key Strengths and Weaknesses

## Strengths:

• The availability of tax free childcare reduces the barrier for those wishing to return to work or enter employment.

#### Weaknesses:

- According to the parental survey, take up of the childcare element of Working Tax Credit or tax free childcare through Employer Supported Schemes is low in Monmouthshire.
- A high proportion of parents in Monmouthshire are not eligible for either of these schemes or they are not available.
- There were a significant number of respondents who were not aware of these schemes and didn't know if they were eligible.

## 11. Sustainability

Start-up grants are currently available for out of school childcare clubs through the WG Out of School Childcare Grant; there is also a Development Worker funded through this grant to provide business support and to assist them with the registration process. Unfortunately, the terms and conditions of this grant do not allow for it to be used for pre-school childcare; hence, there is no financial support available to assist these settings with start-up costs. Childminders are entitled to financial support equating to almost £500 in total; this is made up of the cost of the CYPOP5 course, a PACEY business start-up pack including public liability insurance and a grant of £100 towards health and safety equipment.

Sustainability is becoming more of an issue for childcare settings with increases in the minimum wage, rent costs, utilities and business rates. This is a particular issue for approved providers due to the fact that there has not been an increase in the Early Years Education funding for many years so they have had to charge top up fees in order to remain sustainable. In addition, Monmouthshire is largely a rural authority, so lack of numbers can cause sustainability issues for some settings. Sustainability grants are available for all childcare settings; however, they have to be able to evidence how they will use this funding to enable them to become sustainable in the future. Over the past 3 years, an average of six settings per year have received a sustainability grant and the majority of these have been out of school childcare settings.

There is a fair amount of mandatory training that must be completed by childcare workers on a regular basis as well as CPD training; although these courses are often facilitated by the Local Authority, they are not usually funded and this places an additional burden on settings. Providing appropriate support for children with Special Educational Needs or a disability is another issue as, although funding is provided to settings to provide additional support, this is restricted to 2 hours per session for a maximum of 5 sessions a week, so there are generally further costs incurred by the setting.

CSSIW de-registration is not a major issue in Monmouthshire; there is a fairly high turnover of childminders but this is mainly due to the nature of the job rather than sustainability issues. The main reason for the closure of other childcare settings within Monmouthshire has been a lack of demand for places or an inability to find suitably qualified staff.

There is financial support available to parents to assist with the cost of childcare such as the childcare element of Working Tax Credit and tax free childcare through an Employer Supported Scheme, however take up of these schemes is relatively low in Monmouthshire. Assisted places schemes used to be funded through the WG Cymorth Grant to enable low income families to access free childcare. Unfortunately, these projects were de-commissioned in September 2011 and, since then, there has not been any financial support available from the Local Authority to assist families with the cost of childcare.

## 12. Cross Border

Monmouthshire County Council has cross border arrangements in place for Early Years Education with all six neighbouring authorities, four in Wales and two in England.

The number of Monmouthshire children that we are aware of that accessed their Early Years Education outside of the Local Authority during the summer term 2016 was as follows:

Local Authority	Number of Monmouthshire Children	
	Ciliuleii	
Newport	15	
Torfaen	15	
Blaenau-Gwent	0	
Powys	1	
Gloucestershire	0	
Hereford	36	
TOTAL	67	

The breakdown of children from outside the Local Authority that accessed their Early Years Education within Monmouthshire during the summer term 2016 was as follows:

Local Authority	Number Attending Non-Maintained Setting	Number Attending LA Nursery	TOTAL
Newport	11	19	30
Torfaen	2	1	3
Blaenau-Gwent	4	1	5
Powys	1	0	1
Gloucestershire	16	2	18
Hereford	5	0	5
TOTAL	39	23	62

The parental survey didn't provide us with any useful information in relation to cross border arrangements for childcare as only one respondent stated that they were utilising childcare outside of the Local Authority, in Blaenau-Gwent.

We consulted with colleagues in nearby Local Authorities as part of this process to enquire in relation to any contact that they have had with Monmouthshire residents accessing childcare within their Local Authority or making enquiries and we received the following responses:

- Torfaen Family Information Service have been contacted by three Monmouthshire families, two of whom were enquiring
  about leisure activities and one about out of school childcare and holiday clubs. They have one childcare setting close to the
  border that is accessed by several Monmouthshire families and has transition arrangements with a Monmouthshire primary
  school.
- Blaenau-Gwent County Council reported that they are aware of three Monmouthshire families that utilise childcare provision
  within Blaenau-Gwent. Reasons given for this are that it is closer to work, grandparents live in Monmouthshire and help with
  childcare and it has better Estyn results.
- Powys County Council are aware of one Monmouthshire child that is accessing their Early Education at a setting that is close to the Monmouthshire border.
- Gloucestershire County Council are not aware of any Monmouthshire families accessing provision within their authority.
- Herefordshire Family Information Service reported that they have been contacted by three Monmouthshire families and have signposted them to the relevant information.
- Caerphilly Family Information Service have been contacted by four Monmouthshire families, two of whom were signposted to parent & toddler activities, one to youth advocacy services and one to full day childcare.

All of this information suggests that the vast majority of Monmouthshire residents are able to access suitable childcare or Early Years Education provision within the Local Authority.

### 13. Workforce Development

## 13.1 Analysis of Workforce Development

- Only 15% of the childcare workforce in Monmouthshire have no relevant childcare qualification or haven't specified what qualification they have. Of these, 2% are currently studying towards a relevant level 2 qualification and 29% towards a level 3 qualification, hence a maximum of 10% of the workforce have no relevant childcare qualification and are not working towards a qualification.
- According to the SASS data, the childcare type with the highest percentage of unqualified staff is childminders (27%);
   however, childminders are unable to obtain registration until they have completed a CYPOP5, so we presume this refers to those that haven't completed a full level 2 qualification. 45% of childminders have a level 3 qualification and 25% have a level 4 or higher. 27% of childminders are currently working towards a higher level childcare qualification.
- Only 10% of the childcare workers within full day care settings are unqualified and 31% of these are currently working towards a level 3 qualification; 9% of the full day care workforce are qualified to level 2, 63% are qualified to level 3 and 18% are qualified to level 4 or higher. 23 staff (18%) are currently working towards a higher level qualification.
- 14% of childcare workers in sessional care settings are unqualified and 42% of these are currently working towards a relevant level 3 qualification. 5% of sessional care workers are qualified to level 2, 60% are qualified to level 3 and 22% are qualified to level 4 or higher. 24% of childcare workers are currently working towards a higher level qualification.
- All staff working in the crèche are qualified, 50% at level 3 and 50% at level 5; however, there is only one crèche registered in Monmouthshire so this is only 4 childcare workers.
- The figures for out of school childcare relate mainly to registered settings; the percentages would be lower if all unregistered settings were included as the lack of suitably qualified staff is often a barrier to registration. 17% of workers in out of school clubs are unqualified and only 2 of these (18%) are working towards a level 3 qualification; 23% are qualified to level 2, 45% are qualified to level 3 and 14% are qualified to level 4 or higher. 15 out of school childcare workers (23%) are currently working towards a higher level qualification.

- The most popular response in relation to additional training undertaken was Foundation Phase modules; this was followed by Manual Handling, First Aid at Work and Welsh courses. The majority of the other training mentioned related to additional needs or health & safety.
- There are approximately 100 childcare workers who will require First Aid training or Food Hygiene training in 2017 as their existing certificate will expire during the next 12 months; the figure for Child Protection training is 75 childcare workers. In 2018, there will be around 65 childcare workers requiring First Aid training or Food Hygiene training and 100 requiring Child Protection training.
- Although mandatory training is no longer funded by the Local Authority, a training programme is being developed to ensure
  that there are sufficient courses available across Monmouthshire that can be accessed by the childcare workforce. There are
  also a number of non-mandatory training courses that are being offered free of charge to enable childcare workers to
  continue their professional development.

## 14. Results of Consultation with Stakeholders (as outlined in section 2)

The key findings from consultation undertaken with key stakeholders is summarised below:

### Welsh Medium Education Forum

- Location, flexibility, affordability and quality of childcare provision on the whole is good.
- Range of Welsh medium / bilingual childcare provision is poor or satisfactory at best.
- There is a need for more Welsh medium childcare provision, in particular full day care to meet the needs of working parents especially in the south of the county.
- There is reasonably priced out of school childcare available on the site of both Welsh medium primary schools, as well as nearby schools and childminders. The Welsh medium primary school in the north of the county also provides affordable wrap around childcare on site for nursery aged pupils.
- Identifying suitably qualified Welsh speaking staff to work in Welsh medium childcare settings is a problem and more training is required.
- Links between organisations need to be developed to improve transition, particularly links with Health Visitors.
- Advertising is needed to ensure parents are aware of the availability and benefits of Welsh medium childcare and education.

## Play Monitoring Group

Changes to the registration process have meant that it is not financially viable to run holiday play schemes as they were
previously, particularly in relation to identifying suitably qualified staff to work in them.

## <u>Umbrella Organisations</u>

- Clybiau Plant Cymru Kids' Clubs were unable to provide a response specific to Monmouthshire but general comments were:
  - > Continued funding is required to sustain current out of school childcare provision and to create new provision, where required.
  - In a recent survey conducted across Wales, 35% of respondents wished to access more holiday care, 30% claimed that suitable holiday childcare was not available and 17% identified cost as a barrier to them accessing childcare.
  - > Sufficient training should be provided to enable settings to register with CSSIW so that parents can access tax credits.
  - > Assisted places are required to enable low income families to access childcare provision.
  - ➤ 1:1 support is essential to support children with a disability and to integrate them within the childcare settings.
  - ➤ A national marketing campaign is needed to promote childcare and inform parents of the benefits.
- NDNA

- Quality, range, availability, location and suitability of childcare in Monmouthshire is good; affordability and flexibility is satisfactory whilst bilingual or Welsh provision is poor.
- Across Wales, occupancy rates have dropped from 69% in 2015 to 67% in 2016 and sustainability is an issue with rising costs and limited confidence in business.
- > The Welsh Government free early years and childcare offer for 3 & 4 year olds would assist working families and low income families.

#### Mudiad Meithrin

- > Even though Monmouthshire is on the border with England, this shouldn't prevent access to Welsh medium childcare and education.
- > The Eisteddfod had a positive response and it is important to continue to raise awareness of the benefits of bilingualism.
- ➤ There is only one cylch meithrin in Monmouthshire at present but, before expanding, the first step is to develop successful Ti a Fi groups. There are currently five Ti a Fis in different areas of Monmouthshire and they are looking to open a sixth in the near future.
- > There needs to be a competent Welsh speaking workforce in readiness for the free childcare offer.
- > Welsh medium Flying Start provision should be available in the south of the county to support low income families.

#### PACEY

- PACEY Cymru believe that Monmouthshire LA recognises the importance of childminders in supporting the delivery of sufficient, accessible and quality childcare services for families across Monmouthshire, including providing unsocial hours for working parents and for families in need.
- > Support provided for childminders includes childminder briefing sessions, funding for CYPOP5 training, business start-up packs, £100 start up grant for health & safety equipment, child protection training and an advice line.
- > Childminders are able to advertise through the Family Information Service and have their own Facebook group.
- Further funded CPD training and wider promotion of availability of grants would be beneficial.
- ➤ No childminders are currently providing Foundation Phase Early Years Education or Flying Start childcare.

## Relevant Local Authority Departments

- Monmouthshire Housing Association believe that the affordability, flexibility and suitability of childcare provision in Monmouthshire is less than satisfactory. Crèche facilities and bursaries are required in order for parents to access training opportunities.
- Monmouthshire Planning Department have had three applications for planning permission to convert existing premises into day nurseries since 2014, all in the Abergavenny area and all were successful and are now up and running. Planning

permission is generally not required for childminders in Monmouthshire.

- Primary Schools
  - > Kymin View Primary in Monmouth have a playgroup and free breakfast club on site, there are also childminders collecting from the school but they are all at full capacity. Parents have requested an after school club and wrap around childcare for nursery but affordability may be an issue for some parents.
  - Magor VA Primary and Undy Primary in the Caldicot area both have a playgroup on site offering morning and afternoon sessions and wrap around childcare for the school nursery; they also have free breakfast clubs and Magor has fee paying before school care. Holiday childcare was available at both schools during the summer holidays. Childminders, a nearby after school club and two local day nurseries collect children from both school. Feedback from parents are around more flexibility for the school nursery and longer hours of childcare.
  - Ysgol Gymraeg Y Fenni in Abergavenny has a cylch meithrin on site offering morning sessions and wrap around childcare for the school meithrin; they also have a Welsh medium free breakfast club and after school club. Childminders, day nurseries and a nearby English medium after school club collect from their school, as their after school club is unable to operate at full capacity due to a shortage of suitably qualified Welsh speaking staff.
- Healthy Schools and Pre-schools
  - Provision in the majority of settings is good, if not excellent.
  - ➤ There is a good range of accessible, flexible childcare provision.
  - Welsh language provision is satisfactory to poor.

## Family Information Service

- Monmouthshire Family Information Service (FIS) currently supplies information and advice about childcare, Early Years provision and local services for children and young people. The FIS continue to promote new and existing childcare providers and places through the telephone, email, website, social media and outreach with the majority of enquiries being received through the website and through facebook.
- Feedback is received through quick polls on contact us, have your say and submit a service website forms, through feedback forms sent via email and post and by direct contact at outreach events.
- The results of these enquiries are as follows:
  - ➤ 98.7% of enquirers are satisfied with the information they have received through the FIS.
  - > 73% of enquirers use childcare that they found out about through the FIS.
  - ➤ 65.2% of enquirers have been able to make an informed choice about childcare and activities because of the information they have received through the FIS.
  - > There have been no enquiries from people who have been unable to access some form of childcare.

## **Local Employers**

- Responses were only received from four local employers, ranging in size from 10 employees to 17 employees.
- All settings offer flexible working arrangements for parents/carers such as part time positions and flexible working hours, as well as time off to attend appointments and children's concerts.
- Two of the employers stated they have recruitment and retention issues due to childcare; these employers both employed shift workers and expected staff to work weekends.
- One employer stated that most employees use partners or family to look after children as the childcare provision is not available at the times they require it; another claimed that childcare was too expensive for their employees.

## Focus Groups with Children in Out of School Childcare Provision

- Focus groups were held in five different out of school childcare settings and a total of 142 children aged between 4 and 11 years of age contributed to this consultation activity; the results from this consultation were as follows:
  - > 88% of children liked their setting and the majority of the activities provided.
  - > 92% of children liked the staff working at their setting.
  - > 82% of children enjoyed being with children of different ages.
  - > 80% of children said they attended the setting because their parents told them they had to.
  - ➤ 62% of children confirmed that they wanted to attend.
  - > 53% of children would prefer it if the sessions were longer.
  - > 47% of children stated they would prefer to play at home than attend their childcare setting.
  - > 82% of children attend out of school care because their parents have to work.
  - > 34% of children knew they would have to attend alternative childcare provision if this wasn't available.
  - > 69% of children also attend other childcare provision such as before school clubs, holiday clubs and childminders.
  - > 42% of children attend a particular club because it is close to home.
  - > 22% of children attend every day that it is open.
  - > 24% of children are collected by someone other than their parents.
  - > 54% of children thought their setting could be improved in some way.

### 15. Gap Analysis & Areas for Improvement

On the whole, the quality of childcare provision in Monmouthshire is very good and there is sufficient provision to meet the needs of most families; however, there are some gaps in provision that have been identified and need to be addressed.

### Types of Childcare Available

Based on the data provided by childcare settings through their SASS return, particularly in relation to vacancies and waiting lists, then comparing this with the demand for childcare as evidenced through parental surveys and consultation responses from stakeholders, there appears to be sufficient provision of childminders, full day care, sessional care and after school care throughout Monmouthshire. There is a good range of services offered by these settings and they are generally flexible enough to meet the needs of families.

There are free breakfast clubs at more than 90% of primary schools so there is very little demand for before school care and there is only one primary school in Caldicot that doesn't have some form of before school care on site.

Sessional care is not available in Usk & Raglan but there are full day care settings and childminders in this area providing sessional care, so it is not a significant gap.

There is only a limited supply of holiday clubs and they are not available in all areas of Monmouthshire; however, many childminders and full day care settings are also providing holiday care.

Open access play provision is only available during school holidays and there is no open access play provision in the Usk & Raglan area. None of the open access play provision is registered so it is limited to two hours in length.

There is only one registered crèche in Monmouthshire and this is restricted to children with a disability; according to consultation responses, this gap in provision is a particular issue for parents living on the army barracks just outside Chepstow and for parents wanting to access training opportunities.

There are no nannies in Monmouthshire registered through the voluntary approval scheme and we have no information relating to any nannies that are operating within the authority, although we know that there are parents using a nanny for childcare.

### Areas for Improvement:

- There needs to be an increase in the number of holiday clubs and the range of childcare available during school holidays.
- Open access play is required during term time, as well as school holidays, and this provision needs to be registered in order to increase the length of sessions offered.
- Crèche facilities are required throughout Monmouthshire.
- More information is needed in relation to nannies operating in Monmouthshire.

## Age of Children for whom Childcare is Available

Childminders are able to accommodate the largest age range of children, from 0 - 17 years; however, there is currently no demand for places for children aged 15 - 17 years and very little demand for children aged 12 - 14 years.

There are very few children aged under 5 accessing holiday clubs; nevertheless, most childminders and more than half of the full day care settings offer holiday care and there are places available in all areas of Monmouthshire for this age group for 12 weeks of the school holidays, with the exception of Christmas week.

There are no significant areas for improvement.

### Affordability of Childcare

Affordability is highlighted by parents, employers and stakeholders as a barrier to childcare.

39% of out of school clubs and all open access play provision is unregistered, so parents are unable to access tax credits.

Take up of the childcare element of Working Tax Credits and Employer Supported Schemes is poor in Monmouthshire and 62% of respondents claimed that they didn't know where to go to access information relating to financial assistance for childcare.

## Areas for Improvement:

- Out of school clubs and open access play providers should be encouraged and supported to register with CSSIW.
- The availability of Working Tax Credits and Employer Supported Schemes for childcare need to be more widely promoted.

### Times at which Childcare is Available

Many settings offer a range of setting lengths in order to meet the individual needs of families during the typical working day.

There are very few providers offering childcare before 8am and after 6pm and most of these are childminders; there is no childcare available after 10pm and only one childminder offers weekend care.

47% of respondents to the parental survey agreed that there was not childcare available at the times they required it and that this lack of flexibility was a barrier to accessing childcare. Two local employers with shift workers and staff working weekends confirmed that this caused them recruitment and retention issues.

## Area for Improvement:

More provision is required during atypical hours such as before 8am, after 6pm, overnight and at weekends.

## **Location of Childcare**

The geographical distribution of childcare provision in Monmouthshire is good and is relative to the population and characteristics of each area; this conclusion is reinforced by the opinions of stakeholders who assessed the location of childcare in Monmouthshire as good or excellent.

Where there are gaps, these tend to be in relation to the type of childcare, as referred to above, rather than the location of the childcare. In some areas there may appear to be a lack of a particular type of childcare, such as holiday care in Caldicot and Monmouth, but generally these services are provided in the area by another childcare type so the demand is still being met.

The only exception to this is the lack of open access play provision in the Usk & Raglan area during the school holidays.

## Area for Improvement:

• Open access play provision is required in the Usk & Raglan area during school holidays and in all areas during term time.

## Welsh Medium Childcare Provision

Provision of Welsh medium childcare is described as being poor by the majority of stakeholders and 65% of parents responded that there was not enough Welsh medium childcare available.

There is a significant shortage of Welsh medium childcare in Monmouthshire; there is only one cylch meithrin in Abergavenny offering sessional care and one after school club attached to the Welsh school in Abergavenny. There is no full day care, childminders, holiday care or open access play provision operating through the medium of Welsh.

All full day care and sessional care providers, apart from the cylch meithrin, describe themselves as English with some bilingual elements. Nevertheless, the majority of childminders and out of school providers and all open access provision is described as being English only.

Area for Improvement:

- More Welsh medium childcare of all types is required in all areas of Monmouthshire, particularly those providing full day care during term time and school holidays.
- All childcare settings should be encouraged to provide at least some bilingual elements.

## Childcare Provision for Different Language Categories

Provision of childcare in languages other than English or Welsh is not available in Monmouthshire but neither is there a demand.

According to the 2011 Census, 98% of the population of Monmouthshire are British and only 2.1% of respondents to the parental survey spoke languages other than English or Welsh and these were varied, there was no particular pattern. Hence, it would be difficult to develop sustainable childcare provision in different languages and it is not necessary to meet the current demands of parents in the authority.

There are no significant areas for improvement

This gap analysis will be used to inform future work, to identify priorities and to allocate funding.

#### 16. Childcare Sufficiency Assessment - Action Plan

The Action Plan has been drawn up in order to address highlighted gaps and to reduce barriers to accessing childcare that have been identified in this Childcare Sufficiency Assessment. Further detail is included within Annex 14.

Target	Why is it Required?	How will it be Achieved?	How will it be Monitored?	Timescale
Develop a Welsh medium childcare setting in the south of the county and increase the number of Welsh medium childcare places in the north of the county by 20%.	There is not sufficient Welsh medium childcare provision, in particular full day care, to meet the needs of working parents. We are required to actively promote Welsh medium education.	Monmouthshire Early Years will work closely with Mudiad Meithrin and the existing providers to expand the provision of Welsh medium childcare provision.	The number of Welsh medium childcare places is included in the Welsh Education Strategic Plan (WESP) and this is reviewed termly.	September 2017
Increase the opening hours of at least 1 existing childcare provider in each of the 5 areas to include atypical hours.	There is a lack of childcare available to meet the needs of parents who work atypical hours such as shift workers and those that work at weekends.	Offer financial incentives to encourage existing childcare providers to extend their opening hours and to provide childcare during atypical hours.	FIS will send update forms to childcare providers and the childcare supply will be updated accordingly and compared with the previous year.	March 2018
Register 5 new childminders across Monmouthshire and at least maintain the current level of provision.	There is a high turnover of childminders due to the transient nature of the job. Childminders are best placed to provide childcare during atypical hours.	Provide childminder briefing sessions and support through the registration process. Continue to offer financial support for CYPOP5 training and start-up grants.	Number of newly registered childminders as per CSSIW monthly reports will be monitored termly, along with the number of start-up grants awarded.	March 2018 and ongoing

Target	Why is it Required?	How will it be Achieved?	How will it be Monitored?	Timescale
Develop an additional 3 holiday childcare settings in different areas of Monmouthshire.	There is a need to increase the range of childcare available during school holidays to meet the needs of working parents.	Childcare Development Officer to work closely with existing providers to expand their provision. Offer development grants to cover start-up costs.	This will be included as a target for the Out of School Childcare Grant and monitored quarterly.	July 2017
Develop 2 registered crèches or encourage existing providers to offer crèche facilities.	There are no crèche facilities in most areas of Monmouthshire and there is a demand for this type of childcare.	Contact leisure facilities and existing providers to discuss the possibility of developing crèche facilities on site and offer financial support.	This will be included as a target for the Service Improvement Plan (SIP) and monitored quarterly.	March 2018
Increase the opening times of open access play provision to include half terms and Easter holidays.	Open access play is currently only available during the summer holidays and there is a demand for more of this type of childcare.	Work closely with the Play Monitoring Group to extend the provision of open access play across the authority.	This will be reviewed and monitored as part of the Play Sufficiency Assessment.	October 2017
Register 3 out of school clubs with CSSIW.	A significant number of out of school clubs are not registered with CSSIW so there is a limit to the number of hours they can operate each session and parents cannot claim Working Tax Credits.	Childcare Development Officer to work closely with existing out of school childcare settings to provide business advice and support them through the registration process.	This will be included as a target for the Out of School Childcare Grant and monitored quarterly.	March 2018

Target	Why is it Required?	How will it be Achieved?	How will it be Monitored?	Timescale
To provide Welsh training for 12 childcare workers.	To develop the Welsh language skills of childcare workers and to increase the number of childcare settings offering some bilingual elements.	Identify a suitable Welsh course, cover the cost of the training and promote with childcare providers	Attendance lists will be kept and follow up will be carried out to assess the impact this has had on their setting.	March 2018
Continue to promote the Family Information Service and advertise the availability of financial support to assist with the cost of childcare.	Affordability is the main barrier to accessing childcare. Take up of the childcare element of Working Tax Credits and Employer Supported Schemes is poor and some parents reported they didn't know where to find this financial information.	Monmouthshire Family Information Service will use the FIS website and social media such as facebook and twitter to promote tax credits and to provide information relating to financial assistance for childcare	The Family Information Officer produces monthly reports including details of promotional activities. Users of the FIS website complete evaluation forms.	December 2017 and ongoing
To include details of nannies on FIS website.	Monmouthshire Family Information Service currently holds no information relating to nannies.	Contact nanny organisations and use the FIS website and social media to enquire about nannies.	A review of childcare supply will take place on an annual basis and this will include nannies.	March 2018

This page is intentionally left blank

#### Summary of Provision (Registered and Excepted Provision)

Childcare Type		Language of Provision										
	Welsh	Welsh & English	English & some bilingual elements	English	Other	TOTAL						
Total Childminders (Registered)			10	36		46						
Total Childminders (Excepted)												
TOTAL			10	36		46						

Services Provided		Language of Provision										
	Welsh	Welsh & English	Welsh & some bilingual elements	English	Other	TOTAL						
Full Day Care						42						
Half Day Care (am)						30						
Half Day Care (pm)						31						
Before School						34						
After School						40						
Wrap Around						34						
Holiday Provision						38						
Other												

#### Annex 1 Childminder

#### **Childcare Types and Services - Geographical Distribution**

Childcare Type and			Ar	ea		
Services	Abergavenny	Caldicot	Chepstow	Monmouth	Usk	Total
Total Childminders	9	19	8	6	4	46
Services						
Full Day Care	6	19	7	6	4	42
Half Day Care (am)	5	15	6	2	2	30
Half Day Care (pm)	5	16	6	2	2	31
Before School	4	17	7	4	2	34
After School	9	17	7	5	2	40
Wrap Around	7	14	6	4	3	34
Holiday Provision	8	17	6	5	2	38
Other		<u>-</u>			<u>-</u>	

#### **Childcare Places – Capacity and Attendance – Term Time**

Services	Area											
	Abergavenny	Caldicot	Chepstow	Monmouth	Usk	TOTAL						
Maximum Capacity	52	152	59	37	36	336						
Full Day Care	24	55	26	22	26	153						
Half Day Care (am)	2	17	10	11	16	56						
Half Day Care (pm)	1	23	9	10	16	59						
Before School		77	17	12	30	136						
After School	22	80	23	14	30	169						
Wrap Around	3	10	7	10	30	60						
Holiday Provision												
Other					10	10						

#### Weekly Attendance/ Length of Stay

	FT	PT	AH	TOTAL												
Full Day Care		10	2		19			33			10			2	2	78
Half Day Care (am)		2			7			3			3			2	2	19
Half Day Care (pm)		2	1		10	2					3			3	2	23
Before School		2	3		24	1		10			3					43
After School		12	2		61	4		11	1		4	1		9	5	110
Wrap Around		5			6											11
Holiday Provision																
Other					1											1

#### **Childcare Places – Capacity and Attendance – Holidays**

								-	Area							
	Abe	rgave	nny	С	aldicc	t	Cł	nepsto	OW	Mo	onmo	uth	Usk	& Ra	glan	TOTAL
Maximum Capacity during School Holidays		46			124		48		34			40			298	
Weekly Attendance/ Length of Stay																
		PT	AH			AH	FT		AH	FT	PT	AH	FT	PT	AH	TOTAL
Summer Holiday	6	24	12	23	57	12	2	32	2	3	22	2	25	15	4	237
October Half Term	5	16	6	32	60	5	2	34	2	3	16	2	25	16	4	224
Christmas Holiday	5	11	5	20	36	4	2	34	1		7		25	15	4	169
February Half Term	6	15	6	32	60	5	2	35	1	2	20	2	25	16	4	269
Easter Holiday	5	18	5	30	46	5	2	35	1		21	2	25	17	4	216
May Half Term	5	14	6	29	43	5	2	34	1	3	19	3	25	14	4	207

#### **Childcare Places – Vacancies - Term Time & School Holidays**

Services		Area										
	Abergavenny	Caldicot	Chepstow	Monmouth	Usk & Raglan	TOTAL						
Full Day Care	7	24	16	4	12	63						
Half Day Care (am)		15	1	2	22	40						
Half Day Care (pm)	2	11	10	2	25	50						
Before School	4	31	5	4	23	67						
After School	6	18	5	6	32	67						
Wrap Around		5		4	33	42						
Holiday Provision (am)		7	3	4	59	73						
Holiday Provision (pm)	0	7	3	4	59	73						
Other		2										

#### Childcare Places – Waiting Lists (Term Time) – Geographical Distribution

Services			А	rea		
	Abergavenny	Caldicot	Chepstow	Monmouth	Usk & Raglan	TOTAL
Spring Term						
Full Day Care						
Half Day Care (am)						
Half Day Care (pm)						
Before School						
After School						
Wrap Around						
Other						
Summer Term						
Full Day Care		2	2		5	9
Half Day Care (am)		1				1
Half Day Care (pm)		1				1
Before School		1				1
After School		1				1
Wrap Around		1				1
Other						
Autumn Term			_			
Full Day Care			4	2	5	11
Half Day Care (am)						
Half Day Care (pm)						
Before School						
After School						
Wrap Around						
Other						

#### Childcare Places – Waiting Lists (School Holidays) – Geographical Distribution

Services	Area									
	Abergavenny	Caldicot	Chepstow	Monmouth	Usk & Raglan	TOTAL				
Spring Term										
Full Day Care										
Half Day Care (am)										
Half Day Care (pm)										
Before School										
After School										
Wrap Around										
Other										
		Summer H	Holiday							
Full Day Care		1	1		5	7				
Half Day Care (am)										
Half Day Care (pm)										
Before School										
After School										
Wrap Around										
Other										
Full Day Care										
Half Day Care (am)										
Half Day Care (pm)										
Before School										
After School										
Wrap Around										
Other										

#### Age Range Accommodated and Geographical Distribution

Age Ranges		Total Number of Childminders per Area									
	Abergavenny	Caldicot	Chepstow	Monmouth	Usk & Raglan	TOTAL					
Under 12 months	3	4	2	1		10					
12-18 months	4	7	4	1	1	17					
19-23 months	2	6	3	1	2	14					
2 years	7	11	6	7	3	34					
3 years	8	11	4	6	3	32					
4 years	3	19	4	6	4	36					
5-7 years	6	22	7	6	3	44					
8-11 years	9	16	4	2	3	34					
12-14 years		1				1					
15-17 years											

#### **Geographical Distribution of Users per Age Range - Term Time**

Age Ranges	Number of Children Cared for by Childminders per Area									
<u> </u>	Abergavenny	Caldicot	Chepstow	Monmouth	Úsk & Raglan	TOTAL				
Under 12 months	3	4	2	1		10				
12-18 months	4	7	4	1	1	17				
19-23 months	2	6	6	1	5	20				
2 years	7	12	8	7	7	41				
3 years	11	13	10	7	8	49				
4 years	5	24	9	6	4	48				
5-7 years	8	45	11	11	3	78				
8-11 years	10	50	4	2	5	71				
12-14 years		1				1				
15-17 years										
TOTAL	50	162	54	36	33	335				

#### Annex 1 Childminder

#### Geographical Distribution of Users per Age Range - School Holidays

Age Ranges	Number of Children Cared for by Childminders per Area									
	Abergavenny	Caldicot	Chepstow	Monmouth	Úsk & Raglan	TOTAL				
Under 12 months	3	1	2	1		7				
12-18 months	3	2	3	1		9				
19-23 months	1	5	8	1		15				
2 years	4	6	6	3		19				
3 years	8	7	3	8	1	27				
4 years	4	12	3	5	1	25				
5-7 years	6	23	3	8	3	43				
8-11 years	8	17	1	1	2	29				
12-14 years	1	1				2				
15-17 years										
TOTAL	38	74	29	28	7	176				

#### **Range of Opening Hours - Term Time**

	Length of	Sessions	Abergavenny	Caldicot	Chepstow	Monmouth	Usk & Raglan	TOTAL
	Start	Finish					_	
Monday	7:00	18:00		9	4	2	1	16
-	8:00	18:00	5	5	2	2	3	17
	15:00	17:30	2	2		1		5
	7:00	9:00		2				2
	6:00	22:00		1				1
Tuesday	7:00	18:00	1	9	4	3	1	18
	8:00	18:00	4	7	3	2	3	19
	15:00	17:30	2	2				4
	7:00	9:00		2				2
	6:00	22:00		1				1
Wednesday	7:00	18:00	1	9	5	3	1	19
	8:00	18:00	5	6	2	2	3	18
	15:00	17:30	2	2				4
	7:00	9:00		1				1
	6:00	22:00		1				1
Thursday	7:00	18:00		9	5	3	1	18
	8:00	18:00	6	6	2	2	3	19
	15:00	17:30	2	2	1			5
	7:00	9:00		2				2
	6:00	22:00		1				1
Friday	7:00	18:00	1	9	4	2		16
	8:00	18:00	5	5	1	2	2	15
	15:00	17:30	2	2	1			5
	7:00	9:00		2				2
	6:00	22:00		1				1

#### Range of Opening Hours/ Number of Weeks and Days of Operation (School Holidays) - Geographical Distribution

Summer Holidays		Abergavenny	Caldicot	Chepstow	Monmouth	Usk & Raglan	TOTAL
Number of Weeks	3		1				1
Number of Weeks	4		1 1	1	1	1	4
	5	3	2	1	1	1	8
	6	3	<u></u>	1	1	1	<u>5</u> 
Days per Week	Monday	6	13	4	6	3	32
	Tuesday	6	14	6	5	3	34
	Wednesday	7	15	6	6	3	37
	Thursday	6	14	4	5	3	32
	Friday	6	11	4	3	3	27
	Saturday		1				1
	Sunday		1				1
Hours per Day	7:30 – 18:00	1	8	3	3	1	16
	8:00 – 18:00	3	5	2	2	2	14
	8:30 – 18:00	1					1
	9:00 – 14:00	1					1
	6:00 – 22:00		1				1
Oct Half Term		Abergavenny	Caldicot	Chepstow	Monmouth	Usk & Raglan	TOTAL
Number of Weeks	1	5	4	2	2	3	16
Days per Week	Monday	6	12	3	6	3	30
	Tuesday	6	15	5	5	3	34
	Wednesday	6	15	5	6	3	35
	Thursday	6	14	3	5	3	31
	Friday	6	11	3	3	2	25
	Saturday		1				1
	Sunday		1				1
Hours per Day	8:00 – 18:00	3	3	3	3	1	13

	8:30 – 18:00	1 1	4	2	2	2	11
	7:30 – 18:00	1					1
	6:00 - 22:00		1				1
Christmas Holidays		Abergavenny	Caldicot	Chepstow	Monmouth	Usk & Raglan	TOTAL
Number of Weeks	1	4	2	1	2	2	11
	2	1		1		1	3
Days per Week	Monday	6	9	2	3	3	23
	Tuesday	6	9	4	2	3	24
	Wednesday	6	9	4	3	3	25
	Thursday	5	9	3	2	3	22
	Friday	5	9	3		2	19
	Saturday	1	1				2
	Sunday		1				1
Hours per Day	7:30 – 18:00	1	5	3	3	1	13
	8:00 – 18:00	3	4	2	2	2	13
	8:30 – 18:00	1					1
	6:00 – 22:00		1				1
Feb Half Term		Abergavenny	Caldicot	Chepstow	Monmouth	Usk & Raglan	TOTAL
Number of Weeks	1	5	5	3	2	3	18
Days per Week	Monday	6	13	4	6	3	32
	Tuesday	6	14	6	5	3	34
	Wednesday	6	15	6	6	3	36
	Thursday	6	15	4	5	3	33
	Friday	6	12	4	3	2	27
	Saturday		1				1
	Sunday		1				1
Hours per Day	7:30 – 18:00	1	8	3	3	1	16
	8:00 – 18:00	3	4	2	2	2	13
	8:30 – 18:00	1					1

	6:00 – 22:00		1				1
Easter Holidays		Abergavenny	Caldicot	Chepstow	Monmouth	Usk & Raglan	TOTAL
Number of Weeks	1		2	1	1		4
	2	5	3	2	1	3	14
Days per Week	Monday	5	12	3	5		25
	Tuesday	5	13	6	5		29
	Wednesday	6	14	6	6		32
	Thursday	6	14	4	5		29
	Friday	6	12	3	3		24
	Saturday		1				1
	Sunday		1				1
Hours per Day	7:30 – 18:00		8	3	3	1	15
	8:00 – 18:00	4	4	2	2	2	14
	8:30 - 18:00	1					1
	6:00 – 22:00		1				1
May Half Term		Abergavenny	Caldicot	Chepstow	Monmouth	Usk & Raglan	TOTAL
Number of Weeks	1	5	5	4	2	3	19
Days per Week	Monday	5	13	3	5	3	29
	Tuesday	6	14	5	6	3	34
	Wednesday	6	15	5	5	3	34
	Thursday	6	15	4	3	3	31
	Friday	6	12	3	3	2	26
	Saturday		1				1
	Sunday		1				1
Hours per Day	7:30 – 18:00		8	3	3	1	15
	8:00 – 18:00	4	4	2	2	2	14
	8:30 – 18:00	1					1
	6:00 – 22:00		1				1

#### Annex 1 Childminder

#### **Childcare Operating Outside of Normal Working Hours**

Provision of Care			Number of Ch	nildminders					
	Abergavenny	Caldicot	Chepstow	Monmouth	Usk & Raglan	TOTAL			
Term Time									
Childcare before 8am	1	10	5	5	1	22			
Childcare after 6pm		5	2	2		9			
Overnight Care						0			
Weekend Care		1				1			
		Scho	ool Holidays						
Childcare before 8am	1	8	4	3	1	17			
Childcare after 6pm		4		1		5			
Overnight Care						0			
Weekend Care		1				1			

#### Range of Childcare Costs per session

Range of Costs per			Number of	Childminders		
Service Provided	Abergavenny	Caldicot	Chepstow	Monmouth	Usk & Raglan	TOTAL
Full Day Care					<u> </u>	
£3.00		1		5	1	7
£3.33			1			1
£3.50		2				2
£4.00		2				2
£4.50		3	1			4
£4.75	1					1
£5.00	4	1	2			7
£30.00		1				1
£35.00		1				1
£36.00		2				2
£40.00		3	1	1	3	8
£42.50			1			1
£44.00		2				2
£45.00	2	1	1			4
Half Day Care am						
£3.00		1			1	2
£4.00		2	1	2		5
£4.40		3				3
£4.50		1	1			2
£5.00	4	1	2			7
£5.50	1					1
£15.00		1				1
£16.00		1				1
£20.00		2				2
£22.00		1			1	2
£22.50	1		2			3

Range of Costs per			Number of	Childminders		
Service Provided	Abergavenny	Caldicot	Chepstow	Monmouth	Usk & Raglan	TOTAL
Half Day Care pm					<u> </u>	
£3.00		1			1	2
£3.50		1				1
£4.00		2	1	2		5
£4.40		1				1
£4.50		3	1			4
£5.00	3	1	2			6
£5.50	1					1
£6.00	1					1
£15.00		1				1
£20.00		2				2
£22.00		2			1	3
£22.50	1		2			3
£24.00				1		1
Before School						
£3.00		1				1
£3.33		1				1
£3.50		1				1
£4.00		1	2	2	1	6
£4.50		2	1			3
£5.00	1	6	2		2	11
£5.50	1	1				2
£6.00	1		1	1		3
£8:00				1		1
£9.00		1	1			2
£10.00		1				1
After School						
£3.00		1				1
£3.33		1				1

Range of Costs per			Number of	Childminders		
Service Provided	Abergavenny	Caldicot	Chepstow	Monmouth	Usk & Raglan	TOTAL
£3.50		1				1
£4.00		1	2	2	1	6
£4.50		2	1			3
£5.00	1	2	2		1	6
£5.50	1					1
£6.00	3		1			4
£10.00		5		1		6
£11.25			1			1
£13.50		1				1
£14.00		2				2
£15.00	2				1	3
£20.00		1				1
Wrap Around						
£3.00		1				1
£3.33		1				1
£3.50		1				1
£4.00		2	1	2	1	6
£4.50		1				1
£4.75	1					1
£5.00	1	1	3		1	6
£6.00	1					1
£15.00		1				1
£20.00					1	1
£40.00		2				2
Holiday provision						
£3.00		1			1	2
£3.50		1				1
£4.00		1	2	2		5
£4.40		1				1

Range of Costs per			Number of	Childminders		
Service Provided	Abergavenny	Caldicot	Chepstow	Monmouth	Usk & Raglan	TOTAL
£4.50		3	1			4
£5.00	2		2			4
£5.50	1					1
£10.00		1				1
£16.00		1				1
£20.00		1				1
£22.00		2				2
£22.50	1		1			2
£25.00		1				1
Other						
£3.50		1				1
£4.00		1	1			2
£4.50		2				2
£5.00					2	2

#### Additional Costs to the Service User (Number of Childminders) and Geographical Distribution

Additional Charges	Abergavenny	Caldicot	Chepstow	Monmouth	Usk & Raglan	TOTAL
Nappies Charged	1					1
Nappies Provided	1	4			2	7
Transport Charged	1					1
Transport Provided	1	4			2	7
Meals Charged	1					1
Meals Provided	1	4			2	7
Snacks Charged	1					1
Snacks Provided		4			2	6
Other						

#### Annex 1 Childminder

#### **Sibling Discounts and Geographical Distribution**

Range of Discounts		Number of Childminders										
Applied	Abergavenny	Caldicot	Chepstow	Monmouth	Usk & Raglan	TOTAL						
50% off 2 <sup>nd</sup> Sibling	1	1				2						
2 for £25		1				1						
3% off 2 <sup>nd</sup> Sibling		1				1						
10% off 2 <sup>nd</sup> Sibling		1	3			4						
5% off 2 <sup>nd</sup> Sibling		1				1						
£0.50 off per hour		1				1						
£1.00 off per hour				1		1						
£5 off per day		1				1						
£10 off per day	1					1						

#### Number of Children with Special Educational Needs or Disability Cared for by Childminders – Geographical Distribution

	Total Number of Children with Special Educational Needs or Disability										
Abergavenny	Abergavenny Caldicot Chepstow Monmouth Usk & Raglan TOTAL										
2	2 5 3 1 1 12										

### Number of children with statements or awaiting formal assessment who have Special Educational Needs or Disability – Geographical Distribution

	Abergavenny	Caldicot	Chepstow	Monmouth	Usk & Raglan	TOTAL
Speech, language and communication difficulties	2	3	3	1	1	10
Specific learning (e.g. dyslexia, ADHD, Dyspraxia)		1				1
Hearing difficulties		1				0
Learning difficulties (e.g. global development delay etc)		1			1	2
Visual difficulties						0
Emotional and behavioural difficulties					1	1
Physical						0
Medical condition (specify)		2 Asthma & Eczema				2

There were no children recorded as being in funded or part time education with Special Educational Needs or Disability

This page is intentionally left blank

#### Annex 2 Full Day Care

#### **Summary of Provision**

Services Provided		Language of Provision										
	Welsh	Welsh & English	English & some bilingual elements	English	Other	TOTAL						
Total Full Day Care (Registered)			23			23						
Full Day Nursery			20			20						
Half Day Nursery (am)			13			13						
Half Day Nursery (pm)			12			12						
Playgroup/Cylch Meithrin (am)			3			3						
Playgroup/Cylch Meithrin (pm)			2			2						
Before School			3			3						
After School			2			2						
Wrap Around			14			14						
Lunch			12			12						
Holiday Provision			12			12						
Crèche			1			1						
Other												

## Annex 2 Full Day Care Childcare Types and Services - Geographical Distribution

Childcare Type	Area of Provision										
and Services	Abergavenny	Monmouth	Caldicot	Chepstow	Usk & Raglan	TOTAL					
Total Full Day	5	5	6	3	4	23					
Care (Registered)											
Full Day Nursery	5	3	5	3	4	20					
Half Day	2	3	3	2	3	13					
Nursery(am)											
Half Day	2	2	3	2	3	12					
Nursery(pm)											
Playgroup/Cylch		2	1			3					
Meithrin (am)											
Playgroup/Cylch		1	1			2					
Meithrin (pm)											
Before School	1	1	1			3					
After School	1	1				2					
Wrap Around	2	2	6	2	2	14					
Lunch	1	4	5	1	1	12					
Holiday Provision	3	3	3	2	1	12					
Crèche		1				1					
Other											

#### **Childcare Places – Capacity and Attendance– Geographical Distribution (Term Time)**

Services			Area of F	Provision		
	Abergavenny	Monmouth	Caldicot	Chepstow	Usk & Raglan	TOTAL
Maximum Capacity						
Full Day Nursery	163	153	174	195	232	917
Half Day Nursery(am)	59	105	53	147	202	566
Half Day Nursery(pm)	59	86	53	147	176	521
Before School	32	42	19	-	-	93
After School	32	42	-	-	-	74
Playgroup/Cylch Meithrin (am)	-	48	19	-	-	67
Playgroup/Cylch Meithrin (am)	-	24	19	-	-	43
Wrap Around	51	86	174	147	176	634
Lunch	19	130	100	58	26	333
Crèche	-	42	-	-	-	42
Other	-	-	-	-	-	-

#### Weekly Attendance/ Length of Stay

	FT	PT	AH	FT	PT	AH	FT	PT	AH	FT	PT	AH	FT	PT	AH	TOTAL
Full Day Nursery	148	-	4	2	39	-	7	70	-	34	122	4	7	141	ı	578
Half Day Nursery (am)	-	16	-	-	21	-		25	5	9	ı	-	1	33	ı	110
Half Day Nursery(pm)	-	4	-	5	5	-	1	8	1	13	ı	-	ı	28	ı	65
Before School	-	-	-	4	-	-	2	14	1	ı	ı	-	ı	ı	ı	21
After School	-	-	-	-	-	-		4	-	ı	ı	-	ı	ı	ı	4
Playgroup/Cylch Meithrin (am)	-	-	-	-	44	9		25	-	ı	ı	-	ı	ı	ı	78
Playgroup/Cylch Meithrin (pm)	-	-	-	5	32	2		14	-	-	-	-	-	-	-	53
Wrap Around	-	-	-	-	-		2	42	7	•	ı	-	•	1	ı	51
Lunch	-	-	-	5	45	1	13	50	2	ı	ı	-	ı	16	ı	132
Crèche	-	-	-	-	-	-	-	-	-	-	ı	-	ı	ı	ı	-
Other	-	-		-	-	-		-	-	-	-	-	-	-	-	-

#### Childcare Places – Capacity and Attendance – Geographical Distribution (School Holidays)

								Area	of Prov	ision						
	Ab	ergave	enny	M	lonmou	ıth	(	Caldico	ot	С	hepsto	w	Usł	« & Rag	glan	TOTAL
Maximum Capacity during School Holidays	112		61			72		48		110			403			
Weekly Attendance/ Length of Stay																
	FT	PT	АН	FT	PT	AH	FT	PT	AH	FT	PT	AH	FT	PT	AH	TOTAL
Summer Holiday	8	88	2	-	11	-	5	67	-	-	-	-	-	-	42	223
October Half Term	7	75	2	-	-	-	4	46	-	-	-	-	-	-	71	205
Christmas Holiday	7	78	2	-	-	-	4	46	-	-	-	-	-	-	29	166
February Half Term	8	84	2	-	-	-	4	57	-	-	-	-	-	-	57	212
Easter Holiday	10	89	2	-	-	-	4	55	-	-	-	-	-	-	101	261
May Half Term	10	89	2	-	-	-	4	65	-	-	-	-	-	-	28	198

#### Childcare Places – Vacancies (Term Time & School Holidays) – Geographical Distribution

Services			Area of	Provision		
	Abergavenny	Monmouth	Caldicot	Chepstow	Usk & Raglan	TOTAL
Full Day Nursery	74	99	173	4	25	375
Half Day Nursery(am)	-	100	-	184	79	363
Half Day Nursery(pm)	-	123	20	258	43	444
Before School	-	-	98	-	-	98
After School	-	-	26	-	-	26
Playgroup/Cylch Meithrin (am)	-	-	21	-	-	21
Playgroup/Cylch Meithrin (pm)	-	23	27	-	-	50
Wrap Around	-	-	44	-	-	44
Lunch	-	-	-	-	55	55
Crèche	-	-	-	-	-	0
Holiday Provision (am)	-	-	-	-	-	0
Holiday Provision (pm)	-	-	-	-	-	0
Other	-	-	-	-	-	0

#### Childcare Places – Waiting Lists (Term Time) – Geographical Distribution

Services			Area of	Provision		
	Abergavenny	Monmouth	Caldicot	Chepstow	Usk & Raglan	TOTAL
Full Day Nursery	11	-	21	-	11	43
Half Day Nursery(am)	-	-	16	-	-	16
Half Day Nursery(am)	-	-	16	-	-	16
Before School	-	-	-	-	-	0
After School	-	-	-	-	-	0
Playgroup/Cylch Meithrin (am)	-	9	8	-	-	17
Playgroup/Cylch Meithrin (pm)	-	-	8	-	-	8
Wrap Around	-	-	-	-	-	0
Lunch	-	-	-	-	-	0
Crèche	-	-	-	-	-	0

# Page 132

#### Childcare Places – Waiting Lists (School Holidays) – Geographical Distribution

Services	Summer Holiday	October Half Term	Christmas Holiday	February Half Term	Easter Holiday	May Half Term
Abergavenny						
Full Day Care						
Half Day Care (am)						
Half Day Care (pm)						
Monmouth						
Full Day Care						
Half Day Care (am)						
0Half Day Care (pm)						
Caldicot						
Full Day Care	3					
Half Day Care (am)	3					
Half Day Care (pm)	2					
Chepstow						
Full Day Care						
Half Day Care (am)						
Half Day Care (pm)						
Usk & Raglan						
Full Day Care						
Half Day Care (am)						
Half Day Care (pm)						

#### Age Range Accommodated and Geographical Distribution

Age Ranges	Total Number of Full Day Nurseries per Area								
	Abergavenny	Monmouth	Caldicot	Chepstow	Usk & Raglan	TOTAL			
Under 12 months	5	2	1	3	1	12			
12-18 months	5	2	2	3	1	13			
19-23 months	5	2	2	3	1	13			
2 years	5	5	5	3	4	22			
3 years	5	5	5	3	4	22			
4 years	5	5	6	3	4	23			
5-7 years	2	4	5		1	12			
8-11		1	1		1	3			
12-14									
15-17									

#### **Geographical Distribution of Users per Age Range - Term Time**

Age Ranges	Number of Children Cared for by Full Day Nurseries per Area								
	Abergavenny	Monmouth	Caldicot	Chepstow	Usk & Raglan	TOTAL			
Under 12 months	11	2	7	12	4	36			
12-18 months	31	11	11	14	7	74			
19-23 months	30	4	27	29	21	111			
2 years	64	35	59	45	42	245			
3 years	56	67	71	31	42	267			
4 years	24	50	42	52	33	201			
5-7 years	3	7	16		42	68			
8-11		2	7			9			
12-14									
15-17									
TOTAL	219	178	240	183	191	1011			

#### Annex 2 Full Day Care

#### Geographical Distribution of Users per Age Range - School Holidays

Age Ranges	Number of Children Cared for by Full Day Nurseries per Area							
	Abergavenny	Monmouth	Caldicot	Chepstow	Usk & Raglan	TOTAL		
Under 12 months	2	-	7	2	-	11		
12-18 months	3	-	11	12	-	26		
19-23 months	-	-	23	24	-	47		
2 years	4	-	40	28	-	72		
3 years	6	-	19	14	-	39		
4 years	4	3	9	22	-	38		
5-7 years	-	7	27	-	20	54		
8-11	-	3	9	-	3	15		
12-14	-	-	-	-	-	-		
15-17	-	-	-	-	-	-		
TOTAL	19	13	145	102	23	302		

#### Annex 2 Full Day Care

#### Range of Opening Hours - Term Time - Geographical Distribution

	Length of Sessions		Monday	Tuesday	Wednesday	Thursday	Friday	Saturday	Sunday
	Start	Finish	-	-			-		-
	08:00	17:30	2	1	1	1	1		
	08:00	18:00	2	2	2	2	2		
ک	08:00	-	1	1	1	1	1		
lua eu	08:00	12:30	1						
Abergavenny	08:00	13:00	1						
erg	09:00	13:00	1	1	1	1	1		
Ab(	09:00	15:00	1						
	13:00	17:30	1						
	13:00	18:00	1	1	1	1	1		
	07:30	-	1	1	1	1	1		
	08:00	18:00	1	1	1	1	1		
	08:00	13:00	1	1	1	1	1		
_	08:30	13:00	1	1	1	1	1		
<del> </del>	09:00	11:00	1	1	1	1	1		
l E	09:00	12:00	1	1	1	1	1		
Monmouth	09:15	13:10	1	1	1	1	1		
≥	12:00	15:00	1	1					
	13:00	17:30	1	1	1	1	1		
	13:00	18:00	1	1	1	1	1		
	11:15	15:10			1				

Page 136

Annex 2	Full Day Care							
	07:30	13:00	1	1	1	1	1	
	07:30	18:30	1	1	1	1	1	
	08:00	09:15	1	1	1	1	1	
	08:00	13:00	2	2	2	2	2	
	08:00	17:30	2	2	2	2	2	
	08:15	09:00		1	1	1		
±	09:00	11:30	1	1	1	1	1	
Caldicot	09:00	13:00	1	1	1	1	1	
alc	09:00	17:30	1	1	1	1	1	
0	09:15	11:45	1	1	1	1	1	
	11:30	12:30	1	1	1	1	1	
	11:45	12:45	1	1	1	1	1	
	12:30	15:00		1	1	1		
	12:45	15:15	1	1	1	1	1	
	13:00	17:30	2	2	2	2	2	
	13:00	18:30	1	1	1	1	1	
	07:00	13:00	1	1	1	1	1	
<b>&gt;</b>	07:30	08:00	1	1	1	1	1	
Chepstow	07:30	13:00	1	1	1	1	1	
eb	07:30	18:00	1	1	1	1	1	
ပ်	08:00	13:00	1	1	1	1	1	
	13:00	18:00	3	3	3	3	3	
	08:00	08:30	1	1	1	1	1	
	08:00	08:50	1	1	1	1	1	
	08:30	12:30	1	1	1	1	1	
_	08:30	13:30	1	1	1	1	1	
Raglan	08:30	17:50	1	1	1	1	1	
Saç	08:50	12:45	1	1	1	1	1	
∞ ∞	09:15	12:15	1	1	1	1	1	
Usk	09:15	13:15	1	1	1	1	1	
Ϊ	12:45	13:00	1	1	1	1	1	
	13:00	15:10	1	1	1	1	1	
	13:30	17:50	1	1	1	1	1	
	17:50	18:00	1	1	1	1	1	

#### Range of Opening Hours - School Holidays - Geographical Distribution

	Length of Sessions		Summer	October Half	Christmas	February Half	Easter	May Half Term
	Start	Finish	Holidays	Term	Holidays	Term	Holidays	
	08:00	12:30						1
ur	08:00	17:30	1	1	1	1	1	2
\ e	08:00	18:00	2	2	1	2	2	2
Abergavenny	08:00	13:00	1	1	1	1		1
) Ser	09:00	13:00	1	1	1	1		1
₹	13:00	17:30						1
Ę	07:30	-	1	1	1	1	1	1
) tr	08:00	13:00	1	1	1	1	1	1
Ĕ	08:00	18:00	1	1	1	1	1	1
Monmouth	13:00	18:00	1	1	1	1	1	1
75	08:00	13:00	2	2	2	2	2	2
Caldicot	08:00	17:30	2	2	2	2	2	2
<u>a</u>	09:00	17:30	1	1	1	1	1	1
O	13:00	17:30	1	1	1	1	1	1
	07:30	08:00	1	1	1	1	1	1
Chepstow	07:30	13:00	1	1	1	1	1	1
bst	07:30	18:00	1	1	1	1	1	1
he	08:00	13:00	2	2	2	2	2	2
0	13:00	18:00	2	2	2	2	2	2
	08:00	08:30	1	1	1	1	1	1
3 <del> </del> 8	08:30	17:30	1	1	1	1	1	1
Usk & Raglan	17:30	18:00	1	1	1	1	1	1

#### Annex 2 Full Day Care

#### **Number of Weeks Open**

	Number of	Summer	October Half	Christmas	February Half	Easter	May Half
	Weeks Open	Holidays	Term	Holidays	Term	Holidays	Term
Abergavenny	12	6	1	1	1	2	1
Monmouth	12	6	1	1	1	2	1
Caldicot	12	6	1	1	1	2	1
Chepstow	12	6	1	1	1	2	1
Usk & Raglan	12	6	1	1	1	2	1

#### **Days of Operation**

	Days Open	Summer	October Half	Christmas	February Half	Easter	May Half
		Holidays	Term	Holidays	Term	Holidays	Term
<u>&gt;</u>	Monday	4	4	3	4	4	3
an E	Tuesday	4	4	3	4	4	4
ave	Wednesday	4	4	3	4	4	4
Abergavenny	Thursday	4	4	3	4	4	4
Ap	Friday	4	3	3	4	4	4
	Monday	2	2	2	2	2	2
<b>₽</b>	Tuesday	2	2	2	2	2	2
non	Wednesday	2	2	2	2	2	2
Monmouth	Thursday	2	2	2	2	2	2
β	Friday	2	2	2	2	2	2
	Monday	2	2	2	2	2	2
	Tuesday	2	2	2	2	2	2
Caldicot	Wednesday	2	2	2	2	2	2
ij	Thursday	2	2	2	2	2	2
Ca	Friday	2	2	2	2	2	2

Annex 2 Full Day Care

	Monday	3	3	3	3	3	2
<b>&gt;</b>	Tuesday	3	3	3	3	3	3
hepsto	Wednesday	3	3	3	3	3	3
eb	Thursday	3	3	3	3	3	3
당	Friday	3	3	3	3	3	3
	Monday	1	1	1	1	1	1
	Tuesday	1	1	1	1	1	1
.x ⊆	Wednesday	1	1	1	1	1	1
Jsk & Raglan	Thursday	1	1	1	1	1	1
Us Ra	Friday	1	1	1	1	1	1

#### **Childcare Operating Outside of Normal Working Hours – Geographical Distribution**

Provision of Care			Number of Full	Day Nurseries		
Term Time	Abergavenny	Monmouth	Caldicot	Chepstow	Usk & Raglan	TOTAL
Childcare before 8am	1	1	1	0	0	3
Childcare after 6pm	0	0	1	0	0	1
Overnight Care	0	0	0	0	0	0
Weekend Care	0	0	0	0	0	0
School Holidays	Abergavenny	Monmouth	Caldicot	Chepstow	Usk & Raglan	TOTAL
Childcare before 8am	1	1	0	0	0	2
Childcare after 6pm	1	0	0	0	0	1
Overnight Care	0	0	0	0	0	0
Weekend Care	0	0	0	0	0	0

# Range of Childcare Costs per Session - Geographical Distribution

Provision of Care		Nun	nber of Out of So	chool Care Provid	ers	
	Abergavenny	Monmouth	Caldicot	Chepstow	Usk & Raglan	TOTAL
Full Day Care Nursery						
3.00			1			1
3.16					1	1
3.60	1					1
3.75					1	1
4.20	1					1
21.50			1			1
32.50			1			1
33.00	1					1
35.00				1		1
36.00		1				1
37.00	1					1
38.50	1					1
42.00			1			1
42.50			1			1
44.00				2		2
47.25		1				1
Half Day Nursery AM						
2.80			1			1
3.25					1	1
3.75					1	1
4.60				1		1
4.80	1					1
5.25	1					1
8.50			2			2
9.00					1	1
16.50	1					1
18.50	1					1
22.00				2		2

Page 141

Annex 2 Full Day Care						
22.50			1			1
23.50	1					1
23.60		1				1
24.00		1				1
25.00					1	1
26.00			1			1
Half Day Nursery PM						
2.80			1			1
3.25					1	1
4.20				1		1
4.67					1	1
4.80	1					1
5.00	1					1
8.50			2			2
16.50	1					1
18.50	1					1
22.00				2		2
22.50			1			1
23.50	1					1
23.60		1				1
24.00			1			1
25.00					1	1
Before School						
2.75			1			1
3.30	1					1
3.50			1			1
4.00					1	1
6.00			1			1
6.75		1				1
After School						
4.80	1					1
8.50			1			1
12.00			1			1
13.50		1				1

Playgroup/Cylch Meithrin AM						
2.83		1				1
3.00		1				1
3.30			1			1
8.50			1			1
Playgroup/Cylch Meithrin PM						
2.83		1				1
3.00			1			1
8.50			1			1
Wrap Around						
2.50			1			1
2.60				1		1
3.21			1			1
3.50					1	1
5.00		1				1
Holiday Provision AM						
12.00			1			1
Holiday Provision PM						
12.00			1			1
Other/Lunch						
1.00		1				1
2.00		1				1
2.50					1	1
3.00					1	1
3.50			2		1	3
4.20	1					1
4.25			1			1
4.50			1			1
30.00	1					1

#### Additional Costs to the Service User (Number of Full Day Nurseries) and Geographical Distribution

Costs Charged	Nappies	Transport	Meals	Snacks	Other
Abergavenny					
Monmouth	1	1	1	1	1
Caldicot					
Chepstow					
Usk & Raglan			1	1	
TOTAL	1	1	2	2	1

#### **Sibling Discounts and Geographical Distribution**

Range of			Number of Full	Day Nursery		
Discounts Applied	Abergavenny	Monmouth	Caldicot	Chepstow	Usk & Raglan	TOTAL
5% discount for 2 <sup>nd</sup> child	1	1	1			3
10% discount for siblings			1		1	2
10% discount for 2 <sup>nd</sup> child	1					1
10% discount for 3 <sup>rd</sup> child		1				1
£1.50 less per additional child			1			1
25p discount per additional child		1				1
3 <sup>rd</sup> child doesn't pay top up fee		1				1

# Number of Children with Special Educational Needs or Disability – Geographical Distribution

	Tot	tal Number of Cl	nildren with Spe	cial Educational	Needs or Disabil	ity
	Abergavenny	Monmouth	Caldicot	Chepstow	Usk & Raglan	TOTAL
Number of children with	3	4	11	7	7	32
statements or awaiting formal						
assessment who have SEN						
or Disability						
Speech, language and			2	2	2	6
communication difficulties						
Specific learning (e.g.			1	1		2
dyslexia, ADHD, Dyspraxia)						
Hearing difficulties		1	1	1	1	4
Lagraina difficulties (s. s.		4	0	4	4	
Learning difficulties (e.g.		1	2	1	1	5
global development delay						
etc) Visual difficulties				1		1
visual difficulties				'		ı
Emotional and behavioural		2		2		4
difficulties						
Physical		1	1	1		3
Medical condition – Reflex		1				1
Anoxic Seizure						
Medical condition – autistic		1				1
spectrum disorder						
Medical condition – chronic			1			1
kidney disease						
Medical condition – heart					1	1
murmur						
Other (specify)						

#### Annex 2 Full Day Care

# Number of Children in Funded or Part Time Education with Special Educational Needs or Disability

	Tot	tal Number of Cl	nildren with Spe	cial Educational	Needs or Disabi	lity
	Abergavenny	Monmouth	Caldicot	Chepstow	Usk & Raglan	TOTAL
Number of children in funded or part time education with SEN or Disability	3	2	5	1	3	14
Early Years Action		1	2		2	5
Early Years Action Plus		1	1		1	3
Statement of Special Educational Needs				1		1

This page is intentionally left blank

#### **Summary of Provision**

Childcare Type			Language o	f Provision		
	Welsh	Welsh & English	English & some bilingual elements	English	Other	TOTAL
Total Sessional Day Care (Registered)	1		17			18
TOTAL	1		17			18

# **Childcare Types and Services - Geographical Distribution**

Childcare Type and			Area of	Provision		
Services	Abergavenny	Monmouth	Caldicot	Chepstow	Usk & Raglan	TOTAL
Total Sessional Day Care	7	3	3	5		18
Services						
Morning Playgroup/ Cylch Meithrin	7	2	3	5		17
Afternoon Playgroup/ Cylch Meithrin	5	1	1			7
Lunch	2	1				3
Wrap Around	1					1
Holiday Care		1	1	1		3

#### **Childcare Places – Capacity and Attendance – Term Time**

								A	rea o	f Prov	<u>/isio</u> n					
	Abe	rgave	nny	Mo	onmo	uth	С	aldic	ot	Cr	nepst	OW	Usk	& Ra	glan	TOTAL
			•			Max	imum	Сар	acity							
Morning Playgroup/ Cylch Meithrin		164			60			52			105					381
Afternoon Playgroup/ Cylch Meithrin		68			12			40								120
Wrap Around		26														26
Lunch		37			24											61
Other																
	FT	PT	АН	FT	/eekly	Atte	ndand	ce/ Le	ength AH	of Sta	ay PT	АН	FT	PT	АН	TOTAL
Morning Playgroup/ Cylch Meithrin	78	105	1	18	18		12	15		29	77					353
Afternoon Playgroup/ Cylch Meithrin	30	20	1	11	11		17									90
Wrap Around	1															1
Lunch	4	27		6	6											43
Other																

#### **Childcare Places – Capacity and Attendance – School Holidays**

								Area c	of Provi	sion						
	Ab	ergave	nny	M	onmou	ıth	Caldicot		Chepstow		Usl	κ & Rag	glan	TOTAL		
Maximum Capacity of Childcare during School Holidays	<b>y</b> - ,		12		20		12					44				
					Weekly	/ Atten	dance/	Lengtl	h of Sta	ау						
	FT	PT	AH	FT	PT	AH	FT	PT	AH	FT	PT	AH	FT	PT	АН	TOTAL
Summer Holiday				23			17			10	4	0				54
October Half Term																
Christmas Holiday																
February Half Term																
Easter Holiday																
May Half Term																

#### **Childcare Places – Vacancies - Term Time & School Holidays**

Services		Area of Provision									
	Abergavenny	Monmouth	Caldicot	Chepstow	Usk & Raglan	TOTAL					
Morning Playgroup/ Cylch Meithrin	63	8	4	55		130					
Afternoon Playgroup/ Cylch Meithrin	62		23			85					
Wrap Around	1					1					
Lunch	16					16					
Other						0					

#### Childcare Places – Waiting Lists (Term Time) – Geographical Distribution

Services			Area of I	Provision		
	Abergavenny	Monmouth	Caldicot	Chepstow	Usk & Raglan	TOTAL
Summer Term						
Morning Playgroup/ Cylch Meithrin	20					20
Afternoon Playgroup/ Cylch Meithrin						
Wraparound						
Lunch						
Autumn Term						
Morning Playgroup/ Cylch Meithrin	31					31
Afternoon Playgroup/ Cylch Meithrin						
Wrap Around						
Lunch						
Spring Term						
Playgroup AM	5					5
Playgroup PM						
Wrap Around		·	_			
Lunch		·				<u>-</u>

#### There are no sessional care providers with waiting lists during the school holidays

#### Age Range Accommodated and Geographical Distribution

Age Ranges		Total Number of Sessional Care Providers per Area									
	Abergavenny	ergavenny Monmouth Caldicot Chepstow Usk & Raglan TOTAL									
2 years	58	25	24	17		124					
3 years	103	12	15	37		167					
4 years	78	9	7	51		145					

# Range of Opening Hours - Term Time - Geographical Distribution

	Length of	Sessions	Monday	Tuesday	Wednesday	Thursday	Friday	Saturday	Sunday
	Start	Finish	-	-		-	-		
	09:00	12:00	1	1	1	1	1		
	09:05	11:35	1	1	1	1	1		
ur	09:15	11:45	3	3	3	3	3		
\ e	09:30	12:00	1	1	1	1	1		
g	11:45	12:30	1	1	1	1	1		
Abergavenny	12:00	12:50	1		1		1		
₹	12:30	15:00	1	1	1	1	1		
	12:45	15:00	1		1	1			
Ę	09:00	11:30	1	1	1	1	1		
Monmouth	09:15	12:30	1	1	1	1	1		
l m	09:30	12:30	1	1	1	1	1		
Mo	12:30	15:00	1	1	1	1	1		
	09:00	11:30	1	1	1	1	1		
Caldicot	09:30	12:00	1	1	1	1	1		
<u> </u>	12:45	14:45	1	1	1	1	1		
Ca	12:45	15:15	1	1	1	1	1		
	13:00	15:30	1	1	1		1		
	09:00	11:30	1	1	1	1			
	09:00	13:00	1	1	1				
8	09:15	12:45	1	1	1	1	1		
pst	09:30	12:00	1	1	1	1			
Chepstow	09:30	12:30	1	1	1	1	1		
O	11:30	13:00	-			1	-		

#### Range of Opening Hours - School Holidays - Geographical Distribution

	Length of S	essions	Summer	October	Christmas	February	Easter	May
	Start	Finish						
Abergavenny								
Monmouth	09:00	11:30	3					
	12:30	15:00	3					
Caldicot	12:45	15:15	2					
Chepstow	09:00	11:30	3					

#### **Number of Weeks Open**

	Number of Weeks Open	Summer Holidays	October Half Term	Christmas Holidays	February Half Term	Easter Holidays	May Half Term
Abergavenny	0	0	0	0	0	0	0
Monmouth	3	3	0	0	0	0	0
Caldicot	2	2	0	0	0	0	0
Chepstow	3	3	0	0	0	0	0

#### **Days of Operation**

	Days Open	Summer Holidays	October Half Term	Christmas Holidays	February Half Term	Easter Holidays	May Half Term
>	Monday						
enr	Tuesday						
Abergavenny	Wednesday						
erg	Thursday						
Ap	Friday						
_	Monday	1					
<del> </del> <u> </u>	Tuesday	1					
l E	Wednesday	1					
Monmouth	Thursday	1					
2	Friday	1					
	Monday	1					
ö	Tuesday	1					
di Gi	Wednesday						
Caldicot	Thursday						
	Friday						
	Monday	1					
Chepstow	Tuesday	1					
psd	Wednesday	1					
he	Thursday	1					
O	Friday	1					

There are no sessional care providers operating outside of normal working hours

# Range of Childcare Costs per Session – Geographical Distribution

Provision of Care		Number of O	ut of School Ca	re Providers	
	Abergavenny	Monmouth	Caldicot	Chepstow	TOTAL
Playgroup AM					
0.41	1				
2.25	1				
2.80	1				
2.85				1	
3.56				1	
7.50				1	
8.00			2		
8.50	2				
9.00	1				
9.50		1			
11.00					
11.50		`			
Playgroup/Cylch Meithrin PM					
0.41	1				
2.80	1				
3.00	1				
Wrap Around					
11.00	1				
Other/Lunch					
1.50		1			
2.00		1	1		
2.50	1				
3.00				1	
3.80	1				

# Page 155

#### Additional Costs to the Service User (Number of Sessional day care providers) and Geographical Distribution

Costs Charged	Abergavenny	Monmouth	Caldicot	Chepstow	Usk & Raglan	TOTAL
Nappies				1		1
Transport				1		1
Meals				1		1
Snacks				1		1
Other	1			1		2

#### **Sibling Discounts and Geographical Distribution**

Range of Discounts Applied		Numb	per of Sessional	Day Care Provi	ders					
	Abergavenny	pergavenny Monmouth Caldicot Chepstow Usk & Raglan TOTAL								
10% discount for 2 <sup>nd</sup> child				1		1				
50% discount for twin			1			1				

#### Children with Special Educational Needs or Disability Cared for in Sessional Day Care Provision

	Tot	al Number of C	hildren with Spe	cial Educationa	Needs or Disabili	ty
	Abergavenny	Monmouth	Caldicot	Chepstow	Usk & Raglan	TOTAL
Number of children with statements or awaiting formal assessment who have SEN or Disability	24		3	10		37
Speech, language and communication difficulties			1	3		4
Specific learning (e.g. dyslexia, ADHD, Dyspraxia)						
Hearing difficulties			1	2		3
Learning difficulties (e.g. global development delay etc)	3			2		5
Visual difficulties	1					1
Emotional and behavioural difficulties	3			1		4
Physical			1	1		2
Medical condition – down syndrome	1					1
Medical condition – autistic spectrum disorder	1					1
Medical condition – cerebal palsy				1		1
Other (specify)						

#### Number of Children in Funded or Part Time Education with Special Educational Needs or Disability

	Tot	tal Number of Cl	hildren with Spe	cial Educational	Needs or Disabi	lity
	Abergavenny	Monmouth	Caldicot	Chepstow	Usk & Raglan	TOTAL
Number of children in funded or part time education with SEN or Disability	12		2	4		18
Early Years Action			1	1		2
Early Years Action Plus	1					1
Statement of Special Educational Needs	1			1		2

This page is intentionally left blank

#### **Summary of Provision (Registered and Excepted/ Approved Provision)**

Services Provided	Languag	Language of Provision									
Area : Abergavenny	Welsh	Welsh & English	English & some bilingual elements	English	Other	TOTAL					
Full Day											
Mornings			1			1					
Afternoons			1			1					
Holiday											
Provision											
Other											
TOTAL											

#### **Childcare Places – Capacity and Attendance– Term Time**

Services	Attendance (Max)	FT	PT	AD HOC
Operates Full Day				
Operates Mornings	9		5	16
Operates Afternoons	9		4	10
Other				
TOTAL MAXIMUM	18		0	26
CAPACITY	10		9	20
Vacancies (Term Time)	10			

#### **Age Range Accommodated**

Age Ranges	
Under 12 months	1
12-18 months	5
19-23 months	5
2 years	10
3 years	10
4 years	4
5-7 years	1

#### Range of Opening Hours (Term Time)

Length of Sessions		Mon	Tues	Wed	Thurs	Fri	Sat	Sun
Start	Finish							
9:00	11:00	1		1	1	1		
13:00	15:00	1		1	1			

#### Annex 4 Crèches

There is only one crèche that operates in Monmouthshire, they only operate during term time and they do not charge for the sessions or have any additional costs to their users.

# Number of Children with Statements or Awaiting Formal Assessment who have Special Educational Needs or Disability

Number of children with statements or awaiting formal assessment who have Special Educational Needs or Disability	9
Speech, language and communication difficulties	Yes
Specific learning (e.g. dyslexia, ADHD, Dyspraxia)	Yes
Hearing difficulties	Yes
Learning difficulties (e.g. global development delay etc.)	Yes
Visual difficulties	Yes
Emotional and behavioural difficulties	Yes
Physical	Yes
Medical condition (specify)	
Other (specify)	

#### **Summary of Provision**

Services Provided		Language of Provision										
	Welsh	Welsh & English	English & some bilingual elements	English	Other	TOTAL						
Before School				1		1						
After School	1		6	8		15						
Holiday Provision			1	2		3						
Other				0		1						

#### **Childcare Types and Services - Geographical Distribution**

Childcare Type and		Area of Provision  Abergavenny Monmouth Caldicot Chepstow Usk & TO										
Services	Abergavenny	Abergavenny Monmouth Caldicot Chepstow										
					Raglan							
Before School	2	0	0	0	1	3						
After School	7	3	3	4	1	18						
Holiday Provision	1	0	0	2	0	3						
Other	0	0	0	0	0	0						

#### **Childcare Places – Capacity and Attendance– Geographical Distribution (Term Time)**

Services							,	Area d	of Prov	ision						
	Abe	ergave	nny	M	onmou	ıth	C	aldico	ot	С	hepsto	W	Usk	& Ra	glan	TOTAL
Maximum Capacity																
Before School		88												26		114
After School		210			106			76			204			26		622
Other																
TOTAL MAXIMUM		298			106			76			204			52		736
CAPACITY																
				W	eekly /	Attenda	ance/ L	ength-	of Sta	ау						
	FT	PT	AH	FT	PT	AH	FT	PT	AH	FT	PT	AH	FT	PT	AH	TOTAL
Before School													26		28	54
After School	7	76	16	106	4	91	76	12	55	108	3	141	26		58	833
Playscheme sessions																
Other																

# Annex 5 Out of School Care Childcare Places – Capacity and Attendance – Geographical Distribution (School Holidays)

		Area of Provision														
	Abe	rgave	enny	Monmo		ıth	Caldicot		Chepstow		OW	Usk & Raglan		glan	TOTAL	
Maximum Capacity during School Holidays	96								76		22		192			
				Wee	kly Atte	endan	ice/ L	ength	of St	ay						
	FT	PT	АН	FT	PT	AH	FT	PT	AH	FT	PT	АН	FT	PT	AH	TOTAL
Summer Holiday	1	31	3							6	58	4				103
October Half Term	1	14														15
Christmas Holiday																
February Half Term	1	14														15
Easter Holiday																
May Half Term	1	14														15

#### Childcare Places – Vacancies (Term Time & School Holidays) – Geographical Distribution

Services		Area of Provision										
	Abergavenny	Abergavenny Monmouth Caldicot Chepstow Usk & Rag										
Before School												
After School	63	181		134	2	382						
Holiday Care	45		23			68						

#### Childcare Places – Waiting Lists (Term Time) – Geographical Distribution

Services		Area of Provision										
	Abergavenny	Monmouth	Caldicot	Chepstow	Usk & Raglan	TOTAL						
Before School												
After School			6		21	27						
Playscheme sessions												

#### There are no waiting lists for school holiday childcare places.

#### **Geographical Distribution of Users per Age Range - Term Time**

Age Ranges		Number of Children Cared for by Out of School Care per Area								
	Abergavenny	Monmouth	Caldicot	Chepstow	Usk & Raglan	TOTAL				
3 years	1		2			3				
4 years	4	2	7			13				
5-7 years	39	56	28	49	30	202				
8-11	40	44	30	62	47	223				
TOTAL	84	102	67	111	77	441				

#### **Geographical Distribution of Users per Age Range - School Holidays**

Age Ranges		Number of Children Cared for Out of School Care per Area								
	Abergavenny	Monmouth	Caldicot	Chepstow	Usk & Raglan	TOTAL				
3 years	1					1				
4 years	3					3				
5-7 years	12			31		43				
8-11	19			59		78				
TOTAL	35			90		125				

#### Range of Opening Hours - Term Time - Geographical Distribution

	Length of	Sessions	Monday	Tuesday	Wednesday	Thursday	Friday	Saturday	Sunday
	Start	Finish		-					
Abergavenny	15:15	17:00	1	1	1	1	1		
	15:15	17:10	1	1	1	1			
	15:15	18:00	1	1	1	1	1		
	15:30	17:25	1	1	1	1	1		
	15:30	17:30	1	1	1	1			
Monmouth	15:15	17:30	1	1	1	1	1		
	15:30	18:00	1	1	1	1	1		
Caldicot	15:00	18:00	1	1	1	1	1		
	15:15	17:10	1	1	1	1	1		
	15:30	17:30	1	1	1	1	1		
Chepstow	15:30	17:30	1	1	1	1	1		
Usk &	08:00	09:00	1	1	1	1	1		
Raglan	15:30	18:00	1	1	1	1	1		

# Range of Opening Hours - School Holidays - Geographical Distribution

	Length of	Sessions	Summer	October Half	Christmas	February Half	Easter	May Half
	Start	Finish	Holidays	Term	Holidays	Term	Holidays	Term
Abergavenny	08:30	18:00	1	1		1	1	
Monmouth								
Caldicot								
Chepstow	08:30	17:30	1					

#### **Number of Weeks Open**

	Number of	Summer	October Half	Christmas	February Half	Easter	May Half
	Weeks Open	Holidays	Term	Holidays	Term	Holidays	Term
Abergavenny	9	6	1		1		1
Monmouth							
Caldicot							
Chepstow	6	6					

#### **Days of Operation**

	Days Open	Summer	October Half	Christmas	February Half	Easter	May Half Term
		Holidays	Term	Holidays	Term	Holidays	
<u>&gt;</u>	Monday	1	1		1		1
aue	Tuesday	1	1		1		1
Abergavenny	Wednesday	1	1		1		1
erg	Thursday	1	1		1		1
Ab	Friday	1	1		1		1
	Monday	1					
, o	Tuesday	1					
bst	Wednesday	1					
Chepstow	Thursday	1					
O	Friday	1	-				

There are no out of school childcare providers that operate outside of normal working hours

#### Range of Childcare Costs per session - Geographical Distribution

Provision of Care		Num	ber of Out of So	chool Care Prov	riders	
	Abergavenny	Monmouth	Caldicot	Chepstow	Usk & Raglan	TOTAL
Before School Care						
2.75	2				1	1
After School Care						
3.36		1				1
4.00	1					1
4.40		1				1
5.00	2					2
5.50					1	1
6.00			1			1
6.50	1		1			2
7.00	1			1		2
7.50		1		1		2
8.00				1		1
10.00			1			1
Holiday Care						
20.00	1			1		2

#### There are no additional costs to the service user at out of school care provision

#### **Sibling Discounts and Geographical Distribution**

Range of Discounts Applied			Number of Fu	Il Day Nursery		
	Abergavenny	Monmouth	Caldicot	Chepstow	Usk & Raglan	TOTAL
25p discount for 2 <sup>nd</sup> child	1					1
£2 discount for 2 <sup>nd</sup> child	1					1
20% discount for each additional child			1			1
15% discount for 3 <sup>rd</sup> child		2				2
£1 less per additional child					1	1

#### Number of Children with Special Educational Needs or Disability – Geographical Distribution

	Tot	al Number of C	hildren with Spec	cial Educational	Needs or Disabi	lity
	Abergavenny	Monmouth	Caldicot	Chepstow	Usk & Raglan	TOTAL
Number of children with statements or awaiting formal assessment who have SEN or Disability	5		3	1	4	13
Speech, language and communication difficulties	1		1		1	3
Specific learning (e.g. dyslexia, ADHD, Dyspraxia)	1				1	2
Hearing difficulties	1				1	2
Learning difficulties (e.g. global development delay etc)					1	1
Visual difficulties						
Emotional and behavioural difficulties	1		1		1	3
Physical			1			1
Medical condition – cerebral palsy				1		1
Not Specified			1			1

#### **Summary of Provision**

Childcare Type		Language of Provision								
	Welsh	Welsh & English	English & some bilingual elements	English	Other	TOTAL				
Total Open Access Play Provision	0	0	0	8	0	8				

#### **Childcare Types and Services - Geographical Distribution**

Childcare Type	Area of Provision								
	Abergavenny	bergavenny Monmouth Caldicot Chepstow Usk & Raglan TOTAL							
Total Open Access Play Provision	2	2	2	2	0	8			

# **Childcare Places – Attendance – Summer Holidays**

Services	Area of Provision								
	Abergavenny	bergavenny Monmouth Caldicot Chepstow Usk & Raglan TOTAL							
Open Access Play	97	109	205	125	0	536			
Provision									

#### **Age Range of Childcare Provision**

All Open Access Play Provision is available for children aged 5 – 11 years.

#### **Hours and Days of Operation**

	Length of Sessions		Monday	Tuesday	Wednesday	Thursday	Friday	Saturday	Sunday
	Start	Finish							
Abergavenny	10:00	12:00	1	1	1	1	1		
	13:00	15:00	1	1	1	1	1		
Monmouth	10:00	12:00	1	1	1	1	1		
	13:00	15:00	1	1	1	1	1		
Caldicot	10:00	12:00	1	1	1	1	1		
	13:00	15:00	1	1	1	1	1		
Chepstow	10:00	12:00	1	1	1	1	1		
	13:30	15:30	1	1	1	1	1		

#### **Childcare Costs**

There are no costs to attend the open access play provision.

#### **Children with Special Educational Needs or Disability Attending Open Access Play Provision**

	Total Number of Children with Special Educational Needs or Disability						
	Abergavenny	Monmouth	Caldicot	Chepstow	Pontypool, Torfaen		
Number of children attended	3	11	13	8			
who received 1-1 support							
Number of children with					5		
higher complex needs							
TOTAL	3	11	13	8	5		

#### Annex 6 Open Access Play

#### Number of Staff Recruited to run the Open Access Play Provision

Staff Level	Total		
Site Supervisors	4		
Playworkers	8		
Playcare Workers	16		
Volunteers	12		

This page is intentionally left blank

#### **Summary of Childcare Provision by Nannies**

There are currently no nannies in Monmouthshire registered through the voluntary approval scheme and the nanny agencies we have contacted do not have any nannies listed for Monmouthshire. In addition, there are no nannies advertising through our Family Information Service; therefore, we are unable to complete this annex.

#### **Number of Parents Using Nannies**

One parent is currently using a nanny to provide full day care for her 2 year old twins in the Caldicot area on a part time basis; they also attend playgroup for one afternoon a week to socialise with other children their age.

Another parent in the Monmouth area employs a nanny on a full time basis to provide half time care for a child aged 12-18 months, two children aged 4 years and two children aged between 5 and 7 whilst she undertakes voluntary work.

This page is intentionally left blank

# Within Local Authority Area - Term Time

Childcare	Welsh	Welsh & English	English & some bilingual elements	English	Other Languages (specify)
Childminder			30		
Nursery	1		17		
Cylch Meithrin/ Playgroup (am)	2		18		
Cylch Meithrin/ Playgroup (pm)	1		4		
Part time Early Education in	5				
School Stort					
Flying Start Place					
Crèche					
After School Club			30		
Breakfast Club			8		
Free Breakfast Club	1		14		
Playscheme					
Open Access					
Nanny				4	
Other (please specify)					

# Within Local Authority Area - School Holidays

Childcare	Welsh	Welsh & English	English & some bilingual elements	English	Other Languages (specify)
Childminder			16		
Nursery			13		
Flying Start Place					
Crèche					
Playscheme			14		
Open Access			9		
Nanny			4		
Holiday Club					
Other (please specify)					

# **Outside Local Authority Area - Term Time**

Childcare	Welsh	Welsh & English	English & some bilingual elements	English	Other Languages (specify)
Childminder			1		
Nursery			1		
Cylch Meithrin/			0		
Playgroup (am)			3		
Cylch Meithrin/ Playgroup (pm)					
Part time Early					
Education in					
school					
Flying Start Place					
Crèche					
After School Club			1		
Breakfast Club					
Free Breakfast					
Club					
Playscheme					
Open Access					
Nanny					
Other (please specify)					

#### **Outside Local Authority Area – School Holidays**

There were no incidences of this type of childcare recorded in our data.

# Range of Services Used per Childcare Type

Childcare Type	Childcare Service	Number of Respondents											
• •		Abergavenny	Caldicot	Chepstow	Monmouth	Usk							
Childminder	Full day care	2	2	5	1								
	Half day care (am)			2		1							
	Half day care (pm)		1	1									
	Before school	1		2		12							
	After school	6	3	3									
	Wrap around a part time Early Education placement, e.g. playgroup or school or nursery		2	1	1								
	Holiday provision	5	1	1	1								
	Other – please state												
Day Care													
Full Day Care	Full day Nursery	6	10	10	1	3							
	Half day Nursery (am)	1	3	2		1							
	Half day Nursery (pm)	2	2	1									
	Before school	1	1		1	1							
	After school	1		1	1	3							
	Playgroup/ Cylch Meithrin (am)												
	Playgroup/ Cylch Meithrin (pm)												
	Crèche												
	Wrap around a part time Early Education placement, e.g. playgroup or school or nursery		3										
	Lunch		1										
	Holiday provision			1	3	1							
	Other – please state												

Sessional Day Care	Playgroup/ Cylch Meithrin AM		4	7	4	
	Playgroup/ Cylch Meithrin PM	1	1			
	Wrap around a part time Early		1			
	Education placement, e.g. playgroup					
	or school or nursery					
	Lunch	1	2			
	Other – please state					
Out of School Care	Before school (Breakfast Club)	3	2	4	1	4
	After school	3	3	3	4	3
	Holiday childcare throughout the day		1	2	1	1
	Play scheme sessions		1	1	2	
	Other – please state	Tennis Club				
Open access play	Before school					1
provision	After school					2
	Holiday Playscheme					
	Play scheme sessions					
	Other – please state					
Nanny (Voluntary	Full day					
Approval Scheme)	Half day					
	Before school					
	After school					
	Wrap around a part time Early					
	Education placement, e.g. playgroup					
	or school or nursery					
	Lunch					
	Holiday childcare					
	Other – please state					
17.2.7 Family and/ or		6	1	12	3	7
friends						

# Number of Children Using Childcare per Age Range, Type of Provision and Duration of Attendance

			We	ekly At	tendan	ce/ Len	ath of S	Stav							
	Abe	rgave			Caldico			hepsto	W	М	onmou	ıth		Usk	
	FT	PT	ÁH	FT	PT	AH	FT	PT AH		FT	PT	AH	FT	PT	AH
Childminder															
Under 12 months		1						1							
12-18 months					2			1							
19-23 months					1		1	2							
2 years					1					1					
3 years					1			2			1				
4 years		1			1			1							
5-7 years		1	1		1										
8-11 years		1	1								1				
12-14 years			1												
15-17 years															
Full Day Care															
Under 12 months		1			1			1						1	
12-18 months					1		1								
19-23 months		1			1										
2 years	2	1			3		1	2					1	1	
3 years				1	3		2	6							
4 years					2										
5-7 years								1						1	
8-11 years															
Sessional Day Care															
19-23 months															
2 years		1			2			3			1	1			
3 years					2			2			2			1	
4 years											1				
5-7 years															

Weekly Attendance/ Length of Stay  Aborgovenny Coldinat Changton Manmouth Liek															
	Abe	ergavei	nny		Caldico	t	C	Chepsto	W	M	onmou	ıth		Usk	
	FT	PT	ΑH	FT	PT	AH	FT	PT	AH	FT	PT	AH	FT	PT	AH
Out of School Care															
Under 12 months												1			
12-18 months											4	1			
19-23 months											3				
2 years															
3 years															
4 years					1									2	
5-7 years		1			6	1								4	2
8-11 years		3			2	1									2
12-14 years															1
15-17 years															
Open Access															
2 years					1										
3 years															
4 years					1										
5-7 years															
8-11 years															
Family & Friends															
Under 12 months															
12-18 months		1								1	1				
19-23 months					2										
2 years					1										
3 years					1						1				
4 years											2				
5-7 years															
8-11 years		1			1						2				
12-14 years															
15-17 years															

# Number of Children Using Childcare per Age Range and Type of Provision – Geographical Distribution

	Abergavenny	Caldicot	Chepstow	Monmouth	Usk & Raglan	TOTAL
Childminder						
< 12 months	1		1			2
12-18 months		2	1			3
19-23 months		1	3			4
2 years		1		1		2
3 years		1	2	1		4
4 years	1	1	1			3
5-7 years	2	1				3
8-11 years	2			1		3
12-14 years	1					1
15-17 years						
Full Day Care						
< 12 months	1	1	1		1	4
12-18 months		1	1			2
19-23 months	1	1				2
2 years	3	3	3		2	11
3 years		4	8			12
4 years		2				2
5-7 years			1		1	2
Sessional Care						
2 years	1	2	3	2		8
3 years		2	2	2	1	7
4 years				1		1
5-7 years						
8-11 years						
12-14 years						
15-17 years						

	Abergavenny	Caldicot	Chepstow	Monmouth	Usk & Raglan	TOTAL
Out of School						
				4		4
< 12 months				1		1
12-18 months				5		5
19-23 months				3		3
2 years						
3 years						
4 years		1			2	3
5-7 years	1	7			6	14
8-11 years	3	3			2	8
12-14 years					1	1
15-17 years						
Family &						
Friends						
< 12 months						
12-18 months	1			2		3
19-23 months		2				2
2 years		1				1
3 years		1		1		2
4 years				2		2
5-7 years						
8-11 years	1	1		2		4
12-14 years						
15-17 years						

# **Main Reasons for Using Childcare**

Reasons	Number of
	Respondents
Employment	12
Unpaid voluntary work	
Study	
Seek employment	1
Seek training or education opportunities	
Social or learning benefits for my child/children	
Assisted Places	
To take advantage of Early Years Education Entitlement	
To take advantage of Flying Start Entitlement	
Other (specify)	

#### **Satisfaction with Childcare Provision**

		Aberga	avenny	/		Caldicot				Chep	stow		Monmouth				Usk & Raglan			
	Agree	Disagree	Do not know	N/A	Agree	Disagree	Do not know	A/N	Agree	Disagree	Do not know	A/N	Agree	Disagree	Do not know	N/A	Agree	Disagree	Do not know	N/A
I am satisfied with the quality of my childcare during term time	12				17	1			22	1		1	9	2	1	2	12			1
I am satisfied with the quality of my childcare during school holidays	8	2	1	2	12	4	1	1	13	3		7	4	5	1	3	6	2	2	3

		Aberga	avenny	/		Calc	licot			Chep	stow			Monm	nouth		L	Jsk & F	Raglan	
	Agree	Disagree	Do not know	N/A	Agree	Disagree	Do not know	N/A	Agree	Disagree	Do not know	A/N	Agree	Disagree	Do not know	A/N	Agree	Disagree	Do not know	N/A
There is a good choice of childcare in the County	5	8	1		7	9	1		9	13	2		2	8	4		4	6	3	
Childcare isn't available at the time required	9	4	1		7	9		1	5	13	2	2	7	2	2	2	6	5	1	1
There is little choice in the types of childcare available and the services offered	7	4	3		10	7	1		10	12	1	1	5	4	5		5	5	2	1
Childcare is well located	10	4			10	7			19	3		2	7	3	3	1	10	2		1
No childcare available for the age of my child	2	10	2		3	12		2	1	18	2	3	2	9	2			12		1
Childcare caters for my child/children's needs	9	0		1	9	4	2		17	5	1		9	5			11			1
I would like my child/children to attend more registered childcare (increase in hours)	3	8	1	2	9	6	1	1	6	13	2	2	5	5	2	2	2	10		1
Childcare is too expensive	12	1	1		16	2			20	4			8	4	2		7	3	2	1
I would prefer to use family/friends for childcare	3	4	4	2	5	10	2		7	14	2		6	6	2		3	9	1	

		Aberga	avenny	/		Calc	licot			Chep	stow			Monm	outh		L	Jsk & F	Raglan	
	Agree	Disagree	Do not know	A/N	Agree	Disagree	Do not know	A/N	Agree	Disagree	Do not know	A/N	Agree	Disagree	Do not know	A/N	Agree	Disagree	Do not know	N/A
I have a problem with childcare arrangements that break down or are unreliable	3	8	1	1	4	13				17	2	4	1	12	1		4	7		1
Lack of childcare is a barrier to me accessing employment or training	6	4	2	1	6	9	2	1	4	15		5	6	5	2	1	2	9		1
I know where to find out information about childcare	9	4	1		11	6			16	6	1	1	9	2	3		9	2	1	1
I know where to find information or financial assistance	7	6	1		6	9		2	6	13	3	2	4	7	3		6	5	1	1
There is enough Welsh Medium childcare	4	6	3	1	3	5	6	2	3	5	9	7	3	4	5	2	2	2	3	6
There is enough childcare in the language of my choice	8	4		1	11	3	1	2	16	1	4	2	10	3	1		7		3	3

# Suggestions on improvements to the accessibility/ availability and affordability of childcare provision

			Term Tim	е			Sch	nool Holic	lays	
	Aber	Cald	Chep	Mon	Usk & Raglan	Aber	Cald	Chep	Mon	Usk & Raglan
No improvements needed	2	1	3	4	4	1	4	4	2	2
Available before 8am	2	4	8	1	3	2	2	2	4	
Available before school 7:30am – 9am	5	3	3	1	3	3	7	8	1	3
Morning 9:00am-12:00pm	1	1		1		5	4	5	1	4
Lunch time 12:00pm-1:00pm		1		1		2	2	1	4	2
Afternoon 12:00pm – 3:30pm	1	1		2		7	5	6	3	5
After School 3:30pm – 6pm	7	5	3	4	3	2	2	2	3	
Available after 6pm	2	3	6	3	1	3	3	3	1	1
Full Day Care 8am-6pm	2	4	3	1	1	7	4	4	6	4
Overnight Care			1	1					1	
Weekend Care	1		4	1				4	1	
Location closer to home	3	4				5	4			4
Location closer to work	2		1		1			1		
Location closer to study										
Location closer to siblings' school	1	2	1			1	2	3	1	1
Childcare that is better at meeting my	2			1		4	2	4	1	2
Availability of Welsh Medium childcare	4					5		1		
Availability of English Medium childcare			1	1		1		1		
Availability of bilingual childcare	1		2			3	1	2		
More Affordable	8	8	12	2	2	8	13	15	8	3
Other (please explain)			1				1	1	1	

# Reasons for not using Childcare - Age Ranges of Children where Childcare is Not Being Used

		Number of Children												
Age	Abergavenny	Caldicot	Chepstow	Monmouth	Usk & Raglan	TOTAL								
Under 12 months	2	2	·			4								
12 – 18 months			1			1								
19 – 23 months														
2 years														
3 years														
4 years		1	1	1		3								
5-7 years	2	2	3	1		8								
8-11 years	2		1	1		4								
12-14 years		1	2			3								
15-17 years														
N/A														

# **Reasons for Not Using Childcare**

Reasons		Num	nber of Respond	lents	
	Abergavenny	Caldicot	Chepstow	Monmouth	Usk & Raglan
My children are old enough to look after themselves	1		1	2	
I am/my partner is a stay at home parent and I have no need for childcare	1	2	3	1	2
My partner/family/friends look after my children	1	2	5	2	2
There is no childcare available at the times that I need it	1	1		1	
Childcare is too expensive	1	1	1	1	1
Other (please specify)	Maternity	I work school			
	Leave	hours			

# Important Factors in their Choice of Childcare for those who Currently Don't Use Childcare

Important Factors	Number of
	Respondents
Choice of different childcare types	1
Good quality childcare	5
Affordable childcare	6
Transport/ Pick up	1
Close to home	4
Close to work	
Close to child's school	4
Language choice	
Play opportunities	1
After school/ During holidays	5
Flexible payment	1
Provision for additional learning needs/ disability	
Social opportunities	1
Childcare that caters for my child's cultural/ additional needs	
Flexible Hours/ Ad hoc	4
Other (please specify)	

# Page 189

# **Future Childcare Provision Requirements**

Childcare Type			Language of	Provision		
	Welsh	Welsh & English	English & some bilingual elements	English	Other	TOTAL
Childminder				2		2
Full Day Care			1	2	1	4
Sessional Day Care			1			1
Crèches				1		1
Wrap around				1		1
Out of School Care			2			2
Open Access Play Provision						
Nanny						
Family and/or friends						
Other (not specified)				2	84	86

# Page 190

# **Childcare Types – Geographical Distribution**

Childcare Type	Abergavenny	Caldicot	Chepstow	Monmouth	Usk & Raglan	TOTAL
Childminder	1				1	2
Full Day Care	1				3	4
Sessional Day Care			1			1
Crèches				1		1
Wrap around			1			1
Out of School Care					2	2
Open Access Play Provision						
Nanny						
Family and/or friends						
Other (not specified)	16	20	24	14	12	86

# Range of services required by childcare type – Geographical Distribution

		Childcare	Services				
Childcare Type	Childcare Service	Abergavenny	Caldicot	Chepstow	Monmouth	Usk & Raglan	TOTAL
Childminder	Full day care	1		1	1	1	4
	Half day care (am)						
	Half day care (pm)						
	Before school						
	After school	1					1
	Wrap around a part time Early						
	Education placement, e.g.						
	playgroup or school or nursery						
	Holiday provision						
	Other – please state						
Full Day	Full day Nursery	1	1	4	1	1	8
Care	Half day Nursery (am)						
	Half day Nursery (pm)						
	Before school						
	After school						
	Playgroup/ Cylch Meithrin (am)						
	Playgroup/ Cylch Meithrin (pm)						
	Crèche						
	Wrap around a part time Early					1	1
	Education placement, e.g.						
	playgroup or school or nursery						
	Lunch						
	Holiday provision						
	Other – please state						

Sessional	Playgroup/ Cylch Meithrin AM	1	1		1	3
Day Care	Playgroup/ Cylch Meithrin PM					
	Wrap around a part time Early					
	Education placement, e.g.					
	playgroup or school or nursery					
	Lunch					
	Other – please state					
Crèches	Full day care					
	Mornings only					
	Afternoons only					
	Holiday child care					
	Other – please state					
Out of School	Before school (Breakfast Club)			1	2	3
Care	After school			1		1
	Holiday childcare throughout the					
	day					
	Play scheme sessions					
	Other – please state					
Open access	Before School					
play	After school					
provision	Holiday Playscheme				2	2
	Play scheme sessions					
	Other – please state					
Nanny						
Family and/						
or friends						

# Number of Places Required, per Age Range and Type of Provision – Geographical Distribution

	Age			Total Number o	f Places per age		
		Abergavenny	Caldicot	Chepstow	Monmouth	Usk & Raglan	TOTAL
	Under 12 months	1		·			1
	12 – 18 months				1	1	2
	19 – 23 months			1			1
Childminder	2 years						
Ë	3 years						
<u> </u>	4 years						
iE	5-7 years	1					1
	8-11 years						
	12-14 years						
	15-17 years						
	Under 12 months		1	1		1	3
	12 – 18 months	1			1		2
Full Day Nursery	19 – 23 months						
ırs	2 years			1			1
ž	3 years					1	1
ay	4 years			1			1
	5-7 years			1			1
<u> </u>	8-11 years						
	12-14 years						
	15-17 years						
	Under 12 months					1	1
	12 – 18 months						
Sessional Day Care	19 – 23 months						
sional Care	2 years	1		1			2
SSi	3 years						
Se	4 years						
	5-7 years						

	Age			Total Number of	f Places per age		
		Abergavenny	Caldicot	Chepstow	Monmouth	Usk & Raglan	TOTAL
	8-11 years						
	12-14 years						
	15-17 years						
	Under 12 months						
ب	12 – 18 months						
Sar	19 – 23 months						
	2 years						
Out of School Care	3 years						
Sc	4 years						
of	5-7 years					2	2
Ħ	8-11 years						
0	12-14 years						
	15-17 years						
	Under 12 months						
>	12 – 18 months						
<u>  a</u>	19 – 23 months						
l ss	2 years						
Ses	3 years						
9 AC	4 years						
Open Access Play Provision	5-7 years						
)  - 	8-11 years					1	1
	12-14 years					1	1
	15-17 years						

# Type of Places Required per Age Range and Type of Provision

	Age						Ту	pe of	Places	per Are	ea					
	7 tgc	Abe	ergave	nny		Caldico	ot	C	Chepsto	DW O	N	/lonmo	uth	Us	k & Ra	glan
		FT	PT	ÅH	FT	PT	AH	FT	PT	AH	FT	PT	AH	FT	PT	AH
	Under 12 months		1													
	12 – 18 months											1		1		
	19 – 23 months								1							
Childminder	2 years															
l je	3 years															
<u>  p</u>	4 years															
l i	5-7 years		1													
	8-11 years															
	12-14 years															
	15-17 years															
	Under 12 months					1			1					1		
er /	12 – 18 months	1										1				
ırs	19 – 23 months															
ž	2 years								1							
ay	3 years														1	
Full Day Nursery	4 years								1							
<u> </u>	5-7 years								1							
	8-11 years															
	Under 12 months														1	
Sessional Day Care	12 – 18 months															
<u>ا ا</u> ا	19 – 23 months															
ional Care	2 years		1						1							
SSi	3 years															
Se	4 years															
	5-7 years															

	Ago						Ту	pe of	Places	per Are	ea					
	Age	Abe	ergave	nnv		Caldico	ot	Chepstow		DW C		/lonmo	uth	Usk & Raglan		
		FT	PT	ÁH	FT	PT	AH	FT	PT	AH	FT	PT	AH	FT	PT	AH
	Under 12 months															
, O	12 – 18 months															
Out of School Care	19 – 23 months															
0	2 years															
þ	3 years															
Sc	4 years															
ð	5-7 years														2	
t t	8-11 years															
0	12-14 years															
	15-17 years															
	Under 12 months															
>	12 – 18 months															
$\frac{1}{a}$	19 – 23 months															
n Access I Provision	2 years															
lisic	3 years															
P S S	4 years															
ا کے ط	5-7 years															
Open Access Play Provision	8-11 years															1
	12-14 years															1
	15-17 years															

# Times at which Childcare Provision is Required per Childcare Type – Geographical Distribution

	Times	Aberga	avenny	Cal	dicot	Che	ostow	Monr	mouth	Usk & Raglan	
		Mon-Fri	Sat-Sun	Mon-Fri	Sat-Sun	Mon-Fri	Sat-Sun	Mon-Fri	Sat-Sun	Mon-Fri	Sat-Sun
	8:00-18:00	1				1				1	
_	7:00-9:00	1									
<del> </del>	9:00-12:00										
. <u>∈</u>	12:00-13:00										
<u>b</u>	13:00 -15:30							1			
Childminder	15:30-18:00	1						1			
	After 18:00										
	18:00-7.00										
	8:00-18:00	1		1		2		1		1	
-	7:00-9:00					1					
are	9:00-12:00										
Ö	12:00-13:00					1				1	
ay	13:00 -15:30					1				1	
Full Day Care	15:30-18:00					1					
Ъ	After 18:00										
	18:00-7.00										
4)	8:00-18:00										
are	7:00-9:00										
Ö	9:00-12:00	1								1	
)a)	12:00-13:00										
	13:00 -15:30										
00%	15:30-18:00										
SSi	After 18:00										
Sessional Day Care	18:00-7.00										

	Times Abergavenn		avenny	Caldicot		Chepstow		Monmouth		Usk & Raglan	
		Mon-Fri	Sat-Sun	Mon-Fri	Sat-Sun	Mon-Fri	Sat-Sun	Mon-Fri	Sat-Sun	Mon-Fri	Sat-Sun
	7:00-9:00									1	
0	9:00-12:00										
School	12:00-13:00										
SS	13:00 -15:30										
) d	15:30-18:00							1		2	
Out	After 18:00										
	18:00-7.00										

#### None of the children included in our data had Special Educational Needs or a disability

# **Childcare Provision Location Preference, per Childcare Type - Geographical Distribution**

	Close to Child's home	Close to Parent/ Carers Work/ Study	Near Child's School	Other (Please state)
Childminder	2 x Abergavenny		1 x Monmouth	
	1 x Chepstow			
	1 x Usk & Raglan			
Full Day Care	1 x Abergavenny	1 x Usk & Raglan	1 x Chepstow	
-	1 x Caldicot		1 x Usk & Raglan	
	1 x Monmouth			
Sessional Day Care	1 x Abergavenny			
	1 x Chepstow			
Out of School		1 x Usk & Raglan		
Childcare				
Open Access Play	1 x Usk & Raglan			

# Number of Providers Funded to Provide Early Years Part Time Education – Geographical Distribution

Language		Full Day	Care/ Nur	sery		Sessional Care						
	Abergavenny	Monmouth	Caldicot	Chepstow	Usk & Raglan	Abergavenny	Monmouth	Caldicot	Chepstow	Usk & Raglan		
Welsh						1						
English & some bilingual elements	2	4	3	3	4	4	2	2	2			

# Number of Schools Providing Early Years Part Time Education – Geographical Distribution

Language	Location of Schools											
	Abergavenny	Monmouth	Caldicot	Chepstow	Usk & Raglan	TOTAL						
Welsh	1		1			2						
English & some bilingual elements	2	2	4	2		10						

#### Attendance Profile of Children Attending Provision Provided by Childcare Providers – Geographical Distribution

		Provision By	Childcare Prov	iders							
Language	Number of 3 Year Olds (am)										
	Abergavenny	Monmouth	Caldicot	Chepstow	Usk & Raglan	TOTAL					
Welsh	10					10					
English & some bilingual elements	72	32	53	43	34	234					
			Number of 4 Y	ear Olds (am)							
	Abergavenny	Monmouth	Caldicot	Chepstow	Usk & Raglan	TOTAL					
Welsh	4					4					
English & some bilingual elements	108	59	91	92	56	406					

#### Weekly Attendance Profile of Children Attending Provision Provided by Childcare Providers- Geographical Distribution

				Prov	ision by Ch	ildcare Provider	S			
Language		Number	Olds	•	Number of 4 Year Olds					
	Abergavenny Monmouth Caldicot Chepstow Usk & Raglan					Abergavenny	Monmouth	Caldicot	Chepstow	Usk & Raglan
Welsh										
Monday	8					4				
Tuesday	7					3				
Wednesday	8					3				
Thursday	8					3				
Friday	8					3				

English & bilingual elements										
Monday	43	27	48	36	26	94	49	86	79	35
Tuesday	51	26	46	34	26	99	45	85	79	44
Wednesday	53	26	45	35	25	96	54	84	83	44
Thursday	59	22	43	38	19	99	45	83	86	40
Friday	35	23	40	30	25	85	52	79	60	39

# Attendance Profile of Children Attending Provision at Schools – Geographical Distribution

Language					Provision	by Schools					
		Number of 3	Year Olds	s (am)		Number of 3 Year Olds (pm)					
	Abergavenny	Monmouth	Caldicot	Chepstow	Usk & Raglan	Abergavenny	Monmouth	Caldicot	Chepstow	Usk & Raglan	
Welsh			1								
English &											
some											
bilingual	21	6	10	11	0	17	30	56	17	0	
elements											
		Number of 4	Year Olds	s (am)			Number of	4 Year Old	ds (pm)		
	Abergavenny	Monmouth	Caldicot	Chepstow	Usk & Raglan	Abergavenny	Monmouth	Caldicot	Chepstow	Usk & Raglan	
Welsh			16		ragian	30				ragian	
English &											
some											
bilingual	53	46	93	49	0	25	16	43	35	0	
elements											

# Overall Take Up of Early Education Places, by School Term

Term	Number of Children
Autumn	881
Spring	1,124
Summer	1,337

#### Take Up of Early Years Education, as per Parental Survey

Area	Number of Respondents	Number of Children Claiming	Number of Respondents Not
	Claiming Entitlement	Entitlement	Claiming Entitlement
Abergavenny	3	3	1
Monmouth	4	4	3
Caldicot	7	7	1
Chepstow	9	9	3
Usk & Raglan	2	2	1

# **Reasoning Given by Respondents for Not Claiming Entitlement**

Reasoning	Abergavenny	Monmouth	Caldicot	Chepstow	Usk & Raglan	TOTAL
I don't know about the entitlement	1	1				2
I don't think my child/children will benefit						
My child/children are already in full time education		2	1	1	1	5

There is an additional charge for extra hours			
I could not get a place at my chosen provider			
There is no suitable Welsh Medium provision available			
Timings of the session doesn't meet my needs		1	1
Other (Please explain)		1	1

# Additional Childcare Requirements Highlighted by Respondents to enable them to Take Up their Entitlement

Childcare requirements	Abergavenny	Monmouth	Caldicot	Chepstow	Usk & Raglan	TOTAL
Breakfast Club	1					1
Lunchtime Club						
Additional Playgroup/ Cylch Meithrin/ Nursery session (9am-12pm)						
Additional Playgroup/ Cylch Meithrin/ Nursery session (12pm and 3.30pm)						
After nursery/school provision						

This page is intentionally left blank

# Number of Providers Funded to Provide Flying Start Places – Geographical Distribution

Language	F	Full Day Care/ Nursery				Sessional Care			
	Abergavenny	Monmouth	Caldicot	Chepstow	Abergavenny	Monmouth	Caldicot	Chepstow	
Welsh					1				1
English & some bilingual elements					2	1	1	1	5
English									
TOTAL					3	1	1	1	6

# Number of Flying Start Only Provision – Geographical Distribution

Language	F	Full Day Care/ Nursery			Sessional Care				y Sessional Care TOTAL			TOTAL
	Abergavenny	Monmouth	Caldicot	Chepstow	Abergavenny	Monmouth	Caldicot	Chepstow				
Welsh												
English &						1	1	1	3			
some												
bilingual												
elements												
English												
TOTAL												

# Weekly Attendance Profile of Flying Start Places- Geographical Distribution

Language	Numb	er of Funded	l Places (a	m)	Number of Funded Places (pm)			
	Abergavenny	Monmouth	Caldicot	Chepstow	Abergavenny	Monmouth	Caldicot	Chepstow
Welsh				-				
Monday	5							
Tuesday	5							
Wednesday	5							
Thursday	5							
Friday	5							
English &								
some								
bilingual								
elements								
Monday	30	12	12		4	12		20
Tuesday	30	12	12		4	12		20
Wednesday	30	12	12		4	12		20
Thursday	30	12	12		4	12		20
Friday	30	12	12		4	12		20
English								
Monday								
Tuesday								
Wednesday								
Thursday								
Friday								

# Take Up of Flying Start Places, as per Parental Survey

Area	Number of Respondents Living in a Flying Start	Number of Respondents Accessing Free	Number of Children Claiming Free Childcare	Number of Respondents Not Accessing Free
	Area	Childcare	Oldinning 1 100 Oniildodio	Childcare
Abergavenny	12	8	8	4
Caldicot				
Chepstow	8	2	2	6
Monmouth	4	2	2	2
Usk & Raglan				
Total	24	12	12	12

#### Reasoning Given by Respondents for Not Accessing Free Childcare

Reasoning	Abergavenny	Caldicot	Chepstow	Monmouth	Usk & Raglan	TOTAL
I don't know about the entitlement	3		3	1		7
I don't think my child/children will benefit						
I could not get a place at my chosen provider						
There is no suitable Welsh Medium provision available						
I did not want a place in the local setting			2			2
Other – wrong age	1		1	1		2
Total	4		6	2		11

This page is intentionally left blank

# ⊃age 209

# Number of Parents Claiming the Childcare Element of Working Tax / Universal Credit – Geographical Distribution

Area	Number of	Childcare Type Used	Number of Children Attending
	Respondents Claiming	· ·	
Abergavenny	3	Childminder	2
		Nursery	1
		Cylch Meithrin/ Playgroup	
		Creche	
		After School Club	2
		Breakfast Club	
		Playscheme	
		Open Access	
		Nanny	
Monmouth	1	Childminder	
		Nursery	
		Cylch Meithrin/ Playgroup	
		Creche	
		After School Club	2
		Breakfast Club	
		Playscheme	
		Open Access	
		Nanny	
Caldicot	2	Childminder	2
		Nursery	1
		Cylch Meithrin/ Playgroup	
		Creche	
		After School Club	
		Breakfast Club	
		Playscheme	
		Open Access	
		Nanny	

Annex 12 Working Tax Credit/Universal Credit and Employer Supported Childcare/Tax Free Childcare

Chepstow	3	Childminder	
		Nursery	3
		Cylch Meithrin/ Playgroup	
		Creche	
		After School Club	1
		Breakfast Club	
		Playscheme	
		Open Access	
		Nanny	
Usk & Raglan	1	Childminder	
		Nursery	
		Cylch Meithrin/ Playgroup	
		Creche	
		After School Club	2
		Breakfast Club	
		Playscheme	
		Open Access	·
		Nanny	

# Number of Parents Not Claiming the Childcare Element of Working Tax / Universal Credit – Geographical Distribution

	Abergavenny	Monmouth	Caldicot	Chepstow	Usk & Raglan
Number of respondents not claiming	13	9	11	15	10
Intend to claim in future	1	1			2
Don't intend claiming in future	8	2	8	8	7
Unsure, if they will claim in future	4	6	3	4	1

#### Childcare Requirements of Parents who intend to Claim in Future and Number of Children – Geographical Distribution

	Number of Children						
	Abergavenny	Monmouth	Caldicot	Chepstow	Usk & Raglan	TOTAL	
Childminder							
Nursery	2					2	
Cylch Meithrin/ Playgroup							
Creche							
After School Club		2			2	4	
Breakfast Club							
Playscheme							
Open Access							
Nanny							

## Reasons Provided by Parents for Not intending to Claim the Childcare Element of Working Tax Credit / Universal Credit

Reasoning	Number of Respondents						
_	Abergavenny	Monmouth	Caldicot	Chepstow	Usk & Raglan	TOTAL	
I do not know about the childcare element of the working tax credit/universal credit	2			5	1	8	
I know that I am not eligible	4	2	7	5		18	
I am unsure whether I am eligible	2	1	1	3		7	
I choose not to claim it					1	1	
I find the process too complicated	1					1	
I haven't the time to claim it							
I cannot get the information or advice I need to complete my claim (please contact your local Family Information Services for assistance)	1					1	

#### Annex 12 Working Tax Credit/Universal Credit and Employer Supported Childcare/Tax Free Childcare

My circumstances change too often to	1	1	1		3
enable me to claim easily					
I do not pay for the childcare that I use		1			1
Other(please explain)				Self	
				employed	

# Number of Parents Claiming Tax Free Childcare or Receiving Assistance through an Employer Supported Scheme – Geographical Distribution

Area	Number of Respondents	Childcare Type Used	Number of Children Attending
	Claiming		
Abergavenny	3	Childminder	4
		Nursery	
		Cylch Meithrin/ Playgroup	
		Creche	
		After School Club	
		Breakfast Club	
		Playscheme	
		Open Access	
		Not specified	2
Monmouth	1	Childminder	
		Nursery	
		Cylch Meithrin/ Playgroup	
		Creche	
		After School Club	
		Breakfast Club	
		Playscheme	
		Open Access	
		Not specified	1

Annex 12 Working Tax Credit/Universal Credit and Employer Supported Childcare/Tax Free Childcare

Caldicot	4	Childminder	1
		Nursery	
		Cylch Meithrin/ Playgroup	
		Creche	
		After School Club	1
		Breakfast Club	
		Playscheme	
		Open Access	
		Not specified	2
Chepstow	6	Childminder	1
		Nursery	1
		Cylch Meithrin/ Playgroup	
		Creche	
		After School Club	
		Breakfast Club	
		Playscheme	
		Open Access	
		Not specified	4
Usk & Raglan	5	Childminder	
		Nursery	2
		Cylch Meithrin/ Playgroup	
		Creche	
		After School Club	4
		Breakfast Club	
		Playscheme	
		Open Access	
		Not specified	1

# Number of Parents Not Claiming Tax Free Childcare or Assistance through an Employer Supported Scheme – Geographical Distribution

	Abergavenny	Monmouth	Caldicot	Chepstow	Usk & Raglan	TOTAL
Number of	10	8		8	10	36
Respondents						
not claiming						
Intend to claim	6					6
in future						
Don't intend				6	7	13
claiming in						
future						
Unsure, if they	4			2	2	8
will claim in						
future						

# Childcare Requirements of Parents who intend to Claim Employer Supported Scheme /TFC in Future and Number of Children – Geographical Distribution

	Number of Children						
	Abergavenny	Monmouth	Caldicot	Chepstow	Usk & Raglan	TOTAL	
Childminder					1	1	
Nursery	1		1		3	5	
Cylch Meithrin/							
Playgroup							
Creche							
After School Club		2	1		4	7	
Breakfast Club							
Playscheme							
Open Access							
Nanny							

# Reasons Provided by Parents for Not intending to Claim the Childcare Element of Employer Supported Scheme / Working Tax Credit / Universal Credit

Reasoning	Number of Respondents						
_	Abergavenny	Monmouth	Caldicot	Chepstow	Usk & Raglan	TOTAL	
I do not know about tax free childcare /		2	1	2	2	7	
Employer supported scheme							
I know that I am not eligible		1	2	1	3	7	
I am unsure whether I am eligible		1		3		4	
I choose not to claim it		1			1	2	
I find the process too complicated							
I haven't the time to claim it							
I cannot get the information or advice I need							
to complete my claim							
My circumstances change too often to enable							
me to claim easily							
I do not pay for the childcare that I use				_	1	1	
Setting not registered/ approved				_			
Other(please explain)						·	

#### Other Funding Received by Parents to Cover the Cost of Childcare

Funding		Number of Respondents					
	Abergavenny	Abergavenny Monmouth Caldicot Chepstow Usk & Raglan TOTAL					
Assisted Places Scheme							
Grant from FE/HE or other training agent							
No financial help received	3	7	3	12	10	35	
Other (please explain) / Parents				1		1	

This page is intentionally left blank

# <sup>5</sup>age 217

#### **Qualification Levels, per Childcare Type**

#### Childminders (including assistants employed)

Highest Level of Relevant Qualifications – Care Council for Wales	Post Title	Number	Next Level of qualifications working towards – Care Council for Wales	Number
None / Not Specified	Childcare Practitioner	15	Level 2	1
			Level 3	4
Level 2	Childcare Practitioner	1		
Level 3	Childcare Practitioner	22	Level 5	6
	Leader/Manager	3	Level 5	2
Level 4	Childcare Practitioner	3	Level 5	2
Level 5	Childcare Practitioner	5		
Level 6	Childcare Practitioner	4		
Level 7	Childcare Practitioner	2		

## Full Day Care

Highest Level of Relevant Qualifications – Care Council for Wales	Post Title	Number	Next Level of qualifications working towards – Care Council for Wales	Number
None / Not Specified	Childcare Practitioner	12	Level 3	4
	Leader/Manager	1		
Level 2	Childcare Practitioner	11	Level 3	3
Level 3	Childcare Practitioner	60	Level 5	5
			Level 6	1
	Leader/Manager	19	Level 5	9
Level 4	Leader/Manager	2		-
Level 5	Childcare Practitioner	7		
	Leader/Manager	6	Level 6	1
Level 6	Childcare Practitioner	5		
	Leader/Manager	1	-	-
Level 8	Leader/Manager	1	-	-

## Sessional Day Care

Highest Level of Relevant Qualifications – Care Council for Wales	Post Title	Number	Next Level of qualifications working towards – Care Council for Wales	Number
None / Not Specified	Childcare Practitioner	11	Level 3	5
	Leader/Manager	1		
Level 2	Childcare Practitioner	4	Level 3	2
Level 3	Administrative	1	-	-
	Childcare Practitioner	33	Level 3	2
			Level 4	3
			Level 5	3
	Leader/Manager	18	Level 5	4
Level 4	Leader/Manager	1	-	-
Level 5	Childcare Practitioner	4	-	-
	Leader/Manager	7	-	-
Level 6	Childcare Practitioner	4	Level 7	2
	Leader/Manager	2	-	-
Level 7	Childcare Practitioner	1	-	-

#### <u>Crèches</u>

Highest Level of	Post Title	Number	Next Level of qualifications	Number
Relevant Qualifications –			working towards – Care Council	
Care Council for Wales			for Wales	
Level 3	Leader/Manager	2		
Level 5	Leader/Manager	2		

## Out of School Care

Highest Level of Relevant Qualifications – Care Council for Wales	Post Title	Number	Next Level of qualifications working towards – Care Council for Wales	Number
None / Not Specified	Childcare Practitioner	11	Level 3	2
Level 2	Childcare Practitioner	14	Level 3	3
	Leader/Manager	1	-	-
Level 3	Childcare Practitioner	18	Level 3	2
			Level 5	2
			Level 6	1
	Leader/Manager	11	Level 3	1
			Level 5	2
Level 4	Leader/Manager	1	Level 5	1
Level 5	Childcare Practitioner	2	-	-
	Leader/Manager	1	-	-
Level 6	Childcare Practitioner	2	-	-
	Leader/Manager	2	Level 5	1
Level 7	Childcare Practitioner	1	-	-

#### **Overview of Additional Training Completed, per Number of Childcare Types**

Training Completed			Childcare Type	<b>)</b>	
	Childminder	Full Day Care	Sessional	Crèches	Out of School
		-	Day Care		Care
2 Year Development Checks	1	-	-	-	-
Additional Learning Needs	2	2	-	-	-
Early Years Foundation Stage	-	-	-	-	1
Autism	2	-	-	-	1
Sign Language	4	1	1	ı	-
Anti-Bullying	2	-	-	1	-
Level 2 Playwork QCF	-	-	-	1	3
Childcare in a Home Based Settings – Cache Level 3	1	-	-	1	-
COSHH Awareness	-	1	-	1	1
Food Allergies	-	8	-	1	-
Diabetes Awareness	1	-	-	ı	-
Education Achievement Service (EAS) FP modules	1	16	23	1	-
Epilepsy Awareness	-	5	-	1	1
First Aid At Work	-	8	-	ı	1
Games Galore	-	-	-	1	3
Girl Guiding Adult Leadership	1	-	-	-	-
Health and Safety	-	1	-	-	-
Epipen Training	-	-	-	ı	2
Asthma	1	-	-	1	1
Fire Marshall Training	-	-	-	1	1
Manual Handling	-	-	3	ı	7
Story Sacks	-	1	-	-	-
Welsh	-	5	4	-	-
Language and Play	1	-	-	-	-
Child Behaviour	-	-	-	-	2
Prevention of Radical Extremism	2		-	-	-

# Annex 13 Workforce Development and Training

Outside Play and Learning	1	1	-	-	2
Physical Literacy	1	1	-	-	-
Planning and Observation	1	-	-	1	-
Child Development	1	-	-	ı	-
Rights and Participation	-	-	-	-	1
Team Teach	-	-	-	1	8
Tennis	-	1	-	1	-
E Safety	-	1	-		-
Primary Studies	-	1	-	-	-

#### Overview of Training due to Expire, per Number of Childcare Types

Childcare Type	Certificates Due to Expire in Next 12 Months			Certificates Due to Expire in Next 2 Years		
	Paediatric First	Child Protection	Food Hygiene	Paediatric First	Child	Food Hygiene
	Aid Certificate	Training	Training	Aid Certificate	Protection	Training
		_	_		Training	
Childminder	23	18	22	13	21	9
Full Day Care	35	21	37	18	29	13
Sessional Day	26	20	21	24	32	27
Care						
Crèches	2	0	2	1	4	1
Out of School	15	16	20	8	14	15
Care						
TOTAL	100	75	102	64	100	65

This page is intentionally left blank

#### **Childcare Sufficiency Assessment – Action Plan**

The Action Plan must detail the actions, priorities and milestones to maintain strengths and address shortcomings identified in the Childcare Sufficiency Assessment.

The tables below identify those areas which must inform the assessment as per the statutory guidance.

#### **Assessment of demand**

Strengths	Weaknesses	Actions	Milestones
72% of respondents claimed	77% of respondents felt that	Continue to promote the	FIS complete monthly reports
that there was enough	childcare was too expensive	Family Information Service	with details of any advertising
childcare available in the	and take up of the childcare	and advertise the availability	carried out.
language of their choice and	element of Working Tax	of financial support to assist	FIS will also send update
most were happy with the	Credit was minimal.	with the cost of childcare.	forms to childcare providers
quality and location of their			and the childcare supply will
childcare, particularly in	There was a small unmet	Increase the opening hours of	be updated accordingly and
relation to term time	demand for childcare during	existing childcare providers to	compared with the previous
childcare.	atypical working hours.	include atypical hours.	year.

#### **Assessment of supply**

Strengths	Weaknesses	Actions	Milestones
There is sufficient supply of	39% of out of school	Register 3 out of school clubs	These will be included as
childminders, full day care	childcare settings are not	with CSSIW.	targets for the Out of School
and sessional care settings	registered with CSSIW.		Childcare Grant and the
throughout Monmouthshire.		Develop an additional 3	Service Improvement Plan
	There is a shortage of holiday	holiday childcare settings.	and monitored quarterly.
Most settings offer a range of	childcare in some areas.		
services and session lengths		Develop 2 registered crèches	
and are usually flexible to	There is a lack of crèche	with new or existing	
meet the needs of families.	facilities.	providers.	

## Issues Facing Specific Categories of Parents in Relation to Availability of Childcare Provision

Category	Strengths	Weaknesses	Actions	Monitoring
Working parents	Range of services and session lengths available with most childcare providers during the normal working day (i.e. 9am – 5pm).	Affordability and take up of the childcare element of Working Tax Credits is an issue.  Lack of childcare during atypical working hours.	Promote the availability of financial support for childcare.  Provide incentives to encourage existing providers to extend their opening times.	FIS will send update forms to childcare providers and the childcare supply will be updated accordingly and compared with the previous year.
Parents seeking work or training opportunities	PACE are able to fund childcare for parents seeking work or training.	No crèche facilities available in most areas of Monmouthshire.	Develop 2 registered crèches or encourage existing providers to offer crèche facilities.	This will be included as a target in our Service Improvement Plan (SIP) and monitored quarterly.
Unemployed households	Unemployed households only tend to use free childcare such as Flying Start childcare and Early Years Education; provision of this is generally very good in Monmouthshire.	There is no Welsh medium Flying Start provision in the south of the county.	Develop a Welsh medium childcare setting in the south of the county that can provide Flying Start childcare.	Welsh Education Strategic Plan (WESP) contains details of Welsh medium childcare and this target will be included and reviewed termly.
Low income families		There are no assisted places in Monmouthshire so	Promote the existence of Working Tax	FIS Officer produces monthly reports including

		affordability is an issue for these families.	Credits and other financial support available to assist with the cost of childcare through the FIS and social media.	details of any advertising that has taken place.
Lone parent families		There were no specific issues or concerns in relation to this group.	No specific action required.	
Families from ethnic minority backgrounds	There are very few families from ethnic backgrounds in Monmouthshire and no demand for specific childcare.	There were no specific issues or concerns in relation to this group.	No specific action required.	
Families with children who have special educational needs or a disability	Provision for children with special educational needs or a disability is very good in Monmouthshire and financial support is available to employ additional staff to integrate these children within the setting	There is a cost to childcare providers as support is limited to two hours per session.	Continue to provide support for children with special educational needs or a disability to ensure they are able to access childcare provision.	Number of children supported is reported through the Out of School Childcare Grant and the Service Improvement Plan (SIP).

#### Other Issues to be Reflected in the Action Plan

Category	Strengths	Weaknesses	Actions	Monitoring
Sustainability of childcare sector	Development grants and sustainability grants can be accessed by childcare providers.  Over recent years, very few settings have deregistered due to sustainability issues.	Sustainability is becoming more of an issue for childcare settings with increases in the minimum wage, rent costs, utilities and business rates.  There tends to be a high turnover of childminders.	Continue to provide business support and grants to childcare providers.  Recruit 5 new childminders each year to at least maintain current level of provision.	Number of grants provided is reported through the Out of School Childcare Grant and the Service Improvement Plan (SIP). CSSIW data will be used to monitor the number of childminders.
Cross Border arrangements	Cross border arrangements are in place with all neighbouring Local Authorities and parents are free to choose where they access their provision.		No specific action required.	
Workforce Development and Training	The childcare workforce in Monmouthshire is very well qualified and there are only a small number of workers with no qualification that are not currently undertaking training.	Mandatory training is facilitated by the Local Authority but it is not always funded.  The rurality of some settings can cause a problem for accessing training.	Put together a yearly training booklet to enable childcare settings to forward plan and ensure their staff are suitable trained.	Attendance registers will be kept for all training courses facilitated by the Local Authority. Monitoring will be carried out to ensure settings

•	٦	C
9	3	)
•	2	•
(	1	)
1	\	
Į	`	_
(	$\mathcal{L}$	_

				meet the minimum standards in relation to staff qualifications.
Partnership Working	Partnership working in general is strong in Monmouthshire. We have good relationships with the umbrella organisations and many have representatives on our EYDCP.	Some partners such as Job Centre Plus didn't respond to the consultation so their views are not included within the CSA.	Maintain existing relationships with partners and look to develop working relationships with other partners, where required.	Membership and attendance of EYDCP meetings will be monitored.

This page is intentionally left blank